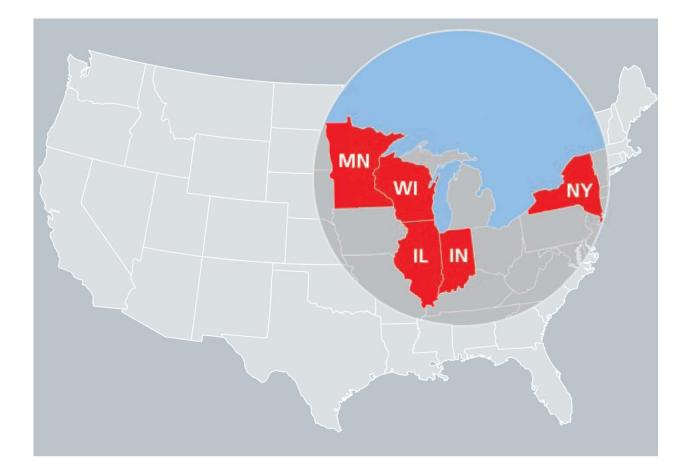


### PREPARED BY

Energy Center of Wisconsin

# Great Lakes Region Food Industry Biogas Casebook

March 2011



## Great Lakes Region Food Industry Biogas Casebook

March 2011

Author

Joe Kramer, Senior Project Manager, Energy Center of Wisconsin



455 Science Drive, Suite 200

Madison, WI 53711

608.238.4601

www.ecw.org

#### NOTICE

Copyright © 2011 Energy Center of Wisconsin. All rights reserved

This document was prepared as an account of work completed by the Energy Center of Wisconsin. Neither the Energy Center, participants in the Energy Center, the organization(s) listed herein, nor any person on behalf of any of the organizations mentioned herein:

(a) makes any warranty, expressed or implied, with respect to the use of any information, apparatus, method, or process disclosed in this document or that such use may not infringe privately owned rights; or

(b) assumes any liability with respect to the use of, or damages resulting from the use of, any information, apparatus, method, or process disclosed in this document.

Material in this publication does not imply a recommendation or endorsement of any product or service described herein by the project funders or the Energy Center of Wisconsin. Neither the Energy Center of Wisconsin, nor any funder or contributor to this project is responsible for inaccurate or incomplete data in this publication.

Project Manager: Joe Kramer

Energy Center of Wisconsin staff who contributed to this project include:

Melanie Lord, Project Manager Cheri Williams, Art Director

#### ACKNOWLEDGEMENTS

This project was made possible with funding from the following organizations:

- Agricultural Utilization Research Institute
- Center for Innovative Food Technology
- Focus on Energy
- General Mills
- New York State Energy Research and Development Authority
- U.S. DOE Midwest Clean Energy Application Center (managed by the Energy Resources Center of the University of Illinois at Chicago)
- Wisconsin Milk Marketing Board.

The following organizations also provided in-kind assistance contributing toward this effort:

- Agricultural Utilization Research Institute
- Center for Innovative Food Technology
- General Mills
- Midwest Food Processors Association
- New York State Energy Research and Development Authority
- US Department of Energy Midwest Clean Energy Application Center
- Wisconsin Cheesemakers Association.

The author would like to thank the numerous food and wastewater treatment industry professionals who shared their knowledge, insights and advice to make this casebook possible. Special thanks go to:

- Nick George, Midwest Food Processors Association
- Dennis Totzke, Applied Technologies, Inc.
- John Umhoeffer, Wisconsin Cheesemakers Association

### TABLE OF CONTENTS

| Common Abbreviations and Termsii  |
|---|
| Introduction and Methodology1   |
| Anaerobic Digester Types  |
| Summary Information on Facilities   |
| American Crystal Sugar Company East Grand Forks Facility, East Grand Forks, Minnesota10 |
| Anheuser Busch Baldwinsville Brewery, Baldwinsville, New York                           |
| City of Beaver Dam MTP and Kraft Foods, Beaver Dam, Wisconsin                           |
| City Brewing Company LLC and Gundersen Lutheran, La Crosse, Wisconsin                   |
| General Mills New Albany Facility, New Albany, Indiana                                  |
| JBS Green Bay, Green Bay, Wisconsin25   |
| Kraft Foods Lowville Facility, Lowville, New York                                       |
| McCleary, Inc., Axium Foods South Beloit Facility, South Beloit, Illinois               |
| City of Monmouth North Pretreatment Plant, Monmouth, Illinois                           |
| Saputo Cheese USA, Inc Waupun Facility, Waupun, Wisconsin                               |
| Seneca Foods Montgomery Facility, Montgomery, Minnesota40                               |
| SunOpta Ingredients Cambridge Facility, Cambridge, Minnesota                            |

|                            | 1.                                   |  |
|----------------------------|--------------------------------------|--|
| ACP                        | anaerobic contact process            |  |
| AD                         | anaerobic digestion                  |  |
| СНР                        | combined heat and power              |  |
| CO <sub>2</sub>            | carbon dioxide                       |  |
| HDPE                       | high density polyethylene            |  |
| H <sub>2</sub> S           | hydrogen sulfide                     |  |
| HRT                        | hydraulic retention time             |  |
| MTP                        | municipal treatment plant            |  |
| SRT                        | solids retention time                |  |
| UASB                       | upflow anaerobic sludge blanket      |  |
| WWTP                       | wastewater treatment plant           |  |
| Units                      |                                      |  |
| Btu                        | British thermal units                |  |
| cfd (ft <sup>3</sup> /day) | cubic feet per day                   |  |
| gpd                        | gallons per day                      |  |
| kW                         | kilowatt                             |  |
| kWh                        | kilowatt hours                       |  |
| therms                     | a unit of heat equal to 100,000 Btus |  |
|                            |                                      |  |

### COMMON ABBREVIATIONS AND TERMS

| Term                               | Definition  |
|------------------------------------|---|
| Acidogenic                         | acid producing  |
| Anaerobic Contact Process<br>(ACP) | type of complete-mix anaerobic digester including recycling<br>of biota back into the digester tank   |
| AgSTAR                             | a voluntary program jointly sponsored by the USEPA, US<br>Department of Agriculture and the US Department of Energy,<br>that encourages the use of biogas technologies at confined<br>animal feeding operations that manage manures as liquids or<br>slurries <a href="http://www.epa.gov/agstar/index.htm">http://www.epa.gov/agstar/index.htm</a> |

| Term  | Definition   |  |
|---|--|--|
| Anaerobic Digestion (AD)                      | the biological, physical and or chemical breakdown of animal<br>manure in the absence of oxygen  |  |
| Biogas  | the gas produced as a by-product of the anaerobic<br>decomposition of livestock manure consisting of about 60-80<br>percent methane, 30-40 percent carbon dioxide, and trace<br>amounts of other gases   |  |
| Combined Heat and Power<br>(CHP)              | a system for producing electricity while capturing and using<br>process heat (also referred to as cogeneration)  |  |
| Complete-Mix Digester (AKA<br>Continuous-Mix) | a controlled temperature, constant volume, mechanically<br>mixed vessel designed to maximize biological treatment,<br>methane production, and odor control as part of a manure<br>management facility with methane recovery  |  |
| Covered Lagoon Digester                       | an anaerobic lagoon fixed with an impermeable, gas- and<br>airtight cover designed to promote decomposition of manure<br>and produce methane   |  |
| Digestate                                     | the liquid discharge of a anaerobic treatment system   |  |
| Digested Solids                               | the solids portion of digested materials   |  |
| Digester                                      | a vessel or system used for the biological, physical or<br>chemical breakdown of animal manure   |  |
| Hydraulic Retention Time (HRT)                | average length of time any particle (liquid or solid) of manure<br>remains in a manure treatment or storage structure. The HRT<br>is an important design parameter for treatment lagoons,<br>covered lagoon digesters, complete-mix digesters, and plug-<br>flow digesters |  |
| Influent                                      | the materials entering the manure treatment system   |  |
| Mesophilic                                    | of, relating to, or being at a moderate temperature  |  |
| Methanogenic                                  | methane producing  |  |
| Microturbine                                  | small-scale energy generation system that involves the direct<br>combustion of gas and electricity generation in a single unit   |  |
| Net Metering                                  | an agreement with a utility that states the utility will purchase<br>the net energy generated by a distributed generation system   |  |

| Term                        | Definition   |
|-----------------------------|--|
| Psychrophilic               | of, relating to, or being at a relatively low temperature  |
| Scrubber (Biogas)           | biogas cleaning device or process to remove hydrogen sulfide<br>and other impurities   |
| Sell-All Contract           | a power sales agreement in which all of the electricity<br>produced is sold to the utility or other entity   |
| Solids Retention Time (SRT) | average length of time any solid particle of manure remains in<br>a manure treatment or storage structure. This is calculated by<br>the quantity of solids maintained in the digester divided by the<br>quantity of solids wasted each day (in digesters without RAS,<br>HRT = SRT; in retained biomass reactors, the SRT exceeds<br>the HRT). |
| Thermophilic                | of, relating to, or being at a relatively high temperature   |

#### INTRODUCTION AND METHODOLOGY

Food and beverage producers have been using anaerobic treatment of their production wastewaters for decades. These systems have become increasingly popular in recent years for both economic and environmental reasons. As energy costs have risen, the reduced energy intensity of anaerobic digester treatments over aerobic treatment options has presented a clear cost advantage for facilities producing high strength wastes. Anaerobic treatments also result in much smaller amounts of biosolids than alternative aerobic treatments, meaning the costs associated with disposing of these are lower. In addition, rising concerns over anthropogenic global climate change have made an increasing number of companies look at options for reducing the carbon footprint of their operations. Anaerobic digestion can create opportunities for producers to reduce both energy intensity and carbon emissions by providing biogas, a renewable fuel they can use to help reduce fossil fuel purchases.

This casebook focuses on a subset of facilities in the Great Lakes Region of the United States. States with systems profiled in the casebook are shown in Figure 1.

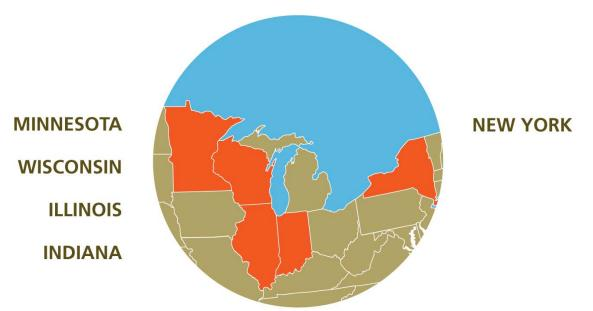


Figure 1 - States with profiled facilities.

We reviewed 12 facilities to provide a snapshot of how their systems were functioning and to give some background on how anaerobic digestion is working for them. Companies profiled in this casebook have taken the extraordinary step of agreeing to share their experiences so others can build on them, improving their likelihood of success.

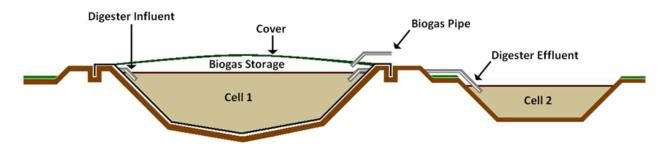
Information was gathered through telephone interviews with plant managers and other company representatives. Participants were given final review of all write-ups prior to publication.

Our criteria for selecting the facilities profiled in this casebook were based on the geographic focuses of project funders, the degree to which facilities are using, or have the potential to use biogas, and the willingness of companies to be included in the study.

#### ANAEROBIC DIGESTER TYPES

The companies profiled use several different types of digesters. The following section provides some brief descriptions of these systems. A more in-depth description of these systems and their applications can be found in Dennis Totzke's 2010 report on digester systems.<sup>1</sup>

**Covered lagoon** systems, shown in Figure 2, are among the least complex. They consist of a lagoon that is often lined with an impermeable or semi-impermeable layer, such as high density polyethylene (HDPE) or clay. These are covered with a flexible air-tight material that can temporarily store biogas and channel it to gas collection systems. Covered lagoons sometimes include an additional open cell for storage of the treated effluent.



#### Figure 2 - Covered lagoon schematic. Graphic courtesy of US EPA AgSTAR Program.

Digestion efficiency in covered lagoons can often be improved by adding mixing, and, especially in cooler climates, providing some heat to maintain or approach temperatures in the mesophilic range (i.e., roughly 90-105 degrees F). Covered lagoon digesters are also used in processing of animal manures.

**Complete mix** (sometimes called continuous mix) systems include a heated, air-tight container with some form of mechanical or water jet mixing. The mixing action gives more opportunities for bacteria to have contact with the food, improving digestion. Figure 3 shows a simplified schematic for a complete mix digester.

<sup>&</sup>lt;sup>1</sup> A copy of the 2010 report can be requested on the following site: <u>http://www.ati-ae.com/contact.html</u>.

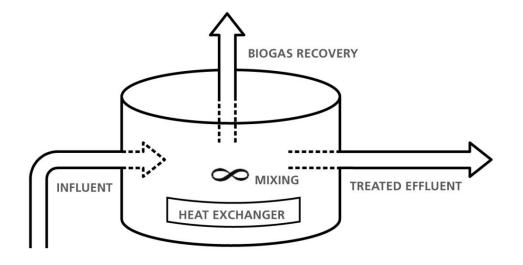


Figure 3 – Simplified complete mix digester schematic

The **anaerobic contact process** (ACP) digester is similar to a complete mix system but includes a separate tank for separating solids which are then reintroduced to the digester. This return of active biota to the digester allows the population of bacteria to focus more of their energy on digestion and less on reproduction. Figure 4 shows a simplified schematic of an anaerobic contact process system.

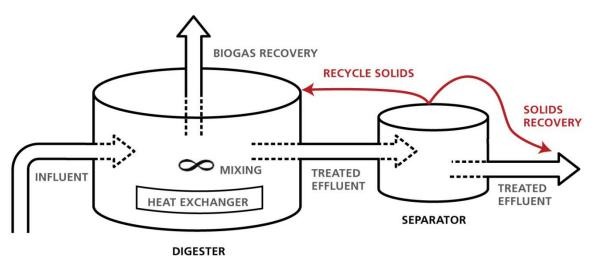


Figure 4 - Simplified anaerobic contact process schematic

ACP systems are notably effective at degrading wastewater with high total suspended solids (TSS) and fats, oils and grease (FOG) without excessive buildup of solids in the reactor.

The **upflow anaerobic sludge blanket** (UASB) digester is more complex. As the name implies, the direction of wastewater flow goes from entry at the bottom of the tank to exit at the top. The proper functioning of the digester depends on the production of a "blanket" of granular sludge particles through which the wastewater must flow. Figure 5 shows a schematic of a UASB system.

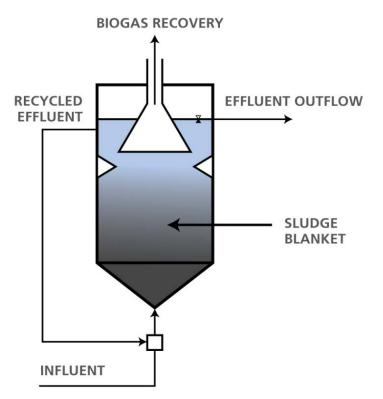


Figure 5 - Upflow anaerobic sludge blanket digester. Graphic courtesy of Doug Hamilton Oklahoma State University

Passing through the sludge blanket provides the wastewater with extensive contact opportunities with the bacteria for digestion. Therefore, these systems can allow higher rate treatment, processing wastewater more quickly than some other types and enabling the system to work with a smaller vessel. UASB systems, however, do not tolerate high total suspended solids (TSS) levels which can interfere with biota and wastewater interaction.

We do not include a description and schematic of the mobilized film technology digester because we were unable to get information and permission from the design company.

#### SUMMARY INFORMATION ON FACILITIES

Systems used in the facilities profiled in this casebook, and the number of facilities using each include:

- UASB (4)
- Anaerobic contact process (3)
- Complete mix (2)
- Mobilized film technology (1)
- Covered lagoon (1)
- Mixed heated covered lagoon (1)

Although facility managers interviewed tended not to dwell on the amount of time and effort they needed to optimize their systems for their wastewater, new systems sometimes required a significant amount of trial and error, and acclimation of the biota to their particular waste stream, to reach smooth and optimal operation. However, company representatives interviewed were uniformly positive about their use of anaerobic digestion as part of their waste treatment regimes.

Several different types of food industries use anaerobic digestion to treat their wastewaters. The facilities profiled in this casebook are listed in Table 1.

| Company  |                                  | City                | State |
|--|----------------------------------|---------------------|-------|
| American Crystal Sugar Company                 | Sugar production                 | East Grand<br>Forks | MN    |
| Anheuser Busch                                 | Brewery                          | Baldwinsville       | NY    |
| Beaver Dam Wisconsin (City of), Kraft<br>Foods | Cheese production                | Beaver Dam          | WI    |
| City Brewing Company, Gunderson Lutheran       | Brewery and beverages production | La Crosse           | WI    |
| General Mills                                  | Refrigerated dough products      | New Albany          | IN    |
| JBS, Green Bay Inc.                            | Beef production                  | Green Bay           | WI    |
| Kraft Foods, Inc.                              | Cream cheese products            | Lowville            | NY    |
| McCleary, Inc. (parent co.), Axium Foods       | Snack foods                      | South Beloit        | IL    |
| Monmouth (City of), Farmland Foods             | Pork production                  | Monmouth            | IL    |
| Saputo Cheese USA, Inc.                        | Cheese and whey production       | Waupun              | WI    |
| Seneca Foods Corporation                       | Peas and corn processing         | Montgomery          | MN    |
| SunOpta Ingredients, Inc.                      | Oat fiber processing             | Cambridge           | MN    |

Table 1 - Participating companies and food production types

The types of facilities profiled include:

- Cheese production (3)
- Beer and other beverage production (2)

- Meat processing (2)
- Corn based snacks production (1)
- Frozen dough products production (1)
- Grain processing (1)
- Sugar refining (1)
- Vegetable processing (1)

Table 2 shows the types of systems installed at these facilities and the years they were installed.

| Company  | Digester Type                           | Year Installed                   |
|--|---|----------------------------------|
| American Crystal Sugar Company                 | Anaerobic contact process               | 1979                             |
| Anheuser Busch                                 | Upflow anaerobic sludge blanket<br>(x4) | 1991                             |
| Beaver Dam Wisconsin (City of), Kraft<br>Foods | Upflow anaerobic sludge blanket         | 2011                             |
| City Brewing Company, Gundersen Lutheran       | Upflow anaerobic sludge blanket         | 1982                             |
| General Mills                                  | Complete mix                            | 1997                             |
| JBS, Green Bay Inc.                            | Anaerobic contact process               | 1987                             |
| Kraft Foods, Inc.                              | Mobilized film technology               | 2007                             |
| McCleary, Inc. (parent co.), Axium Foods       | Anaerobic contact process               | 1991                             |
| Monmouth (City of), Farmland Foods             | Covered lagoon                          | Lagoon late 1970s,<br>Cover 2000 |
| Saputo Cheese USA, Inc.                        | Mixed heated covered lagoon             | 1991, upgraded<br>2009           |
| Seneca Foods Corporation                       | Complete mix                            | 2007                             |
| SunOpta Ingredients, Inc.                      | Upflow anaerobic sludge blanket         | 1990                             |

Table 2 – Food industry facilities with digester types and install years

For this group, some of these systems were installed as long ago as the late 1970s, and some are only expected to become operational in 2011.

The digester types in the casebook are listed in Table 3 matched with the food industry types that are using them.

| Digester Type               | Food Industry Types                              |
|-----------------------------|--|
| ACP                         | Beef processing, sugar refinery, snack foods     |
| Complete mix                | Refrigerated dough products, peas and corn       |
| Covered lagoon              | Pork processing                                  |
| Mixed heated covered lagoon | Cheese products and acid whey                    |
| Mobilized film technology   | Cheese production                                |
| UASB                        | Brewery, oat fiber processing, cheese production |

#### Table 3 – Digester types by food industries using them

Waste streams across these industries are quite diverse, and biogas production potential varies as well. Therefore, companies have looked at a number of different options for using the biogas. Table 4 summarizes biogas production at these facilities and how it is used.

| Company   | Biogas volume composition  | Utilization  |
|---|--|--|
| -   | Volume not available, 65-80% methane,<br>185,220 mmBtu of biogas produced over<br>process season, variable based on season,<br>frozen beets lose more sugar, start using<br>frozen beets toward middle to extend<br>production cycle | use 53,100 mmBtu direct-fired drum dryers<br>for pulp replacing NG, and flared, no gas<br>trmt needed, newer steam dryer for pulp<br>uses process steam                        |
| Anheuser Busch                                    | Volume unavailable, 75-80% methane, compressed and dried prior to use  | used in brewing process in boilers for hot water   |
| City of Beaver<br>Dam Wisconsin                   | (predicted) 250 scfm, 73% methane,<br>22% CO <sub>2</sub> , 5% water/other   | CHP, 2 engine generator sets   |
| City Brewing<br>Company,<br>Gundersen<br>Lutheran | 100-700 CFM average 170 CFM,<br>(~89mmcf/yr), 60-65% methane.<br>volume and $H_2S$ both highly variable<br>daily-seasonally, scrubbed at Gunderson<br>facility   | CHP, some biogas is flared and some is<br>piped to a Gunderson-owned engine gen-set<br>on brewery property, electricity is sold and<br>recovered heat is used for the digester |
| General Mills                                     | 6-10 CFM, ~82% methane,<br>18% CO <sub>2</sub> , very little H <sub>2</sub> S  | flared and have heat exchanger on side of flare, heat ~20 gal per minute of water  |

| Company                          | Biogas volume composition  | Utilization   |
|----------------------------------|--|---|
| JBS, Green Bay<br>Inc.           | 315 CFM, 70-76% methane,<br>avg 3176.3mcf per week, avg. 697Btu,<br>usually no $H_2S$ , 24-30% CO <sub>2</sub>                 | have project piping it to dedicated boiler for<br>hot water for process heat, use only biogas,<br>it is lead boiler out of 5, on weekends do<br>some flaring because less demand for steam              |
| Kraft Foods, Inc.                | Volume unavailable, content unavailable,<br>offsets about 22% of their total annual<br>energy demand                           | used in boiler (they have a backup boiler for plant stream that uses NG)  |
| McCleary, Inc.<br>Axium Foods    | 13-16 CFM, methane content highly<br>variable,<br>after changes this summer hope to double<br>or triple biogas production      | have been flaring for some years, not<br>enough volume or consistency to use<br>otherwise, but expect design changes this<br>summer to make use of biogas for heating<br>the digester in winter, or CHP |
| City of<br>Monmouth,<br>Illinois | ~238 SCFM/ fairly steady, 70% methane<br>142mscf per year  | flared, exploring energy use options, U.S.<br>DOE Midwest RAC study shows enough<br>production for 1MW engine gen/set, now<br>discussing with vendors to start CHP by<br>2011                           |
| Saputo Cheese<br>USA, Inc.       | 76 CFM, ~60% methane,<br>volume 100-120,000 CFD, scrubbing<br>with iron sponge scrubber and moisture<br>removal                | flared and in boiler/heat exchanger for<br>digester heat  |
| Seneca Foods<br>Corporation      | 198 CFM, 55-60% methane,<br>35-40% CO <sub>2</sub> , 200-250ppm sulfur, remove<br>moisture before use, 1500-1800<br>therms/day | use all biogas in boiler and burner, for space<br>heat and process heat, blended with NG  |
| SunOpta<br>Ingredients, Inc.     | 100-300 SCFM, 53-58% methane,<br>~35-40% CO <sub>2</sub> , 200-500 ppm H <sub>2</sub> S, O <sub>2</sub> 0-<br>0.5%, excludes N | Scrubbing and dehumidifying, compressing<br>and use for facility process heat, to heat<br>water, flare excess and downtime per MN<br>DPR  |

Table 4 - Biogas characteristics and use

Anaerobic digester systems allow companies to pre-treat their high strength wastewaters providing benefits under two scenarios:

- enable cost-effective on-site treatment with their other systems, or
- reduce costs and/or risk of non-compliance with their discharge permits or municipal treatment plant (MTP) agreements.

The roles anaerobic digesters serve for the profiled companies are listed in Table 5.

| Company, Facility Name                                    | Digester Role              |
|---|----------------------------|
| American Crystal Sugar Company, East Grand Forks Facility | Stage of on-site treatment |
| Anheuser Busch, Baldwinsville Facility                    | Stage of on-site treatment |
| City of Beaver Dam, Beaver Dam MTP                        | Pre-treatment ahead of MTP |
| City Brewing Company, LLC, Gundersen Lutheran             | Pre-treatment ahead of MTP |
| General Mills, New Albany Production Facility             | Pre-treatment ahead of MTP |
| JBS, Green Bay Inc.                                       | Pre-treatment ahead of MTP |
| Kraft Foods, Inc., Lowville Facility                      | Pre-treatment ahead of MTP |
| McCleary, Inc., Axium Foods                               | Stage of on-site treatment |
| City of Monmouth, North Pretreatment Plant                | Pre-treatment ahead of MTP |
| Saputo Cheese USA, Inc., Waupun Facility                  | Stage of on-site treatment |
| Seneca Foods Corporation, Montgomery Facility             | Stage of on-site treatment |
| SunOpta Ingredients, Inc., Cambridge Facility             | Pre-treatment ahead of MTP |

Table 5 - Digester roles at profiled facilities

## AMERICAN CRYSTAL SUGAR COMPANY EAST GRAND FORKS FACILITY, EAST GRAND FORKS, MINNESOTA

#### SUMMARY TABLE

| Facility Name:          | East Grand Forks Facility   | Location:       | East Grand Forks, Minnesota |
|-------------------------|---|-----------------|-----------------------------|
| Food Products:          | Sugar   | Site Employees: | 303 in season, 228 all year |
| Digester Type:          | Anaerobic contact process   | Year Installed: | 1979                        |
| Digester Role:          | Primary COD removal prior to aerobic activated sludge treatment and discharge |                 |                             |
| Digester Design:        | AB Sorigona, Sweden   |                 |                             |
| Biogas Use:             | Direct fired drum dryers for beet pulp and flared                             |                 |                             |
| Make and capacity       | Old NG fired dryers converted from coal, Stearns Roger dryers                 |                 |                             |
| PM Provider:            | Stearns Roger   |                 |                             |
| <b>Ownership Model:</b> | Company owns the digester as part of overall wastewater treatment system      |                 |                             |



Figure 6 - American Crystal Sugar Company East Grand Forks Facility. Photo courtesy of American Crystal Sugar Company.

#### FACILITY BACKGROUND

The American Crystal Sugar Company's East Grand Forks facility, shown in Figure 6, processes sugar beets into refined sugar. They process fresh beets for roughly the first half of their 250 day production cycle. They begin processing frozen beets about midway through as a means of extending their sugar production period. The characteristics of fresh versus frozen beets provide some seasonal variability to their wastewater composition. The high strength and volume wastewater during production season led them to anaerobic digestion as logical choice. They also recognized that they had ample waste heat from their current processes to heat a digester system while using minimal additional fuel.

Their sugar production operation creates 750,000 gallons of wastewater for treatment per day, consisting of the water that transports and washes the beets, and settles mud out. The facility's wastewater is

stronger when they are processing frozen beets (i.e., second half of their production season), which lose more sugar than fresh beets do during processing.

#### DIGESTER

The East Grand Forks facility had an anaerobic contact process (ACP) digester system installed in 1979. Anaerobic digestion was needed because of the high strength of their wastewater during production season. Their wastewater treatment process was installed as a multi-stage system dubbed ANAMET for anaerobic-aerobic-methane, by AB Sorigona, of Staffanstorp, Sweden. It includes both the ACP and an activated sludge aerobic system for polishing. The ACP digester takes out about 95 percent of the COD, and the activated sludge takes care of the rest. They store their effluent, prior to treatment in the ACP, in a covered lagoon which also generates some biogas. This biogas is captured and joined with the main digester biogas production. Since installation of the ANAMET system, they have added a different clarifier and a pre-acidification tank. Nearly all the heat for the digester is provided as waste heat from production processes. The HRT for this system is five to seven days. Treated effluent is stored in open ponds prior to discharge.

#### **OUTPUTS AND USES**

The digester produces an estimated 185,200 mmBtu of biogas containing between 65 and 80 percent methane. The biogas does not require treatment prior to use and is co-fired with natural gas in direct-fired drum dryers for pulp. They estimate about 53,100 mmBtu of biogas is used per year replacing an equivalent amount of natural gas. The dryers are several decades old and were originally fueled with coal.

#### HISTORY AND COMMENTS

Beyond the digester, the company has taken more steps to control odors. They put in additional clarification and recovery of anaerobic sludge which more than doubled their treatment capacity. The return of anaerobic sludge to the digester allows for faster processing of the wastewater. They installed as pretreatment a 10.5 million gallon covered pond to limit odors neighbors might detect. This pond also generates biogas which they collect and combine with biogas from the digester. They now heat the covered pond using waste heat and steam injection. They also put in a pre-acidification tank to manage acidification step of anaerobic treatment.

Wastewater engineer Sheldon Seaborn says the company feels anaerobic digestion is the most economical way to treat large volumes of high strength wastes. They like the contact process because it has higher retention times. Another benefit of this process is its resistance to scaling which could be a problem because they use lime in their flume process.

#### SOURCES

Sheldon Seaborn, American Crystal Sugar Company Scott Knowles, Minnesota Pollution Control Agency

#### ANHEUSER BUSCH BALDWINSVILLE BREWERY, BALDWINSVILLE, NEW YORK

#### SUMMARY TABLE

| Facility Name:          | Anheuser Busch Brewery                          | Location:       | Baldwinsville, NY |
|-------------------------|---|-----------------|-------------------|
| Food Products:          | Beer  | Site Employees: | ~600              |
| Digester Type:          | UASB x4   | Year Installed: | 1991              |
| Digester Role:          | Pretreatment prior to further on-site treatment |                 |                   |
| <b>Digester Design:</b> | Biothane  |                 |                   |
| Biogas Use:             | Brewery process heat                            |                 |                   |
| Prime Mover:            | Package boilers, ~100,000 pounds per hour       |                 |                   |
| Make and capacity       | Babcock and Wilcox                              |                 |                   |
| <b>Ownership Model:</b> | Company owns all                                |                 |                   |



Figure 7 - Anheuser Busch Baldwinsville Facility. Photo courtesy of Anheuser Busch.

#### FACILITY BACKGROUND

Anheuser Busch (AB) is the world's largest beer brewer. The company has facilities in 23 countries worldwide. Production at the Baldwinsville, New York facility, shown in Figure 7 above, averages more than 7 million barrels per year. They produce about 1.5 million gallons per day of high strength (BOD) and low nutrient wastewater from the brewing process and other washing operations. This wastewater has average concentrations of 1,000 mg/l of total solids, 5,500 mg/l of COD, and 600 mg/l of total

volatile solids, and fluctuates in volume with higher production during summer. In the early 1990s, they were looking for more efficient and effective options than their current aerobic treatment system for treating this waste stream. The company also has pursued a number of environmental initiatives aimed at reducing their production carbon footprint, conserving energy and water while improving the efficiency of their operations. These changes have allowed AB to reduce the electricity needed for treatment by 60 percent over the last 20 years.

#### DIGESTER

In 1991 they had four Biothane upflow anaerobic sludge blanket (UASB) digesters installed as pretreatment prior to their other onsite treatments. A conceptual schematic of how Biothane UASB systems work is shown in Figure 8 below. UASB systems force wastewater upward through a zone of suspended sludge granules composed of anaerobic microorganisms. The flow of wastewater allows the bacteria to have contact with the wastewater and convert COD/BOD into biogas. UASB digesters are designed to provide high rate treatment, and the hydraulic residence time of wastewater in the Baldwinsville digesters is about six hours.

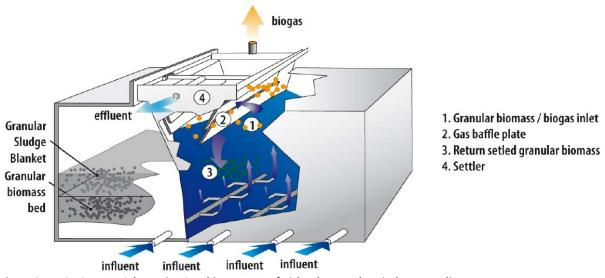


Figure 8 - UASB Concept Schematic. Graphic courtesy of Richard Mattocks, Biothane, Veolia Water, Inc.

The digesters are used or idled based on production levels. The digesters take the process and cleaning wastewater and provide a dramatic reduction in BOD. Since startup, the operators have managed the system so that it has become acclimated at lower temperature (down to 70 degrees F), allowing them to completely eliminate use of natural gas for heating, even in the coldest months, while still removing 97 percent of the influent SCOD. To compensate for a well known lack of nutrients in brewery wastewater, they add nitrogen in the form of urea to improve digestion efficiency.

AB reports no major problems with their digester system – all results from replacing the activated sludge system with digesters were positive. The UASB system was chosen because it is a very stable process. Addition of the UASB digesters resulted in decreased biosolids production and lower disposal costs for the facility. The digesters have very low space requirement and high volumetric loading rates with low

energy requirements. They sometimes shut down a digester because of production variation, and have found that when dormant the bacteria are very stable over time. They can re-start one of their digesters in 48 hours to respond to increased production. Production at the brewery has a large need for heat providing a ready use for the methane gas produced.

#### **OUTPUTS AND USES**

The effluent from the digester has greatly reduced COD levels and can be sent to their next stage of onsite treatment. The digestion process produces about 5.9 cubic feet of methane per pound of COD destroyed. The biogas contains 75-80 percent methane. It is compressed with positive displacement rotary vane compressors, and dried prior to use. It fuels Babcock and Wilcox package boilers to provide hot water for brewing. AB estimates that biogas recovered from their digestion process replaces more than 15 percent of the brewery's fuel needs for production. They also sell some of the biomass from the digester as inoculant for new digester starts.

Further down the treatment system line, the solids from their primary and secondary clarifiers are treated aerobically, stabilized and used for soil amendments, to help reclaim salt marshes, and for growing willow trees.

#### HISTORY AND COMMENTS

The brewery found other benefits from adding the digesters. From 1990-1993 electric power used for wastewater treatment went from 27million kWh to 18 million kWh annually due directly to addition of UASB. The BOD removal rate they achieved enabled them to remove one aeration basin from service, shutting down 12 submersible jet mixing pumps and reduced the aerobic oxygen demand load on the other basin. Addition of UASB also increased the wastewater treatment capacity at the facility by over 300 percent. These benefits, along with the significant reduction in their fuel purchases, are why 10 of their 12 production facilities use some form of "bio-energy recovery system" replacing 300 million Btus per day of fossil fuel energy with renewable energy. Energy recovery is part of an overall corporate strategy to reduce the carbon footprint and water use in their production.

The facilities manager Bob Cleeton noted that odor control is a priority with the AD system. They have experimented over the years with systems to control odors associated with processing their wastewater. They are currently using a wood-chip biofilter and a scrubber to clean headspace gases from the digester.

#### SOURCES

Bob Cleeton, Anheuser Busch

#### CITY OF BEAVER DAM MTP AND KRAFT FOODS, BEAVER DAM, WISCONSIN

| Facility Name:          | Beaver Dam Municipal  | Location:       | Beaver Dam, Wisconsin                                  |
|-------------------------|---|-----------------|--|
|                         | Treatment Plant   |                 |  |
| Food Products:          | Cream cheese products   | Site Employees: | Not available  |
| Digester Type:          | UASB  | Year Installed: | Under construction, expected to be operational in 2011 |
| Digester Role:          | Pre-treatment of Kraft Philadelphia Cream Cheese production facility wastewater prior to treatment at MTP |                 |  |
| Digester Design:        | Siemens/Paques design, Applied Technologies, Inc. installation  |                 |  |
| Biogas Use:             | Combined heat and power   |                 |  |
| Prime Mover:            | Two engine generator sets   |                 |  |
| Make and capacity       | Caterpillar G3508, 394kW each (total 788kW)   |                 |  |
| <b>Ownership Model:</b> | Publicly owned pretreatment facility funded partly through industry fees                                  |                 |  |

#### SUMMARY TABLE

#### FACILITY BACKGROUND

The City of Beaver Dam is located in south-central Wisconsin. A significant employer in the city is the Kraft Foods plant, which is the longest continuously operating cream cheese plant in the United States. The Phenix Cheese Company began making Philadelphia Cream Cheese in Beaver Dam in 1922, with Kraft Foods merging with the Phenix Cheese Company and purchasing the Beaver Dam Plant in 1928. A byproduct of cream cheese making, acid whey, has also been produced for that long. The acid whey was being condensed and sold for animal feed until 1984, when energy prices made that option uneconomical. Since then, the acid whey has been land spread. Other alternatives for acid whey were explored and about 10 years ago, Kraft put together a "World-Wide Whey" team to look into the feasibility of those alternatives. The most promising was anaerobic digestion, which produces a methane/carbon dioxide gas (biogas) that can be burned in a boiler or an engine. Trials were run at several New York facilities (see the other case study in this report on Kraft Foods Lowville facility) which resulted in several projects to permanently install anaerobic digesters.

A few years ago, the City of Beaver Dam began looking at upgrading their waste water treatment system and started talking with Kraft about the impact of pretreatment options that Kraft was exploring. The city was eligible for some financial assistance that would help make a digester option more cost-effective if it was a part of the city's waste treatment facility. That led to an innovative public/private partnership agreement between the city and the Kraft plant. Bolstered by Kraft's experiences with the anaerobic digester systems at their NY plants, the city decided to build a pretreatment facility for the acid whey and wastewater from the Kraft plant. Kraft Foods agreed to help pay for the pretreatment facility through higher wastewater processing fees including treatment of the new acid whey stream. The Kraft plant produces more than 100,000 gallons per day of acid whey which will be pumped to the city's waste treatment plant along with the 150,000 gallons per day of wastewater.



Figure 9 - Beaver Dam UASB Digester during construction. Photo courtesy of Dennis Totzke, Applied Technologies, Inc.

#### DIGESTER

The city decided to build an upflow anaerobic sludge blanket (UASB) digester to treat acid whey and wastewater from the Kraft plant prior to sending it to the primary public wastewater treatment plant. The anaerobic digester, a Siemens Pacques design installed by Applied Technologies Inc., shown in Figure 9, is under construction and is expected to be operational in 2011. The digester is expected to have an average HRT of 2.9 days, and operate in the mesophilic temperature range. Since the Kraft Foods plant only operates five days out of the week, a surge tank is being installed upstream of the digester to help even out the flow of the system.

#### **OUTPUTS AND USES**

Once operational, the digester is expected to produce an average of 250 standard cubic feet per minute (SCFM) of biogas. The biogas is expected to have a composition of 73 percent methane, 22 percent  $CO_2$ , and 5 percent water/other. The biogas will be used as fuel for two Caterpillar G3508 engine generator sets with an electrical output capacity of 788 kW (total). Figure 10 shows the engine generator sets being installed at the Beaver Dam facility. All electricity generated will be sold back to Alliant Energy under a sell-all contract. The city expects to get as much as \$200,000 per year in revenue from energy sales. The heat from the engines' after-coolers will be used to heat the influent wastewater. The heat recovered from the engine water jackets and exhaust will be used to heat the digester.

Another revenue stream for the city is expected to be the sludge from the digester tank. The city intends to sell sludge for inoculant for other digesters at 20-80 cents per gallon.



Figure 10 - Engine generator sets at Beaver Dam. Photo courtesy of Wayne Karlovich, Applied Technologies, Inc.

#### HISTORY AND COMMENTS

This facility was under construction at the time this report was written. The convergence of Kraft's efforts to find more sustainable ways of managing acid whey, the City of Beaver Dam's need for a wastewater treatment facility upgrade, and the availability of financial assistance for bioenergy projects through a Wisconsin Department of Natural Resources American Recovery and Reinvestment Act grant and low interest loan, helped make this project happen. The city notes that they could add other companies' waste streams into the pretreatment system in the future. The city and Kraft predict multiple benefits from the partnership they have developed.

Having the ability to accept and treat Kraft's acid whey means Kraft can move out of land-spreading on agricultural lands and the associated costs and transportation energy used. The price Kraft is paying for pretreatment is equivalent to the cost they incurred land-spreading their acid whey. The agreement with the city and available financial aid meant the project resulted in savings for everyone involved. The city predicts annual savings of \$300,000, and the project is nearly cost neutral for Beaver Dam residents.

#### SOURCES

Don Quarford – City of Beaver Dam Bob Koneck – Kraft Foods, Inc. Dennis Totzke and Wayne Karlovich – Applied Technologies, Inc.

## CITY BREWING COMPANY LLC AND GUNDERSEN LUTHERAN, LA CROSSE, WISCONSIN

| Facility Name:          | City Brewing Company LLC  | Location:       | La Crosse, Wisconsin |
|-------------------------|---|-----------------|----------------------|
| Food Products:          | Beer and other beverages  | Site Employees: | 500                  |
| Digester Type:          | Upflow anaerobic sludge blanket   | Year Installed: | 1982                 |
| Digester Role:          | Pretreatment before city WWTP   |                 |                      |
| Digester Design:        | Biothane  |                 |                      |
| Biogas Use:             | Combined heat and power   |                 |                      |
| Prime Mover:            | Engine generator set  |                 |                      |
| Make and capacity       | GE Jenbacher 633 kW   |                 |                      |
| <b>Ownership Model:</b> | Gundersen Lutheran owns generation and sells electricity to utility, City Brewing uses heat |                 |                      |

#### FACILITY BACKGROUND

In the early 1980s, G. Heileman Brewing Company in La Crosse, Wisconsin needed to reduce the strength of their wastewater before sending it to the La Crosse public treatment system. The company installed two digesters that became operational in 1982. The brewery used biogas as boiler fuel, but switched to flaring when they noticed some corrosion in their boiler. City Brewing Company LLC (CBC) bought the brewery facilities and started brewing again in 2001, and has since expanded production to include multiple beer labels and other beverages. Gundersen Lutheran (GL), a La Crosse area health care provider, has launched a plan to have their facilities be "energy independent" by 2014. An employee's observation of the brewery's flaring biogas seeded the idea of a partnership for renewable energy generation. The result is an innovative partnership between the companies with mutual benefits.

The brewery produces a daily average of 967,000 gallons of high strength wastewater from product residuals and tank cleanouts. As a contract brewer, the production levels and wastewater volume and composition vary considerably.

#### DIGESTER

The brewery's digesters are upflow anaerobic sludge blanket (UASB) systems installed by Biothane in 1982. The primary role of the digesters is to reduce the wastewater strength (i.e., chemical oxygen demanding compounds or COD) prior to discharge to the public wastewater treatment plant. The digesters have a design HRT of 4.4 hours, but in practice the HRT varies due to production-related variations in effluent volume and characteristics. The system has a design flow capacity of 3 million gallons per day, but is operated at between 750,000 and 1.7 million gallons per day. The target operating temperature for the digester is 90 degrees F.



Figure 11 – Gundersen Lutheran energy generation equipment at City Brewing Company. Photo courtesy of Gundersen Lutheran.

#### **Outputs and Uses**

The digesters produce on average 170 cubic feet of biogas per minute. This biogas is 60-65 percent methane, with fairly large daily and seasonal variation in hydrogen sulfide ( $H_2S$ ) content. GL purchased a gas cleanup system to remove H2S from the biogas. They installed a Jenbacher 633 kW engine generator set on CBC property to use about 40 percent of the biogas as fuel. Figure 11 shows the engine container with the engine generator set. The engine generator set generates electricity that is sold to Xcel Energy. Heat is captured from the engine and used to bolster digester heat and may be used to heat a cleaning facility, reducing fossil fuels used and improving operation. Figure 12 shows an overall process flow of the system.

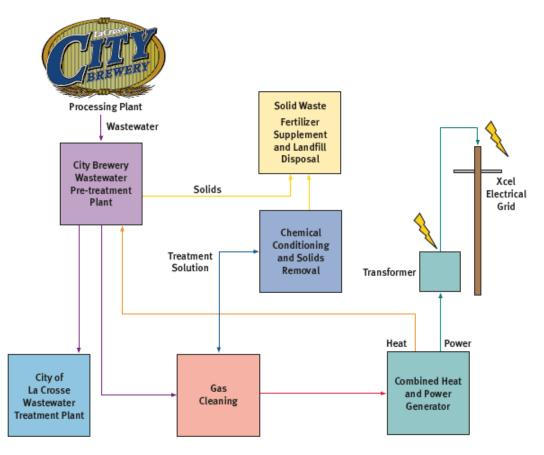


Figure 12 – Process flow chart for Gundersen Lutheran and City Brewing Company. Graphic courtesy of Gundersen Lutheran.

The purple box (upper left) represents the digesters which provide outputs of treated wastewater, biogas and solids. Biogas is sent to the gas cleaning stage then on to the energy generation. Treated wastewater (with strength greatly reduced) is sent on to the city wastewater treatment facility. Solids removed from the wastewater are used as soil amendments and/or landfilled.

#### HISTORY AND COMMENTS

The brewery's expansion to production of non-beer beverages resulted in some higher-strength wastewater than they have produced historically. The partnership with GL provided a free, renewable heat source enabling improved heating and effectiveness of the digester, especially in the winter. The GL proposal to share heat from their engine allowed CBC to avoid buying new boilers. The owners report that their system handles the variable loadings quite well and adapts quickly without apparent stress. They find the digester a definite cost saver over sending the higher strength stream to the city (i.e., charges from the city would be much higher than their operation and maintenance costs of the digester). CBC reports finding no negatives with their digester and partnership agreement.

GL includes this project as one step in their quest toward <u>energy independence</u> and in lowering energy related costs. They sized the housing at the generation site (i.e., on CBC land) to fit one large engine, but decided on two smaller engines, with one currently installed. They are hoping for about 3 million kW hours of electricity generation from their currently installed equipment. Because of daily and seasonal variation in beverage production, they are currently using about 40 percent of the biogas produced. They

are still examining options for using the rest of the biogas (which is currently flared), but options are limited due to the variability in volume. Gas cleaning is necessary due to high  $H_2S$  creation when certain beverages are produced.

#### SOURCES

Corey Zarecki, Gundersen Lutheran Gerald Clements, City Brewing Company LLC Biocycle Magazine, December 2009, Vol. 50, No. 12

#### GENERAL MILLS NEW ALBANY FACILITY, NEW ALBANY, INDIANA

| Facility Name:          | General Mills New Albany  | Location:       | New Albany, Indiana |
|-------------------------|---|-----------------|---------------------|
|                         | Production Facility   |                 |                     |
| Food Products:          | Refrigerated dough products   | Site Employees: | NA                  |
| Digester Type:          | Complete mix  | Year Installed: | 1997                |
| Digester Role:          | Pretreatment of wastewater prior to sending it to the WWTP              |                 |                     |
| Digester Design:        | Applied Technologies, Inc.  |                 |                     |
| Biogas Use:             | Flared with some heat captured through heat exchanger to make hot water |                 |                     |
| Prime Mover:            | Flare, heat exchanger   |                 |                     |
| Make and capacity       | NA, heat exchanger on flare creates ~20 gallons of hot water per minute |                 |                     |
| <b>Ownership Model:</b> | Company owns all, use some energy on site                               |                 |                     |

#### SUMMARY TABLE

#### FACILITY BACKGROUND

General Mills facility produces numerous refrigerated dough products. This production also creates 30,000 to 40,000 gallons of wastewater per day from washing various pieces of equipment. The facility produces fairly steadily. When they faced a permit requirement for production wastewater pre-treatment before the public wastewater utility in 1996, they had their environmental group research the options. Anaerobic digestion was identified as the most cost-effective and easy to run.

#### DIGESTER

General Mills chose to have an Applied Technologies, Inc. digester installed to treat their production wastewater. The digester, operational in 1997, is an above-ground complete mix concrete tank that is part of an overall treatment system at the facility. It operates in the mesophilic temperature range with a target operating temperature of about 96.7 degrees F. The digester is somewhat oversized, with a capacity of closer to 100,000 gallons per day, which leads to the relatively long HRT of about 27 days. Influent entering the digester has approximately 0.1 percent solids, and the contents of the digester have about 1.1 percent solids. The digester retains some sludge to keep the microbe population in the digester high which results in higher solids content in the digester than in the influent. Adjacent to the digester is an odorous air biofilter through which odorous gas is filtered. Figure 13 on the following page shows the digester with the biofilter in the foreground.

An employee monitors and manages the system six days a week for about six hours per day. The digester does not require a full time operator, and it generally runs well unattended. They estimate the digester costs about \$70,000 in labor annually, and about that much in chemicals for buffering.



Figure 13 - General Mills Complete Mix Tank Digester. Photo courtesy of Dennis Totzke of ATI.

#### **OUTPUTS AND USES**

The New Albany digester produces 6-10 cubic feet of biogas per minute. The biogas has an average methane content of about 82 percent and has very little  $H_2S$ . Biogas is sent to a Varec brand flare and heat is captured from the flare with a wrap-around heat exchanger. Heat captured with the flare heat exchanger, installed in 2004, allows the facility to offset some natural gas purchases.

They explored options for using a biogas boiler or electricity generation, but found they did not produce enough biogas for most options. Also, currently available systems do not offer the typical return on investment for capital projects. In similar situations, public partnerships often help overcome this gap.

Effluent from the digester, along with the sanitary waste from the facility, are sent on to the public wastewater treatment plant for treatment.

#### HISTORY AND COMMENTS

General Mills first considered an anaerobic digester for the facility when their discharge permit to the public treatment plant required some pre-treatment. Their environmental group researched options and found AD to be the most cost effective and easy to run.

The low pH level of their influent has caused some problems. They had a tank lining failure at one point, and also had some galvanized bolts on their surge tank (which feeds into the digester) that corroded and needed to be replaced. The system also has normal wear and tear including periodic pump replacement.

They choose to continue to use steel mixing propellers because it is cheaper to replace them every few years than to get corrosion resistant propellers.

The first year was a learning exercise according to Facility Engineer, Ted Iverson. They had to make some flow rate modifications to get the right amount of flow to keep the bacteria colony happy. He points out that it took three to five years of trial and error to get the system working optimally. The system has been fairly dependable once they figured out what to do. He says he feels it's a good system, and would recommend it again.

#### SOURCES

Ted Iverson and Jon Russett, General Mills, Inc.

#### JBS GREEN BAY, GREEN BAY, WISCONSIN

#### SUMMARY TABLE

| Facility Name:          | JBS Green Bay  | Location:       | Green Bay, Wisconsin      |
|-------------------------|--|-----------------|---------------------------|
| Food Products:          | Beef and related products  | Site Employees: | 1,300                     |
| Digester Type:          | Anaerobic contact reactor  | Year Installed: | Operational in early 1987 |
| Digester Role:          | Pretreatment before WWTP   |                 |                           |
| Digester Design:        | AC Biotechnics   |                 |                           |
| Biogas Use:             | Piped to dedicated boiler for hot water, process heat and steam production |                 |                           |
| Prime Mover:            | Boiler   |                 |                           |
| Make and capacity       | Cleaver Brooks, 24.56 mmBtu/hour   |                 |                           |
| <b>Ownership Model:</b> | Company owns all, uses biogas heat for on-site processes                   |                 |                           |



Figure 14 - JBS Green Bay product distribution facility. Photo courtesy of JBS Green Bay.

#### FACILITY BACKGROUND

JBS Green Bay, Inc. (JBS-GB), formerly known as Packerland Packing, is a beef production facility in Green Bay, Wisconsin. Figure 14 shows the JBS-GB product distribution facility. The facility discharges production wastewater to the Green Bay Metropolitan Sewerage District (GBMSD) for treatment. The company explored pretreatment options in 1985 to help reduce wastewater surcharges. Anaerobic digestion stood out as an effective pretreatment technology that could also generate biogas for beneficial use.

Wastewater operators closely monitor digester functions and are certified under the State of Wisconsin Wastewater Operators Certification Program. The facility generates about 1.1 million gallons of high strength wastewater per day that is high in biochemical oxygen demanding compounds (BOD) and fats, oils and grease (FOG). This is primarily from the harvesting of approximately 2,200 head of cattle per day. The facility typically uses more water in the summer and has an onsite rendering operation.

JBS-GB maintains and continuously improves environmental performance by managing environmental affairs with an Environmental Management System (EMS) certified in conformance with International Standards Organization (ISO) 14001. JBS-GB will be recognized by The Wisconsin Sustainable Business Council for participating in the "Green Masters" program. JBS-GB has multiple American Meat Institute awards for maintaining an elevated level of environmental performance and compliance.

#### DIGESTER

Packerland Packing, the original owner, installed an anaerobic contact process (ACP) digester in 1986, based on a design by AC Biotechnics. The 2.4 million gallon digester, which became operational in early 1987, operates in the mesophilic temperature range, and has an HRT of 1.95 to 2.3 days. The system has a longer solids retention time (SRT) due in part to the return of biomass to the digester. The ACP digester is designed for an influent solids content of one percent, and maintains a solids level within the digester of four to 10 percent. Figure 15 shows the ACP digester and smaller equalization tank.



Figure 15 - JBS-Green Bay anaerobic contact process digester and equalization tank. Photo courtesy of JBS Green Bay.

#### **OUTPUTS AND USES**

The digester produces an average of 3,176,000 cubic feet of biogas per week, with an average heating value of 725 BTUs per cubic foot. The biogas has a methane content of 70 to 76 percent, and a CO<sub>2</sub> content of 24 to 30 percent.

Biogas is piped to a dedicated Cleaver Brooks 24.56 mmBtu boiler, installed in 2004. This boiler produces steam for facility operations. This boiler is dedicated to biogas use and is one of five boilers in the plant. JBS-GB uses 92-95 percent of the biogas they produce and only flares biogas on weekends when there is less demand for steam. Figure 16 shows the biogas boiler and operator.

Effluent from the digester is further treated in a secondary clarifier and discharged to the GBMSD for final treatment. Removed solids from the digester are land applied. These solids have high nutrient value



Figure 16 - JBS Green Bay dedicated biogas boiler and operator Paul Wandrey. Photo courtesy of JBS Green Bay.

and have been delivered to other digesters for inoculation.

The company continues to explore beneficial reuse options for digester solids. JBS-GB is an active participant in the Brown County Waste Transformation Initiative (WTI), an organization that is actively seeking solutions for the transformation of animal waste and other organic residuals into beneficially reusable products. The WTI initiative also seeks to reduce non-point source pollution typically associated with agricultural runoff.

# HISTORY AND COMMENTS

Anaerobic digestion has allowed JBS-GB to control treatment costs and generate biogas for beneficial use. According to Environmental Manager Larry Collins, the use of biogas to offset natural gas use saves the company \$10,000 to \$13,000 per week in operating costs. The system significantly reduces the JBS-GB environmental impact while simultaneously contributing to environmental sustainability efforts.

JBS-GB manages the digester six days per week - three shifts per-day. The wastewater treatment collection system is monitored for key performance indicators and concentrations of chemicals that could upset the system. Mr. Collins noted that certain food safety chemicals containing quaternary ammonium compounds and oxidizers can create upset conditions in the digester by disrupting anaerobic microbial activity. This can inhibit digestion until the microbes repopulate. Working in proximity to these cleaning chemicals is a necessity because of the JBS-GB emphasis on food safety.

Anaerobic digestion has proven to be an asset to JBS-GB operations. In 2005, the company won the Wisconsin Governor's Award for Excellence in Environmental Performance for beneficial reuse of biogas.

## SOURCES

Larry Collins, JBS Green Bay<sup>2</sup>

<sup>&</sup>lt;sup>2</sup> Larry Collins also cited the following sources he relied on to provide information for this study: American Meat Institute, NSF Strategic Registrations, Wisconsin Focus on Energy, Wisconsin Sustainable Business Council, Federation of Environmental Technologists, and facility records.

# KRAFT FOODS LOWVILLE FACILITY, LOWVILLE, NEW YORK

| Facility Name:    | Kraft Foods Lowville   | Location:       | Lowville, New York |
|-------------------|--|-----------------|--------------------|
| Food Products:    | Cream cheese and cream cheese spreads  | Site Employees: | 330                |
| Digester Type:    | Mobilized film technology, pulsed fluidized bed  | Year Installed: | 2007 startup       |
| Digester Role:    | Pretreatment prior to discharge to WWTP  |                 |                    |
| Digester Design:  | Ecovation, a subsidiary of Ecolab  |                 |                    |
| Biogas Use:       | Process heat, steam  |                 |                    |
| Prime Mover:      | Older boiler   |                 |                    |
| Make and capacity | NA   |                 |                    |
| Ownership Model:  | Treatment system is leased from design company, Ecovation, who owns and operates it for<br>Kraft |                 |                    |

#### SUMMARY TABLE



Figure 17 - Kraft Lowville facility. Photo courtesy of Kraft Foods

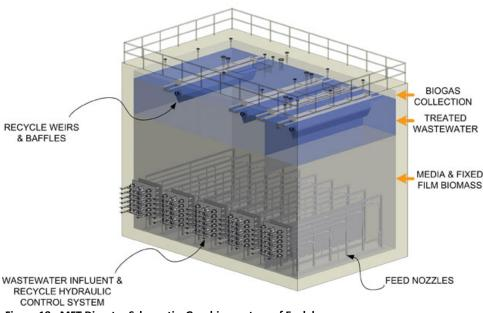
#### FACILITY BACKGROUND

The Kraft Foods production facility in Lowville, New York, shown in Figure 17, produces cream cheese and cream cheese spreads. This facility is the largest producer of Philadelphia Brand Cream Cheese® in the world. The primary byproduct of cream cheese production is acid whey. After years of working with alternative disposal methods including concentration and distribution as a component of livestock feed, and land application, the Lowville production facility was the first Kraft Plant in the US to adopt anaerobic digestion as recommended by their own whey team looking at best practices across the cheese and dairy category. Switching to a disposal option that does not involve transporting whey off site improved their carbon footprint. In 2005, Kraft Foods set company goals to reduce energy use by 25

percent and energy-related carbon emissions by 25 percent, by 2011. To this end, the facility has also undergone energy efficient lighting upgrades, water conservation, and an aggressive recycling program.

#### DIGESTER

In 2006, Kraft Foods agreed to lease a treatment system from Ecovation and signed an agreement to have them operate it on their property. Ecovation, since acquired by Ecolab, installed one of their patented mobilized film technology (MFT) pulsed fluidized bed digesters at the Kraft Foods facility, and it became operational in 2007. The digester processes all the acid whey produced by the facility (volume not disclosed), eliminating their need for land-spreading it. The digester has a one-to-six- day HRT, and operates in the mesophilic temperature range. Figure 18 shows a schematic of an MFT system.



## Figure 18 - MFT Digester Schematic. Graphic courtesy of Ecolab.

## **OUTPUTS AND USES**

The biogas from the digester is used in an older boiler to produce steam for Kraft's production processes. This offsets about 22 percent of their total annual energy demand. Effluent from the digester is sent to the public wastewater treatment plant along with process wastewater from the facility. High nutrient sludge is also produced, and Ecolab is currently working with the New York State Department of Environmental Conservation to evaluate using it blended with manure as fertilizer for farms.

## HISTORY AND COMMENTS

The digester lease and agreement with Ecovation was part of a larger investment in the facility. Kraft Foods Lowville plant manager Darin Zehr indicated the digester option was a cost-effective way to sustainably treat their wastewater. Other than the obvious benefit of being able to reduce natural gas

purchases, they have the added benefit of making their own renewable energy. Zehr notes that this investment has been a springboard to other sustainability efforts by the company toward the goal of reducing their overall carbon footprint.

Zehr notes that startup of the digester in 2007 presented some challenges. The facility has variable wastewater production which required some adaptation since digesters tend to like steady consistent flows. The digester has been operating stably as of 2010.

## SOURCES

Darin Zehr, Kraft Foods

# MCCLEARY, INC., AXIUM FOODS SOUTH BELOIT FACILITY, SOUTH BELOIT, ILLINOIS

| SUMMARY 1 | TABLE |
|-----------|-------|
|-----------|-------|

| Facility Name:          | McCleary Inc., Axium Foods  | Location:       | South Beloit, Illinois |
|-------------------------|---|-----------------|------------------------|
| Food Products:          | Snack foods   | Site Employees: | 150                    |
| Digester Type:          | Anaerobic contact process   | Year Installed: | 1991                   |
| Digester Role:          | Treatment of high strength food processing wastewater as part of overall treatment system prior to land application |                 |                        |
| Digester Design:        | Applied Technologies, Inc.  |                 |                        |
| Biogas Use:             | Currently flared, but expect operational changes allowing consideration of CHP or heat only applications            |                 |                        |
| Prime Mover:            | Flare   |                 |                        |
| Make and capacity       | NA  |                 |                        |
| <b>Ownership Model:</b> | Company owns all  |                 |                        |

#### FACILITY BACKGROUND

Axium Foods, owned by McCleary Inc., is a primarily corn-based snack food producer with a production facility in South Beloit, Illinois. The facility is in production all year, with some demand-driven seasonal variation. Daily production creates an average of more than 100,000 gallons per day of wastewater requiring treatment. The City of South Beloit was out of capacity and when alternatives were discussed, the company founder saw adding an anaerobic digester system as the preferred option.



Figure 19 - Axium Foods Digester. Photo courtesy of Axium Foods.

## DIGESTER

Axium Foods has used anaerobic digestion at this facility as part of their production wastewater treatment regime for nearly twenty years. Their system, installed by Applied Technologies, Inc. (ATI) and operational in 1991, is an anaerobic contact process (ACP) digester. The digester is pictured in Figure 19. ACP systems have a reactor containing microbial biomass into which the liquid to be treated is injected. They also have a second vessel after the main digester in which solids are settled out for reintroduction to the digester (i.e., return of activated sludge). Contact with microbes is achieved by thorough mixing in the main digester tank. The digester operates in the mesophilic range with a target operating temperature of 96 degrees F. The digester has an average hydraulic residence time of about five days, but it varies with production levels.

The digester currently removes larger solids and reduces COD, prior to wastewater entering a clarifier and an aerobic sequencing batch reactor system. Activated sludge is returned to the digester to help maintain biological communities. The digester runs 24/7 and is largely automated. They employ one full-time operator and a mechanic for troubleshooting.

## OUTPUTS AND USES

Biogas volume has been low and of variable quality historically, precluding energy generation options and leading to biogas disposal via use of an onsite flare. The flare is pictured in Figure 20.



Figure 20 - Biogas flare. Photo courtesy of Axium Foods.

They expect to make operational changes to send higher energy density residues through the digester greatly increasing the biogas production and making other options for biogas use worth reconsidering. They plan to add several levels of filtration in the summer of 2010, including pre-filtration, ultra-filtration and nano-filtration to concentrate the solids. Filtered water will have a 99.7 percent reduction in total

suspended solids, and 99.2 percent reduction in BOD, leaving it clean enough for direct discharge into the river. The filtration systems will be before the digester, making the influent to the digester more concentrated, giving it a higher energy value and allowing longer residence times in the digester. Company president Jerry Stokely says they estimate their biogas production could double or triple. With sufficient biogas production, they will look into options for combined heat and power or heat only to provide digester heat in the winter.

They have not yet identified alternative uses for sludge due to lack of a practical means of drying it down. Mr. Stokely suggests it may have value as a fertilizer or other byproduct and hopes to put more resources into exploring these options in the future.

## HISTORY AND COMMENTS

The digester system at Axium Foods had some issues early on with operational practices. They had many differing opinions on how the side entry mixers should be run and there was little experience with an ACP system at that time. They debated whether it should operate in batch or continuous throughput mode. They tried shutting off mixers for a half day to let it "cook" which did not work because you need to move the microbes to the feedstock. They also tried running the mixers all day which caused them to fail. Eventually they replaced the side mixers with a jet system centrifugal pump that pulls water out of the sides of the reactor, increases pressure and jets out into the center of the reactor. ATI helped with this "very aggressive" mixing system and it proved the key to improved performance.

## SOURCES

Jerry Stokely, McCleary, Inc., Axium Foods Dennis Totzke, Applied Technologies, Inc. Cliff Haefke, University of Illinois – Chicago, Energy Resources Center

# CITY OF MONMOUTH NORTH PRETREATMENT PLANT, MONMOUTH, ILLINOIS

| Facility Name:          | Monmouth North Pretreatment   | Location:       | Monmouth, Illinois                |
|-------------------------|---|-----------------|-----------------------------------|
|                         | Plant   |                 |                                   |
| Food Products:          | Wastewater from hog slaughter   | Site Employees: | 5 at treatment plant, 1500 at hog |
|                         | plant   |                 | facility                          |
| Digester Type:          | Covered lagoon  | Year Installed: | Cover installed in 2000, lagoon   |
|                         |   |                 | operated uncovered before that    |
| Digester Role:          | Pretreatment before municipal wastewater treatment plant                                |                 |                                   |
| Digester Design:        | Plastic Fusion Fabricators installed the cover, Alley and Associates designed the cover |                 |                                   |
| Biogas Use:             | Currently flared, considering CHP   |                 |                                   |
| Prime Mover:            | (expected) engine generator set   |                 |                                   |
| Make and capacity       | NA, up to 1059kW  |                 |                                   |
| <b>Ownership Model:</b> | City owns facilities, has 10 year contract with source for pretreatment                 |                 |                                   |

#### SUMMARY TABLE

## FACILITY BACKGROUND

The City of Monmouth, Illinois, has provided pretreatment services for livestock operations for more than 20 years. The pretreatment facility is a lagoon located adjacent to the municipal wastewater treatment plant which up until 2000 has been uncovered. The city was receiving complaints about odors coming from the lagoon leading them to look at other options. The food industry source feeding the lagoon is Farmland Foods, a local hog processing operation which produces about 1 million gallons of high strength wastewater per day. The Monmouth pretreatment facility processes only the food processing waste from Farmland Foods, and employs five people.

## DIGESTER

After receiving odor complaints regarding their open clay-lined lagoon, the City of Monmouth had a high density polyethylene cover and gas handling equipment installed in 2000. The cover was designed by Alley and Associates, and was installed by Plastic Fusion Fabricators (PFF). The covered lagoon is shown in Figure 21. The lagoon is unmixed and unheated, but receives hog facility effluent that is already sufficiently heated to keep the lagoon between 80 and 90 degrees F even through winter months. The city has been flaring biogas since installation. However, Monmouth commissioned a study by the University of Illinois at Chicago, Energy Resources Center (ERC, a partial funder of this project) to explore energy use options for the biogas they create.<sup>3</sup>

<sup>&</sup>lt;sup>3</sup>Haefke, Cliff, "Biogas Utilization Feasibility Study for the City of Monmouth," U.S. DOE Clean Energy Application Center (U.S. DOE Midwest RAC – a partial funder of this project), May 2009.



Figure 21 - Monmouth North Pretreatment Plant Covered Lagoon. Photo courtesy of Cliff Haefke, US DOE Midwest RAC.

## **OUTPUTS AND USES**

The DOE Midwest RAC study found that biogas produced is sufficient to fuel an engine generator set of slightly more than 1,000 kW. The digester produces on average about 238 standard cubic feet per minute (scfm) of biogas, with a composition of over 70 percent methane, and about 1.7 percent  $H_2S$ . Because of the relatively high levels of  $H_2S$  produced, the study recommended gas cleanup prior to combustion in an engine. The study also found the quickest simple payback (between 8 and 9 years) involved electricity generation with no heat recovery since the effluent entering the covered lagoon was already heated and the lagoon already maintained a temperature between 80 and 90 degrees F. Further CHP opportunities utilizing the recovered heat may still include increased heating of the lagoon or supplying heat to the nearby city wastewater treatment facility. The City of Monmouth is now pursuing options for energy generation. Solids containing the nutrients phosphorus, nitrogen, and sulfur are applied to nearby farmlands as fertilizer.

## HISTORY AND COMMENTS

The lagoon was first installed in 1963, and was modified in the 1970's and again in 1992 by Crawford, Murphy & Tilly. These modifications included expanding the treatment volume and installing a clay lining. The lagoon cover, installed in 2000, was first considered as a means to reduce odors and improve the quality of life for the surrounding area. Although at the time of interview for this casebook (i.e., summer-fall 2010) the generation equipment was not yet installed and therefore there were no recordable benefits from energy generation, they have experienced other significant benefits. First, the covered lagoon is very effective in its function as a primary treatment unit. Despite the fact that it is unheated and unmixed, facilities manager Andy Jackson reports an average BOD removal efficiency of 85-90 percent. Second, they have experienced a large reduction in the odors from the lagoon improving the quality of life on and in the neighborhood of the lagoon.



Figure 22 - Monmouth North Pretreatment Plant Gas Handling Equipment, courtesy of Cliff Haefke, US DOE Midwest RAC.

Mr. Jackson noted that the lagoon cover and electronics require the most attention. The 100 millimeter HDPE cover has had minor patching repairs done on it since 2000. The gas collection equipment has had some corrosion (evident in Figure 22 above) due to the high level of sulfur in the biogas. They were not scrubbing the biogas at the time of interview, but the U.S. DOE Midwest RAC report recommends scrubbing if energy generation is installed. Gas conditioning equipment could cost an estimated 50-70 percent of the total costs for the energy generation addition. Phosphorus and other nutrients removed from the waste are concentrated in the digested solids cleaned out of the lagoon. They expect to continue applying these to area farmland as a soil amendment.

## SOURCES

Eric Hanson and Andy Jackson – City of Monmouth Floyd Schanbacher – Ohio State University Cliff Haefke – University of Illinois, Chicago, Energy Resources Center, U.S. DOE Midwest RAC

# SAPUTO CHEESE USA, INC WAUPUN FACILITY, WAUPUN, WISCONSIN

| Facility Name:          | Saputo Cheese USA, Inc.  | Location:       | Waupun, Wisconsin |
|-------------------------|--|-----------------|-------------------|
|                         | Waupun Facility  |                 |                   |
| <b>Food Products:</b>   | Cheese and whey products   | Site Employees: | Approximately 375 |
| Digester Type:          | Mixed, heated covered lagoon   | Year Installed: | 1991, 2009        |
| Digester Role:          | Reduce COD and BOD before on-site aerobic treatment, cleaned to dischargeable levels |                 |                   |
| Digester Design:        | Procorp, Inc. (for both original and remodeled)                                      |                 |                   |
| Biogas Use:             | Digester heat and flared   |                 |                   |
| Prime Mover:            | boiler and heat exchanger  |                 |                   |
| Make and capacity       | Walker boiler  |                 |                   |
| <b>Ownership Model:</b> | Company owns all, heat used on si  | te              |                   |

## SUMMARY TABLE

## FACILITY BACKGROUND

Saputo Cheese USA Inc. bought the former Alto Dairy Cooperative in Waupun, Wisconsin in 2008. The company produces several types of cheese and whey products and employs approximately 375 people. Production creates two waste streams. The stream with all high-strength wastewater from the whey plant and wash-water from the mixers amounts to 25,000 to 40,000 gallons per day. An additional 150-200,000 gallons of diverted wastewater also goes to the digester. The facility wastewater does not have significant seasonal variation. This high strength wastewater has TSS levels as high as 10,000ppm, and 37,000 mg/l COD. Lower strength production wastewater circumvents the digester going directly to the aerobic stage for treatment.

## DIGESTER

The Alto Dairy Cooperative chose to have Procorp, Inc. install a heated mixed covered lagoon in 1991. In 2009, Saputo Cheese USA, Inc. had Procorp upgrade, expand and refurbish this digester. The improvements included a capacity expansion, improved mixing, reconfiguration of piping, and an insulated cover to help it maintain heat in the winter. A picture of a new mixer pump is shown in Figure 23. The target operating temperature is between 95 and 100 degrees F, and it has an operational HRT of about five to six days.



Figure 23 - Mixing pump for digester. Photo courtesy of Saputo Cheese USA, Inc.

This digester is seen as the most economical way to keep the plant in compliance with its discharge permit. The covered lagoon is shown in Figure 24. The anaerobic treatment stage is not only important for compliance, but with the 2009 upgrade was also a key factor enabling the facility to expand production. The digester is used to greatly reduce COD and BOD in the wastewater before it goes into the aerobic treatment stage. Following aerobic treatment, the wastewater is cleaned up to a dischargeable level.



Figure 24 - Mixed, heated covered lagoon digester. Photo courtesy of Saputo Cheese USA, Inc..

## **OUTPUTS AND USES**

The digester produces 100,000-120,000 cfd of biogas that is used solely for digester heating. The biogas is cleaned with an iron sponge scrubber to remove hydrogen sulfide prior to entering a boiler. Biogas is burned in a Walker boiler with a rated capacity of 1.5 mmBtu/hour. During warmer months when additional heat is not needed the biogas is flared.

Liquid effluent after the anaerobic and aerobic treatments is cleaned up to dischargeable quality and is then discharged to a branch of the Rock River. Biosolids are also land applied on farmland which is DNR approved.

## HISTORY AND COMMENTS

The facility (under Alto Dairy Cooperative at the time) first installed a covered anaerobic lagoon in 1991. They had issues with mixers not working effectively and found the COD removal to be about 70-80

percent at best. They needed to replace the cover in 2001, reflecting the estimated 10-year useful life for covers. The cover was replaced again in 2009 when the digester was cleaned and upgraded.

Plant manager Steve Nighbor points out that mixing is always an issue in covered lagoons. The 2009 upgrades included improved mixing equipment and an insulated cover as well as an expansion in treatment capacity. They also redid the plumbing for the system. With the upgrades they now get COD removal percentages in the 90s.

He notes that for a dairy plant, a digester is the answer. For them, the alternative of using only aerobic treatment would have been prohibitively expensive due to high energy inputs and they would have needed to dispose of a much higher volume of solids. Without the anaerobic digester system they would have had discharge limit violations and plant shutdowns. "Rules keep getting tighter for dairy high strength waste, so treating it on site is very helpful."

They diligently manage and maintain the digester and supporting equipment. He estimates they spend about 20-30 hours per week on tasks such as lab work, monitoring the drip trap, and scrubber maintenance. Nighbor feels the system requires very little maintenance, and makes wastewater management a much easier job. Also, he notes, it is the most economical way to increase production and still meet permit requirements.

## SOURCES

Steve Nighbor and Bernie Moen, Saputo Cheese USA, Inc.

# SENECA FOODS MONTGOMERY FACILITY, MONTGOMERY, MINNESOTA

| Facility Name:          | Montgomery Facility   | Location:       | Montgomery, Minnesota |
|-------------------------|---|-----------------|-----------------------|
| Food Products:          | Peas and corn   | Site Employees: | 125                   |
| Digester Type:          | Continuous mix, mesophilic,   | Year Installed: | Summer 2007           |
|                         | partially above-ground tank   |                 |                       |
| Digester Role:          | Pre-treatment of silage and leachate from vegetable processing before spray irrigation  |                 |                       |
| Digester Design:        | Custom built by Seneca  |                 |                       |
| Biogas Use:             | Space heat and process heat, blended with NG  |                 |                       |
| Prime Mover:            | Boiler and burner   |                 |                       |
| Make and capacity       | Hurst 12mmBtu/hour (winter heating boiler), X-Plus Preferred Brand burner (process heat |                 |                       |
|                         | during production season), Burner Mate Management System                                |                 |                       |
| <b>Ownership Model:</b> | Company owns all  |                 |                       |



Figure 25 - Seneca Foods Digester. Photo courtesy of Seneca Foods.

## FACILITY BACKGROUND

Seneca Foods (SF) Montgomery Facility is a pea and corn processing facility located in Montgomery, Minnesota that has been in operation since 1926 and employs 125 people. During processing season of June to October, they process between 15-25 tons per day of corn silage, and 30-40,000 gallons per day of leachate. Through a calendar year they process roughly 120,000 tons of vegetables. SF needed to reduce the strength of their wastewater prior to applying it to fields. They saw anaerobic digestion as a costeffective way to enhance their business, treat their waste stream but not move out of their normal realm (i.e., vegetable processing) and provide a fuel they could use in plant processes. The facility runs its wastewater treatment system all year.

## DIGESTER

SF engineers designed an anaerobic digester system for the Montgomery facility. The digester, pictured in Figure 25, came on line in 2007. It is a continuous mix, partially above-ground concrete tank reactor

that operates in the mesophilic range (i.e., roughly 90-105 degrees F). The digester has an HRT of 25-30 days.

## **OUTPUTS AND USES**

The digester produces about 1,500 to 1,800 therms per day of biogas composed of 55-60 percent methane, 35-40 percent CO<sub>2</sub> and 200-250 ppm H<sub>2</sub>S. The biogas undergoes dehydration and compression prior to use. During processing season, biogas is blended with natural gas and fired in an X-Plus Preferred Brand burner at a rate of about 1800 therms per day (biogas only). Using the BurnerMateTS-FM Burner Management System and digital controllers, the burner receives a continuously adjusted blend of natural gas and biogas and the right amount of air to maximize burner efficiency. The fuel mix is variable but could be as high as 90 percent biogas.

During off-season, biogas fuels a Hurst 12mmBtu/hour boiler, shown in Figure 26, heating water that is sent to 31 radiant heaters warming the entire main process facility and warehouse.



Figure 26 - Biogas hot water boiler. Photo courtesy of Seneca Foods.

## HISTORY AND COMMENTS

SF indicated that they have had no issues with their system since it has come on line. Their digester has provided a cost-effective treatment of their waste-stream. The reduced-BOD wastewater provided by

anaerobic digestion is spray irrigated on surrounding farmland for nutrient value. The byproduct methane gas has helped their operation financially by displacing some of their natural gas purchases.

Plant manager Paul Hendrickson points out that the most important thing when considering renewable energy systems "is to make sure what you are trying to accomplish fits with your operation." He pointed out Seneca is a vegetable operation, not a gas refinery. The goal was to enhance their business and treat their waste stream, but not move out of their normal realm. This system made sense for them since their major energy need is for natural gas.

## SOURCES

Paul Hendrickson – Seneca Foods Kenneth Brown – Minnesota Office of Energy Security Minnesota Office of Environmental Assistance, "Renewable Methane from Vegetable Processing Industry – Fact Sheet."

# SUNOPTA INGREDIENTS CAMBRIDGE FACILITY, CAMBRIDGE, MINNESOTA

| Facility Name:          | SunOpta Cambridge Facility                                      | Location:       | Cambridge, Minnesota |
|-------------------------|---|-----------------|----------------------|
| Food Products:          | Oat fiber processing  | Site Employees: | 55                   |
| Digester Type:          | Upflow anaerobic sludge blanket                                 | Year Installed: | 1990                 |
| Digester Role:          | Pretreatment prior to discharge to public owned treatment works |                 |                      |
| Digester Design:        | Paques ADI Incorporated   |                 |                      |
| Biogas Use:             | Facility process heat, water heat, flared                       |                 |                      |
| Prime Mover:            | Steam generator for process heat                                |                 |                      |
| Make and capacity       | Not available   |                 |                      |
| <b>Ownership Model:</b> | Company owns all  |                 |                      |

#### SUMMARY TABLE

## FACILITY BACKGROUND

SunOpta's Cambridge Minnesota facility is an oat fiber processing plant that generates between 100,000 and 300,000 gallons of wastewater per day. This is composed of oat processing wastewater and alkaline hydrogen peroxide bleaching wastewater. The plant has 55 full-time employees and operates all year, although production varies based on plant configuration. SunOpta has a number of environmental and sustainability initiatives. They were recognized in 2009 with both a Canadian Health Food Association Spotlight Award, and in 2010 with an Industrial Water Quality Achievement Award from the Water Environment Federation (www.wef.org, September 1, 2010). In addition, SunOpta monitors their carbon footprint at each of their 74 facilities throughout the world. The company saw the need to add a pretreatment option to avoid over-burdening the Cambridge municipal treatment plant with high strength wastewater. The company chose anaerobic digestion as their pretreatment option for cost, efficiency and environmental reasons.



Figure 27 - SunOpta UASB digester. Photo courtesy of SunOpta

## DIGESTER

SunOpta installed a UASB digester designed by Paques ADI Incorporated. The digester became operational in 1990 and is pictured in Figure 27 (black covered low structure in the middle). The digester is an above ground tank with an operating HRT of about 35 days. This is longer than the design HRT

because SunOpta's water saving measures have resulted in a lower than planned volume of wastewater needing treatment, allowing them to keep it in the tank longer.

## **OUTPUTS AND USES**

The digester is creating between 100 and 300 standard cubic feet per minute of biogas, containing 53-58 percent methane, 35-40 percent  $CO_2$  and 200-500ppm H<sub>2</sub>S. Biogas is scrubbed (H<sub>2</sub>S removed) dehumidified, and compressed prior to using it for process heat. Figure 28 shows the building that houses the gas conditioning equipment and compressor. From there it is piped into the plant where it fuels steam generators for process heat, and excess biogas is flared. The steam generator was installed recently

(2010) and they were still in the startup phase of using biogas for energy on site as of summer 2010. They hope to use all the biogas they produce once operation is stabilized.

Their digestion process also produces biosolids which they land apply on farmland at no cost to farmers as soil amendment and fertilizer. Land application is monitored by a contract agronomist and reported to the Minnesota Pollution Control Agency. Effluent is cleaned up to the approximate quality of residential wastewater, and sent to the local publicly-owned



Figure 28 - Building with gas conditioning and compression equipment. Photo courtesy of SunOpta.

treatment plant. They explored using raw (i.e., pre-digested) solids as animal food because they found it could be a good food for ruminants. After some successful test feeds, it became apparent that high transportation costs would make it uneconomical.

## HISTORY AND COMMENTS

SunOpta chose the UASB digester for their wastewater treatment for a number of reasons: it produced lower sludge volume and had lower energy requirements than aerobic treatment options. Furthermore, it created biogas for production use at the plant. The Manager of Water Sustainability, Loren Larson, indicates they had a steep learning curve in getting the system to work with their waste stream. Over time they figured out their waste stream was missing some micronutrients needed for the bacteria populations. After consulting a micronutrient specialist they were able to supplement their input with small amounts of nutrients and smooth out production. They monitor their system closely with regular measurements of volatile solids and nutrients.

Because they have a lot of suspended solids (TSS) in their effluent, they needed to add a dissolved air flotation system after the digester. With the addition of coagulants and flocculants they gather these solids into "curds" where they can be raked off the top, enabling them to direct discharge the effluent.

Figuring out how to make their system work with their wastewater has required attention and adjustments over the years. They feel they now have it under control most of the time—upsets are infrequent. They have a good working relationship with the City of Cambridge treatment plant, which has been quite accommodating when a rare system upset occurs.

## SOURCES

Loren Larson, SunOpta Ingredients, Inc. Kenneth Brown, Minnesota Office of Environmental Safety