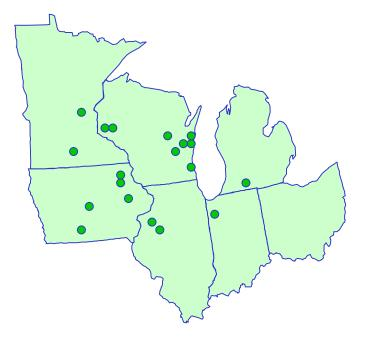
Agricultural Biogas Casebook



Prepared by:

Joseph M. Kramer

RESOURCE STRATEGIES, INC.

September 2002

Prepared for:

Great Lakes Regional Biomass Energy Program Council of Great Lakes Governors

Table of Contents

Disclaimer	3
Acknowledgements	3
abbreviations and definitions	
Chapter 1 - Purpose and Background	7
Information Sources	
Methodology and Data Notes	9
Report Format	9
Chapter 2 - Summary Statistics	10
Summary Information	11
Some Complaints and Problems	17
Chapter 3 - Case Studies	19
Summary Table	20
Digesters Under Construction	21
Herrema Dairy	21
New Horizons Dairy	22
Northern Plains Dairy	23
Digesters in Startup	24
Crawford Farm	24
Double S Dairy	26
Futura Dairy	29
Northeast Iowa Community College Dairy Farm	31
Stencil Farm	33
Tinedale Farms	35
Top Deck Holsteins	37
Wholesome Dairy	39
Operational Digesters	41
Apex Pork	41
Baldwin and Emerald Dairies	43
Fairgrove Farms	47
Gordondale Farms	50
Haubenschild Farms	53
Maple Leaf Farms	56
Chapter 4 - Tabular Case Summaries	58
Farm Information Subset	59
Digester Information Subset	60
Digester Outputs Subset	
Cost Information Subset	63
Digester History Subset	64
Appendix A: References	
Appendix B: Sample of Web-Based Resources	
Appendix C: State Funding Sources or Other Incentives for Agricultural Biogas Projects	
Appendix D: Digester System Designers and Consultants and Equipment Suppliers	

DISCLAIMER

This report was prepared with the support of the Council of Great Lakes Governors (CGLG) and the U.S. Department of Energy (DOE) Grant Number CGLG-01-014, with assistance from Alliant Energy, Inc. However, any opinions, findings, conclusions or recommendations expressed herein are those of the author and do not necessarily reflect the views of the funders. Neither the author, funders, nor any of their employees, makes any warranty, express or implied, or assumes any legal liability or responsibility for the accuracy, completeness, or usefulness of any information, apparatus, product or process disclosed or represents that its use would not infringe privately owned rights. Reference herein to any specific commercial product, process or service, by trade name, trademark, manufacturer, or otherwise, does not constitute or imply an endorsement or recommendation.

The materials presented in this casebook are, to the best of the author's knowledge, representative of the operations profiled as of June 2002.

ACKNOWLEDGEMENTS

The author would like to thank the following people for their insights and guidance:

Jim Converse, University of Wisconsin, Madison Ray Crammond, AGRIN, LLC Steve Dvorak, GHD, Inc. Terry Feldmann. Feldmann and Associates **GLRBEP State Biomass Representatives** Tim Griswold, Wisconsin Dairy 2020 Initiative Duane Hanusa, Alliant Energy, Inc. Dick Hauser, Neptune Enterprises Bill Johnson, Alliant Energy, Inc. John Katers, University of Wisconsin, Green Bay Jeff Lorimor, Iowa State University Dan Meyer, Iowa State University Extension, Fayette County Mark Moser, RCM Digesters, Inc. Carl Nelson, The Minnesota Project Gepa Porsche, German Biogas Association Kurt Roos, EPA AgSTAR Program Shihwu Sung, Iowa State University Mike Tiry, Tiry Engineering Don Wichert, Wisconsin Division of Energy Wisconsin Biogas Development Group

And finally, the author would like to thank the owners and operators of livestock operations represented in the case studies who took time out of their busy schedules to share their experiences and make this casebook possible.

Great Lakes Regional Biomass Energy Program, Council of Great Lakes Governors, 35 E. Wacker Avenue, Suite 1850, Chicago, Illinois 60601, USA. Phone: 312-407-0177. Fax 312-407-0038. Web: http://www.cglg.org

Resource Strategies, Inc., 22 North Carroll Street, Suite 300, Madison, Wisconsin 53703, USA. Phone: 608-251-2481. Fax: 608-251-5941. Web: http://www.rs-inc.com.

ABBREVIATIONS AND DEFINITIONS

Abbreviations

AD	anaerobic digestion
ASBR	anaerobic sequencing batch reactor
CHP	combined heat and power
CPI	consumer price index
HRT	hydraulic retention time
RAS	return activated sludge
SRT	solids retention time
TPAD	temperature-phased anaerobic digester
TS	total solids
VS	volatile solids
Units	
AU	animal units
Btu	British thermal units
$cfd (ft^3/day)$	cubic feet per day
CH ₄	methane
kW	kilowatt
kWh	kilowatt hours
m ³ /kg	cubic meters per kilogram

Definitions

acid producing
a voluntary program jointly sponsored by the USEPA, US
Department of Agriculture and the US Department of Energy,
that encourages the use of biogas technologies at confined
animal feeding operations that manage manures as liquids or
slurries (http://www.epa.gov/agstar/index.htm)
the biological, physical and or chemical breakdown of animal
manure in the absence of oxygen
a suspended growth reactor treating waste in four distinct
phases over a 12-hour cycle, including digester feeding,
digester mixing and gas production, biomass and solids settling,
and liquid effluent discharge
a standardized measure of livestock based on animal weight –
for this report it is: dairy $cows = 1.4$, $swine = 0.4$, $ducks = 0.01$
the gas produced as a by-product of the anaerobic
decomposition of livestock manure consisting of about 60-80
percent methane, 30-40 percent carbon dioxide, and trace
amounts of other gases
a system for producing electricity while capturing and using
process heat

Combined Phase	digestion phases are in the same vessel
Complete Mix Digester	a controlled temperature, constant volume, mechanically mixed
	vessel designed to maximize biological treatment, methane
	production, and odor control as part of a manure management
	facility with methane recovery
Composting	a process of aerobic biological decomposition characterized by
	elevated temperatures
Construction Phase	the construction of the digester is not yet complete
Consumer Price Index (CPI)	a standard measure of the value of US currency based on the
	price of consumer goods in a given year
Covered Lagoon Digester	an anaerobic lagoon fixed with an impermiable, gas- and air-
	tight cover designed promote decomposition of manure and
	produce methane
Digestate	the liquid discharge of a manure treatment system
Digested Solids	the solids portion of digested materials
Digester	a vessel or system used for the biological, physical or chemical
	breakdown of animal manure
Hydraulic Retention Time	average length of time any particle (liquid or solid) of manure
(HRT)	remains in a manure treatment or storage structure. The HRT is
	an important design parameter for treatment lagoons, covered
	lagoon digesters, complete mix digesters, and plug flow
	digesters
Induction Generator	a generator that will operate in parallel with the utility and
	cannot stand alone (induction generation derives its phase,
	frequency and voltage from the utility)
Influent	the materials entering the manure treatment system
Mesophilic	of, relating to, or being at a moderate temperature
Methanogenic	methane producing
Microturbine	energy generation system that involves the direct combustion of
	gas and electricity generation in a single unit
Net Metering	an agreement with a utility that states the utility will purchase
	the net energy generated by a distributed generation system
Operational Phase	biogas production is stabilized in the digester
Plug Flow Digester	a constant volume, flow-through, controlled temperature
	biological treatment unit designed to maximize biological
	treatment, methane production, and odor control as part of a
	manure management facility with methane recovery
Psychrophilic	of, relating to, or being at a relatively low temperature
Return Activated Sludge (RAS)	a process by which some of the digester bacteria are returned to
	the digester reducing the amount of energy the biological
	system expends on growth of new bacteria

Solids Retention Time (SRT)	average length of time any solid particle manure remains in a
	manure treatment or storage structure. This is calculated by the
	quantity of solids maintained in the digester divided by the
	quantity of solids wasted each day (in complete mix or plug
	flow digesters $HRT = SRT$; in retained biomass reactors, the
	SRT exceeds the HRT).
Startup Phase	the digester is being fed manure, but biogas production is not
	yet stabilized
Struvite	a white crystalline substance consisting of magnesium,
	ammonium, and phosphorus in equal molar concentrations
Synchronous Generator	a generator that can operate either isolated (stand-alone) or in
	parallel with the utility (i.e., it can run even if utility power is
	shut down). It requires a more expensive and sophisticated
	utility intertie to match generator output to utility phase,
	frequency and voltage.
Temperature-phased Anaerobic	a controlled temperature, constant volume manure treatment
Digester (TPAD)	system in which the manure treatment process is split into
_	separate phases using different temperature ranges
Thermophilic	of, relating to, or being at a relatively high temperature
Total Solids (TS)	the total amount of solids in manure both in solution and
	suspension
Two Phase	the digestion phases occur in separate vessels
Volatile Solids (VS)	organic fraction of total solids (TS) (Burke, 2001, estimates
	dairy manure as excreted to have 10.6% VS by weight)

CHAPTER 1

PURPOSE AND BACKGROUND

This casebook presents profiles of farms using anaerobic digesters for animal manures in the Great Lakes States: Illinois, Indiana, Iowa, Michigan, Minnesota, Ohio and Wisconsin. The purpose of this casebook is to provide a picture of the current state of on-farm anaerobic digester (AD) use in these states in the spring of 2002. The summary information provided in these profiles can help those considering using AD technologies to make informed choices and provide a general improvement in implementation efficiency and operator success. Furthermore, through sharing their experiences, these early adopters may help service providers better understand the needs of their customers, and aid the next wave of adopters in making a smooth transition to using biogas systems.



Anaerobic digesters (AD) are manure treatment systems that provide manure handling and environmental benefits to the farm and surrounding area. Digesters also produce several useful by-products that can help reduce operational costs and boost income for the farm. One of these by-products is biogas, a mixture of methane, carbon dioxide and other trace gases. Biogas can be used in a number of ways such as to generate electricity, generate heat, for energy generation with heat recovery (i.e., combined heat and power – CHP), or it can simply be flared.

Information Sources

A growing body of reference materials exists for those considering use of anaerobic digesters. Interested parties are encouraged to consult these resources. A brief listing of some of these follows, and full references and URLs for specific documents and sites are included in Appendix A.

Foremost among these is the United States Environmental Protection Agency's AgSTAR Program. This program has a freely available handbook (downloadable from http://www.epa.gov/agstar/library/) containing technology descriptions, and recommendations for matching systems to specific types of livestock operations. The AgSTAR Handbook also contains (in Appendix F) the U.S. Department of Agriculture Natural Resource Conservation Service Interim Practice Standards that give design and operating parameters for anaerobic digestion systems. Another highly valuable document, *Methane Recovery from Animal Manures: A Current Opportunities Casebook*, was drafted by Lusk (1998), and sponsored by the Department of Energy Renewable Energy Laboratory (downloadable from http://www.nrel.gov/docs/fy99osti/25145.pdf). In addition, there have also been several useful state-focused reports written on the feasibility of AD systems. Finally, many of the European Union countries have extensive experience with AD systems (e.g., Germany alone has an estimated 1,650 farm-scale AD systems installed), and have published excellent informational documents.

Methodology and Data Notes

Information gathered for this casebook was provided through interviews with owners or operators of the farms or digesters, designers, engineers, university researchers, and utility personnel who worked with the farms. These interviews were carried out over the period from March 2002 through June 2002. The profiles represent a snapshot of livestock operators' experiences over that period, reflecting projects in various stages of completion or operation.

Due to the limited scope of this project, it was not possible to verify all the data submitted nor to visit each operation and gather the data first hand. The numbers presented in these case profiles are "as-submitted" by the interviewees or "as-presented" in the referenced written sources. In some cases, the farmers themselves were unavailable for interviews. In these situations, designers, utility representatives, other knowledgeable parties and published resources provided the information. Sources of the information for each case are listed at the end of the section. Furthermore, the precision with which operating parameters are measured on each operation varies and in some cases, the measurements are not available. Therefore, comparisons between operations should be done carefully and measures of performance should be recognized as generally approximated figures.

Comparisons between these cases should consider all relevant operational variables. For example, one important variable is the amount of time the digester has been operational. A number for biogas produced in cubic feet per day (cfd) will be much more meaningful if it is calculated over two years than if it was for one month. Whether the measurement is seemingly high or low, a value based on short-term operation may not reflect longer-term performance for that system. In addition, AD systems serve multiple purposes in livestock operations. Therefore, evaluation of a system based on any one benefit will give an incomplete picture of the role the system performs for the farm.

Report Format

This report presents case information in alternative formats to match reader preferences. The first chapter includes the purpose and background for the report, discussion of prominent reference sources, and an overview of the report format. The second chapter of this report contains some summary statistics and tables for the case studies as well as a brief discussion of issues raised by farmers. The third chapter presents the full case studies and the fourth chapter has tabular information from the case studies for easier cross-operational comparisons.

Appendix A lists references and Appendix B lists some Web-based information sources. Appendix C includes descriptions of state funding sources and other incentives for agricultural biogas projects for the Great Lakes States. Appendix D contains a categorized listing of contacts working in and servicing the biogas sector.

CHAPTER 2

SUMMARY STATISTICS

Summary Information

This section provides some summary statistics and cross-case comparisons. These comparisons should be taken for what they are: summaries and calculations often based on estimates and predictions. Calculated figures should be viewed as rough estimates of performance, costs and revenues.

The operational status of the case study farms included in this report is defined as:

Status	Description
construction	not yet complete
startup	digester is being fed manure but biogas production is not yet stabilized
operational	biogas production is stabilized

Case studies of the farms studied that had digesters under construction at the time of the interview have only a limited amount of information, and no operational data. Those in startup phase have more information but still must rely on predictions for performance. Case studies of operational digesters have the most complete information on these systems and can include real experiences with operations.

It should be noted, that even in situations when biogas production is stabilized (i.e., the digester is considered operational), the farm may still be operating with a population below the digester design capacity, or management changes may affect outputs. In these situations, current digester performance might not be representative of normal performance. The case studies themselves should be consulted for details regarding system performance and history.

Two farms with covered lagoons in Wisconsin are included in this casebook but are combined into one case study due to their similarity and the fact that they are owned by the same people. It may be argued that covered lagoons, especially in cooler climates, should be considered as manure storage facilities and not specifically designed for digestion. They are included in this casebook because they produce usable (but currently flared) biogas for a portion of the year and they are considered anaerobic digesters by the AgSTAR program. Profiling these operations will give useful information on lower-end options for manure digestion.

The following table lists the farm names, farm types, digester type categories, state, and status for the farms studied in this casebook.

Farm Name	Farm Type (Design Population ^a)	Digester Type Category	State	Status ^b
Herrema Dairy (formerly Boss)	dairy (3,750)	plug flow (x2)	IN	construction
New Horizons Dairy (formerly Inwood)	dairy (2,000)	plug flow (x2)	IL	construction
Northern Plains Dairy	dairy (3,000)	plug flow	MN	construction
Crawford Farm	swine finishing (2,800)	ASBR ^c	IA	startup
Double S Dairy	dairy (730)	plug flow	WI	startup
Futura Dairy	dairy (750)	plug flow	IA	startup
Northeast IA CC Farm	dairy (110)	plug flow	IA	startup
Stencil Farm	dairy (1,200)	plug flow	WI	startup
Tinedale Farms	dairy (2,400)	TPAD ^d	WI	startup
Top Deck Holsteins	dairy (700)	plug flow	IA	startup
Wholesome Dairy	dairy (3,000)	plug flow (x2)	WI	startup
Apex Pork	swine finishing (8,300)	complete mix	IL	operational
Baldwin Dairy	dairy (1,100)	covered lagoon	WI	operational
Bell Farms (formerly Swine USA)	swine farrow & gestation	complete mix	IA	operational
-	(5,000)	_		
Emerald Dairy	dairy (1,600)	covered lagoon	WI	operational
Fairgrove Farms	dairy (500)	plug flow	MI	operational
Gordondale Farms	dairy (800)	plug flow	WI	operational
Haubenschild Farms	dairy (900)	plug flow	MN	operational
Maple Leaf Farms	duck (500,000)	complete mix	WI	operational

Farms in the Great Lakes States with Anaerobic Digesters

a. Design population refers to the population that the digester was sized to serve, which is not necessarily the current population of the operation.

b. Status was as of June 2002.

c. Anaerobic sequencing batch reactor

d. Temperature-phased anaerobic digester

Each digester studied is classified by some key characteristics: combined phase or two phase, operating temperature range, basic digester type category, and cover type. The combined phase digesters have both acidogenic and methanogenic digestive phases in the same tank. Two phase digesters separate these phases into different tanks or compartments. Operating temperature ranges are generally classified into three different categories:

- psychrophilic <68°F
- mesophilic 95° to 105° F
- thermophilic 125° to 135° F (Lusk, 1998)¹

The digester type categories represented by cases in this report are: covered lagoons, complete mix, plug flow, temperature-phased anaerobic digester (TPAD), and anaerobic sequencing batch reactor (ASBR). Finally, digester covers tend to be either fixed (rigid and permanent) or flexible so that they can expand with gas produced.

A summary listing of the digester design details for farms in this casebook is included in the following table.

¹ These defined ranges differ slightly in some European publications. For example, the German Biogas Association defines them as: psychrophilic 10°C (50°F) to 25°C (77°F); mesophilic 30°C (86°F) to 35°C (95°F); and thermophilic 49°C (120°F) to 60°C (140°F) (da Costa Gomez, Claudius, no date).

Digesters	Design	Details
-----------	--------	---------

Carm NamePhases		ame Phases Temperature		Cover	
Construction					
Herrema Dairy	combined phase	mesophilic	mixed plug flow loop (x2)	fixed	
New Horizons Dairy	combined phase	mesophilic	plug flow (x2)	flexible	
Northern Plains Dairy	combined phase	mesophilic	plug flow	flexible	
Startup					
Crawford Farm	two phase	mesophilic*	ASBR	flexible	
Double S Dairy	combined phase	mesophilic	mixed plug flow loop	fixed	
Futura Dairy	combined phase	mesophilic	mixed plug flow loop	fixed	
Northeast IA CC Farm	combined phase	mesophilic	plug flow	fixed	
Stencil Farm	combined phase	mesophilic	plug flow	flexible	
Tinedale Farms	two phase	mesophilic/thermophilic	TPAD	undisclosed	
Top Deck Holsteins	combined phase	mesophilic	plug flow	fixed	
Wholesome Dairy	combined phase	mesophilic	mixed plug flow (x2)	fixed	
Operational					
Apex Pork	combined phase	mesophilic	complete mix (lagoon)	bank-buried	
				floating cover	
Baldwin Dairy	combined phase	psychrophilic	covered lagoon	bank-buried	
				floating cover	
Bell Farms	combined phase	mesophilic	complete mix	flexible	
Emerald Dairy	combined phase	psychrophilic	covered lagoon	bank-buried	
				floating cover	
Fairgrove Farms	combined phase	mesophilic	plug flow	fixed	
Gordondale Farms	combined phase	mesophilic	mixed plug flow loop	fixed	
Haubenschild Farms	combined phase	mesophilic	plug flow	flexible	
Maple Leaf Farms	combined phase	mesophilic	complete mix	fixed	

* The operating temperature of the ASBR (86°F) is not considered in the mesophilic temperature range as defined by Lusk, but does fall in that range as defined by the German Biogas Association and that defined by IEA Bioenergy.

As illustrated in the above table, the digesters in this casebook are nearly all combined phase. The combined phase digesters include: plug flow, complete mix, and covered lagoon type reactors. The two-phase digesters are ASBR and TPAD designs. All the plug flow digesters and complete mix digesters are mesophilic, and the ASBR is defined by the designer as mesophilic as well (although its target operating temperature is much lower than the others). The TPAD is the only profiled digester to include a thermophilic phase, with a target temperature of 130°F. The covered lagoons, being unheated, are psychrophilic. The plug flow digesters profiled here (some 14 digesters on 12 farms) represent a considerable variety of designs. These variations include straight versus loop designs, use of biogas mixing, preheating of manure, flexible versus fixed tops and use of return activated sludge (RAS).

Biogas generated from AD systems can be used in a number of ways including: electricity generation, heat generation, combined heat and power (CHP), or flare. All farms examined in this casebook using biogas to generate electricity also used the captured heat from the energy generation, at a minimum, to heat the digester itself. Many also used, or planned to use, the captured heat for other applications such as water heat, heating of facilities, and drying solids. Some equipment types and applications used by case study farms are listed in the following table.

Biogas Applications

Farm Name	Carm NameBiogasEquipmentUse				Bedding Type
Construction		1	1		
Herrema Dairy	CHP	350kW Hess engine generator (x2)	V Hess engine generator (x2) digester, hot water, biosolids drying		
New Horizons Dairy	СНР	150kW Caterpillar 3406 engine generator set (x2) (135kW for biogas)	digester, hot water	rice hulls, soybean hulls, want to use some digested solids	
Northern Plains Dairy	СНР	160kW Caterpillar 3406T engine generator set (x2) (140kW for biogas)	digester, parlor and floor heat	digested solids	
Startup					
Crawford Farm	boiler	undisclosed	digester, hot water, buildings	not applicable	
Double S Dairy	СНР	200kW Hess engine generator set	digester, hot water, absorption refrigeration, holding area and freestall barn	want to use digested solids, but now using sawdust/ digested solids mix	
Futura Dairy	СНР	140kW Hess engine generator set (synchronous)	digester, hot water	planned digested solids, now rice hulls and composted digested solids	
Northeast IA CC Farm	boiler	undisclosed	digester, dairy center, floor heat, hot water	wood shavings	
Stencil Farm	CHP	140kW Caterpillar engine generator setdigester, milking parlor, shop and office		digested solids	
Tinedale Farms	CHP	375kW Waukesha engine generator set (x2)			
Top Deck Holsteins	CHP	100kW Waukesha engine generator set, 30kW Capstone microturbine	digester, milking parlors, hot water, floor heat	rice hulls, plan to use digested solids	
Wholesome Dairy	СНР	508kW Deutz engine generator set (synchronous)	digester, dairy, manure solids drying	rice hulls and digested solids, eventually all digested solids	
Operational				8	
Apex Pork	boiler	Burnham	digester	not applicable	
Baldwin Dairy	flare	Ŭ		sand (have separation system that drops out 98%)	
Bell Farms	CHP	80kW Caterpillar 3306 engine generator set (70kW for biogas)	digester	not applicable	
Emerald Dairy	flare	not applicable	not applicable	wood shavings	
Fairgrove Farms	CHP	85kW Caterpillar engine generator set (70kW for biogas)	digester	digested solids	
Gordondale Farms	СНР	150kW Caterpillar 3406 engine generator set (135kW for biogas),	digester, dairy parlor, holding area, offices, engine room, absorption refrigeration (planned)	digested solids	
Haubenschild Farms	CHP	150kW Caterpillar 3406 engine generator set (135kW for biogas)	set (135kW for biogas) alleyway, reserve hot water		
Maple Leaf Farms	CHP	200kW Hess engine generator set	digester, offices, lab, utility building	pine shavings	

Energy generation equipment was predominantly of the engine generator set type, although some smaller operations used boilers, and one dairy also used a microturbine. All but two of the engines were induction types (i.e. derive their phase, frequency and voltage from the utility).

Several bedding options were used for these dairy operations. The majority of the dairy operations studied either use or plan to use digested solids as bedding for their cows. In some instances, farmers found they needed to further process their digested solids with composting to lower bacteria levels, or mix them with other bedding to lower the moisture levels. Digested solids were sometimes used in combination with rice or soybean hulls or sawdust.

The following table lists some scaled output and cost figures. These numbers should be considered rough estimates of systems' potential. The cost numbers for the "under construction" group are projections. Several of the operational and startup systems had only estimates of costs as well. Installed capacity statistics are based on the amount of electricity the installed equipment could physically generate, and are not scaled to match the farmers' intended operating parameters (e.g., herd size, amount of manure they intend to send to the digester).

Cost and Installed Capacity Comparisons

Farm	Cubic Feet Biogas per day/Head	Cost/Head at Facility Capacity	Cost/AU ^b at Facility Capacity	KW Installed Capacity	Head per KW	AU ^b per KW	Cost per KW
Construction							
Herrema Dairy	0	not available	not available	700	5.4	7.5	not available
New Horizons Dairy	78	\$500	\$357	270	7.4	10.4	\$3,704
Northern Plains Dairy	50	\$500	\$357	280	10.7	15.0	\$5,357
Startup							
Crawford Farm	15	\$103	\$258	not applicable	not applicable	not applicable	not applicable
Double S Dairy ^a	0	\$500	\$357	200	5.0	7.0	\$2,500
Futura Dairy	0	\$409	\$292	140	5.4	7.5	\$2,193
Northeast IA CC Farm	42	\$1,875	\$1,339	not applicable	not applicable	not applicable	not applicable
Stencil Farm	70	\$333	\$238	140	8.6	12.0	\$2,857
Tinedale Farms	120	not available	not available	750	3.2	4.5	not available
Top Deck Holsteins	74	\$571	\$408	130	5.4	7.5	\$3,077
Wholesome Dairy	0	\$433	\$309	508	5.9	8.3	\$2,559
Operational							
Apex Pork	4	\$18	\$45	not applicable	not applicable	not applicable	not applicable
Baldwin Dairy ^c	0	\$63	\$45	not applicable	not applicable	not applicable	not applicable
Bell Farms	6	\$115	\$288	70	71.4	28.6	\$8,229
Emerald Dairy [°]	0	\$78	\$55	not applicable	not applicable	not applicable	not applicable
Fairgrove Farms ^d	86	\$760	\$542	70	7.1	10.0	
Gordondale Farms	0	\$650	\$464	135	5.9	8.3	\$3,852
Haubenschild Farms	78	\$394	\$281	135	6.7	9.3	\$2,630
Maple Leaf Farms ^e	0	\$1.6	\$156	200	2,500.0	25.0	\$3,895

a. Double S Dairy cost estimates are for the digester only.

b. Animal Units (AU) are calculated using the following conversion factors (Source Wisconsin Department of Natural Resources), dairy cows = 1.4, swine = 0.4, ducks = 0.01. AU numbers for farms should be viewed as rough approximations of populations.

c. Baldwin and Emerald Dairy cost figures are for the cover and gas collection equipment alone.

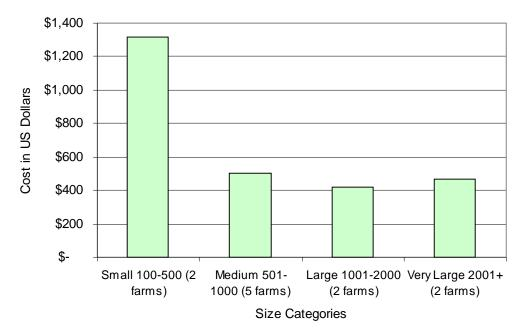
d. Costs for Fairgrove Farms were converted from 1981 to 2000 dollars using the U.S. CPI inflation multiplier (0.528).

e. Maple Leaf Farms digester costs are converted from 1988 dollars to 2000 dollars using the U.S. CPI inflation multiplier (0.687). Energy generation equipment was purchased in 2002 and costs were not modified.

f. Costs and production amounts for systems under construction and in startup are based wholly or partly on estimates and predictions.

The following graph shows the estimated average cost per head by size range for the plug-flow digesters included in this casebook.

Average Cost per Head for Plug-Flow Digesters by Dairy-farm Size



These estimates are based on the design capacity of the installed digesters, not the actual animal population. The digester and energy generation costs for this study for dairy farms with over 500 head averaged between \$400 and \$500 per cow. The two farms in the "small" size category had much higher costs per cow.

Some Complaints and Problems

Not all of the farmers detailed in this casebook had smooth implementation experiences with their digester or energy generation equipment. A brief look at some of the complaints from and difficulties experienced by these early adopters can help others avoid these problems in the future.

One problem experienced by more than one farm was the production of digested solids that were not suitable for use as bedding. In some cases, use of these solids resulted in mastitis and loss of some animals. These farmers then also had the unexpected costs of arranging for alternative bedding with perhaps uncertain effects on the digester. It appears that more comprehensive information on the conditions that must exist before digested solids can be considered usable might avoid this problem in the future.

Another complaint was that the owners incurred higher than expected costs for propane during startup. In some situations, startup (i.e., the actual heating of the digester to the target operating temperature) took longer than anticipated. These experiences should help developers provide realistic estimations of the needed startup periods so that farmers' expectations are not overly optimistic.

A number of digester owners have experienced problems with their digesters when treating their herds with mineral foot baths. Bacteria populations and biogas production dropped significantly

when the mineral solutions were dumped in with the other residues going into the digester. This most often occurred when the parties managing the foot care and those managing the digester did not communicate. Including as little as one pan of mineral solution in digester inputs can cause a 75 percent drop in biogas production, and require a recovery period thereafter.² These treatment baths must be excluded from the digester inputs and disposed of elsewhere.

Finally, some operations have had difficulty with operational digesters when the farm was sold or when they went through a management change. In these situations, the new owners or managers must go through a learning period or seek outside help to understand the requirements for care and maintenance of the anaerobic digester and energy generation equipment.

Successful implementation of an AD system often requires major changes in operation and management of the farm. Some systems are installed with the intention of accommodating lesser changes, but the most successful implementations are when the farm makes all necessary adjustments so its practices are consistent with good digester operation. Dennis Haubenschild of Haubenschild Farms said that to be successful, use of a digester "...has to be part of an overall plan for managing manure." Kyle Gordon of Gordondale Farms suggested that the farm must agree to make "...all necessary changes in operation" such as switching from sand bedding and using water conservation measures "...so that the system will work right." David Pueschel of Fairgrove Farms said "You have to think of the digester as a big stomach that needs to be fed twice a day." These three are examples of farmers who made significant changes to their operations and have successful AD systems.

² Bill Johnson, Alliant Energy, Inc., personal communication, June 2002.

CHAPTER 3

CASE STUDIES

Summary Table

r

he following tables list the case studies included in this casebook sorted by their stage of development. The case studies are included in their entirety in this section.

Digesters Under Construction

Farm Name	Digester Type	Farm Type	State	Projected Startup Date	Designer
Herrema Dairy	plug flow (x2)	dairy	IN	August 2002	GHD, Inc.
New Horizons Dairy	plug flow (x2)	dairy	IL	August 2002	RCM Digesters, Inc.
Northern Plains Dairy	plug flow	dairy	MN	November 2002	RCM Digesters, Inc.

Digesters in Startup

Farm Name	Digester Type	Farm Type	State	Startup Date	Designer
Crawford Farm	ASBR	swine finishing	IA	first May 1999,	Shih Wu Sung and Fox
				second June 2002	Engineering
Double S Dairy	plug flow	dairy	WI	March 2002	GHD, Inc.
Futura Dairy	plug flow	dairy	IA	March 2002	GHD, Inc.
Northeast IA CC Farm	plug flow	dairy	IA	first April 2001,	IA County Extension
				second May 2002	
Stencil Farm	plug flow	dairy	WI	January 2002	RCM Digesters, Inc.
Tinedale Farms	TPAD	dairy	WI	first June 2001,	Ag Environmental Solutions
				second 2002	
Top Deck Holsteins	plug flow	dairy	IA	first January 2002,	IA County Extension, AGRIN,
				second May 2002	LLP
Wholesome Dairy	plug flow (x2)	dairy	WI	April 2002	GHD, Inc., Tiry Engineering
					did concrete

Operational Digesters

Farm Name	Digester Type	Farm Type	State	Date Operational	Designer
Apex Pork	complete mix	swine finishing	IL	June 1998, January 1999	RCM Digesters, Inc.
Baldwin Dairy	covered lagoon	dairy	WI	1998	Tiry Engineering
Bell Farms	complete mix	swine farrow and gestation	IA	September 1999	RCM Digesters, Inc.
Emerald Dairy	covered lagoon	dairy	WI	1999	Tiry Engineering
Fairgrove Farms	plug flow	dairy	MI	January 1981	AGRIN LLC, Perennial Energy
Gordondale Farms	plug flow	dairy	WI	April 2002	GHD, Inc.
Haubenschild Farms	plug flow	dairy	MN	September 1999	RCM Digesters, Inc.
Maple Leaf Farms	complete mix	duck	WI	1988	Applied Technologies, Inc.

Digesters Under Construction

Herrema Dairy

combined phase, mesophilic, plug-flow loop gas mixing, fixed cover Herrema Dairy (formerly Boss Dairy) is a new dairy being built in Fair Oaks, Indiana, which began construction in March 2002. The dairy and digester are being built at the same time. They plan to gradually populate it with between 3,500 and 4,000 cows.

<u>Digester.</u> They are installing two mixed, heated, plug-flow loop digesters, side-by-side. The target operating temperature is 100°F. They plan to use pumped-in biogas to do the mixing and return activated sludge (RAS) into the digesters. They expect to feed between 115,000 and 132,000 gpd of manure to the digesters at a solids content of about ten percent. The digesters' status as of May 2002 was under construction. GHD, Inc. designed these digesters.



<u>Biogas Use.</u> The biogas will fuel two Hess 350kW engine generator sets, and they expect to consistently produce between 500 and 600 kW total. Waste heat will be used for the digester, hot water, and to help dry the manure solids.

<u>Revenues/Savings</u>. Estimates of revenues or savings for this system were not available.

Cost Estimates. Cost projections for this system were not available.

Information Sources. Derrick Herrema, Herrema Dairy Steve Dvorak, GHD, Inc.

New Horizons Dairy

combined phase, mesophilic, plug-flow, flexible cover New Horizons Dairy (formerly Inwood Dairy) of Elmwood, Illinois, is a new dairy that began construction in May 2002. The dairy and digester are being built at the same time. The farm is expected to house 2,000 head by September 2002.

<u>Digester.</u> The owners chose to install two heated plug-flow digesters for manure management. The digesters will share a heated wall, be mostly buried and use flexible covers. They expect to input 40,000 gallons of manure per day at a solids content of about 13 percent, and produce between 140,000 and 170,000 cubic feet per day of biogas. The digesters' status as of May 2002 was under construction. RCM Digesters, Inc. designed these digesters.



<u>Biogas Use.</u> This biogas will fuel 2 Caterpillar 3406 naturally aspirated engine generator sets rated at 150kW each (135kW for biogas). They also plan to use waste heat for digester heating and for hot water.

<u>Revenues/Savings</u>. Predicted annual savings include \$7,000 in propane replacement (at an assumed price of \$0.75/gal), \$110,000 replacement of farm electricity purchases, \$6,000 in sales of excess electricity, \$64,000 in digested solids sales and methane credits totaling \$16,000 (at \$1.50/ton CO2 equivalent). Total gross revenue and savings are predicted to be approximately \$203,000. Other costs associated with annual operation and maintenance are not currently available.

<u>Cost Estimates.</u> The projected cost for this system (digester and energy generation) is approximately \$1 million. A grant from the Illinois Department of Commerce and Community Affairs Renewable Energy Resources Program for \$339,060 was used to help fund this project.

Information Sources. Jeff Trapp, Inwood Dairy Mark Moser, RCM Digesters, Inc. Terry Feldmann, Feldmann & Associates

Northern Plains Dairy

combined phase, mesophilic, plug-flow, flexible cover Northern Plains Dairy is a new dairy being built in St. Peter, Minnesota, which began construction in May 2002. The dairy and digester are being built at the same time. They plan to populate the dairy with 3,000 Jersey cows.

<u>Digester.</u> The owners are installing a heated plug-flow digester with a flexible top. They expect to feed the digester around 60,000 gpd of manure at a solids content of about 13 percent. As of May 2002, the digester was under construction. RCM Digesters, Inc. designed this digester.



<u>Biogas Use.</u> The biogas will fuel two Caterpillar 3406T engine generator sets rated at 160kW (~140kW for biogas). They expect to consistently produce 280kW of electricity. Heat from the engines will be used to heat the digester and for parlor and floor heat.

Revenues/Savings. Estimates of revenues or savings from the system were not available.

Cost Estimates. The projected cost for this system is about \$1,500,000.

Information Sources. Mark Moser, RCM Digesters, Inc.

Digesters in Startup

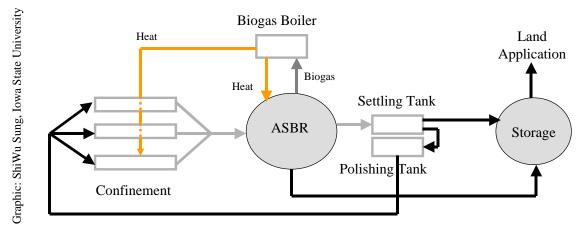
Crawford Farm

two phase, mesophilic, ASBR, flexible cover Crawford Farm is a swine finishing operation in Nevada, Iowa. They have a capacity for a herd size of 3,000 but tend to operate at around 2,800 head, managed all-in, all-out. This herd generates just under 15,000 gpd of manure that is combined with an equivalent amount of process water resulting in a loading to the digester of about 29,000 gpd. Manure falls through the slatted floor of the confinement facilities into a shallow pool of recycled water



(digestate). This treated water is used to carry the solids and make them pumpable. Manure is collected using a pull plug and a scraper system. The raw manure as fed into the digester with the recycled water has been sampled at about two percent solids.

<u>Digester.</u> Dr. Shih Wu Sung of Iowa State University and Fox Engineering have designed an anaerobic sequencing batch reactor (ASBR) to digest the manure. Manure is batch fed and batch decanted within the digester, which differentiates it from other ASBR systems. An inflatable cover on the 50 foot diameter cylindrical tank collects the biogas. The figure below is a flow diagram of the system.



The digester volume is about 165,000 gallons, and it is designed for a hydraulic residence time (HRT) of about 15 days. Each batch flows into the 25,000 gallon settling tank after the digester, where for 30 minutes the heavier solids settle out. Then the upper, somewhat clarified, portion of the batch is sent to a polishing tank for a 15-minute aeration to strip off the ammonia and correct the pH. The digestate is then fed back to the under-floor of the confinement area to be re-used as a medium for the raw manure. Because the liquid digestate is added to the system along with raw manure, this provides some bacteria recycling. The bottom portion of the batch in the settling tank is then stored in a lagoon until it can be land-applied.

The ASBR is designed to operate in the mesophilic range, at a temperature of at least 81° F or 27° C, with an optimum temperature of about 86° F or 30° C.

<u>Outputs and Uses.</u> When running in steady state (in the Summer 1999) the digester was producing between 40,000 and 45,000 cfd of biogas with a methane content of about 74 percent. The biogas from the digester fuels a biogas boiler that provides heat for the digester, and will also heat water and some buildings. When biogas builds up excess pressure, it is flared until an acceptable pressure level is reached.

<u>Maintenance Needs.</u> The digester, as of May 2002, requires a minimum of 1.5 person-hours per day to operate. The scraper system is not automated, and therefore requires manual operation. Long-term maintenance needs are not known.

<u>Project History.</u> They have had numerous problems. They had difficulty finding suitable experienced contractors in a timely manner. They experimented with different loading levels, and overfed it initially. They ordered a pre-cast concrete tank, which was not originally designed for this purpose, with an inflatable top. Pressure from snow and wind caused the tank wall to crack in winter 1999. They then poured a concrete ring around the new wall, and buried and bermed it up to give it more support. They also experienced a lightning strike that fried the control panel and the replacement panel failed to operate correctly. They also lost a transformer during a brownout. Because of these electrical problems, they need to run the digester manually when it was designed to be automated. As of May 2002, they were no longer feeding the digester and were awaiting a part.

<u>System Costs.</u> The estimated total cost for this system was \$290,000. They had predicted the costs to be about \$215,500, but experienced unexpected costs of around \$79,500. They also received \$30,000 from the Iowa DNR for research of the ASBR system (not included in the total cost figure). During the winter of 1998-99, they also had to spend around \$4,000 on propane (at \$0.83/gal propane) costs to heat the digester up to a temperature where methanogenic activity could occur. This will likely be lower in the next startup in summer 2002. They have seen an increase in their electric bill of about \$240 per month to run the pumps and agitators for the digester.

<u>Revenues and Other Benefits.</u> The digester system has greatly reduced odor from the storage tank and since they inject the manure, the odor for neighbors is also reduced. They took odor measurements using a dilution test and found a 78.5 percent reduction in odor from raw manure to digestate. The owner also expects to produce propylene glycol and offset some water heating costs. Dollar amounts of revenues or savings are not available.

<u>Lessons and Comments.</u> The owner said that if they do another digester like this, they need to make it more self-sufficient. The system, as set up now, requires too much time and effort to operate. He also felt that simplifying the system would make it easier to work with. The owner and designer/researcher both stressed the importance of hiring contractors who have experience in this area.

Information Source. Steve Crawford, Crawford Farms Shih Wu Sung, Iowa State University

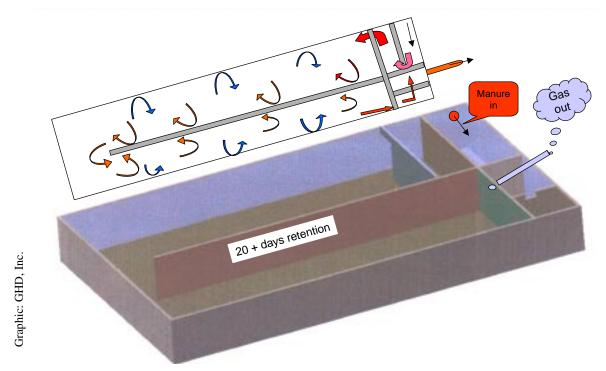
Double S Dairy

combined phase, mesophilic, plug-flow loop gas mixing, fixed cover Double S Dairy is a dairy operation in Markesan, Wisconsin. As of May 2002, they were milking approximately 700 cows, and had about 730 total feeding the digester. They are planning to expand to about 1,000 cows and have chosen a digester size based on that number. They had an existing dairy, and have recently expanded adding a second larger barn. They use flush collection and recycle the water before the digester. They had been using sand bedding, but when they decided to add a digester, they switched to three quarters digested solids with one quarter sawdust to make it drier. They expect to load nearly 30 gpd manure per cow for a current load of



about 21,000 gpd (and up to 30,000 gpd when at 1,000 cows). They use a screw press for solids separation post digestion. The solids percentage in the influent was not known.

<u>Digester.</u> GHD, Inc. designed a heated, mixed, plug-flow loop digester for the farm. The digester has a fixed cover, and combines the digestion phases within the loop including settling. The figure below shows a general design for a plug-flow loop digester.



The system is designed for a HRT of about 20 days. This system returns activated sludge (RAS) into the digester, recycling some bacteria. The solids retention time (SRT) is estimated to be 25-30 days. It also feeds biogas back into the plug at the bottom to provide some non-mechanical mixing as the gas rises through the plug. The target operating temperature is 100°F.

The total digester volume is about 600,000 gallons. Its dimensions are approximately 60 feet by 107 feet by 14 feet.

Outputs and Uses.

Predicted biogas outputs were not available. The biogas will fuel a Hess 200kW induction engine generator set (pictured at right). Alliant Energy owns the generation equipment. They predict that the system will produce between 1.2 and 1.6 million kWh of electricity per year. They will also use recovered heat for the digester. water heating, absorption refrigeration system, holding area and the freestall barn. They hope



to use digested solids for bedding, but have not yet been able to do so.

Maintenance Needs. The maintenance needs of this system were not yet known.

<u>Project History.</u> The digester was built at the same time as the dairy addition: between October 2001 and February 2002. They started feeding the digester manure in March 2002 and were able to start running the engine on biogas in May 2002. As of May 2002 they were still in startup mode (i.e., biogas production had not yet stabilized).

They have had problems on a number of fronts and feel disorganization and lack of communication among the parties involved was significant. First, they completed the digester but the cover had not been ordered yet, causing a delay in the startup. They switched from sand bedding when the digester was installed, and had been counting on use of solids to help defray digester costs. Because of the delay in startup, they had to buy bedding until solids were produced, incurring higher than expected costs for bedding. The first batches of solids used had high bacteria counts and caused mastitis resulting in the loss of some cows. As of June 2002, they were still not getting the predicted amounts of solids. They have been paying for propane also to heat the digester for some time. In addition, they experienced some engine/generator failures each requiring a replacement part and a wait for the order. Biogas production has risen recently now that they are approaching their target operating temperature. As of June 2002, they were running the generator at a steady 160 kW, at an operating temperature of about 90° F and still climbing.

As of June 2002, they did not yet have a utility contract but expected to agree to terms with Alliant Energy in which they sell the biogas to the utility based on measurements from gas meters on both the engine and the flare.

<u>System Costs.</u> The costs associated with the digester are estimated to approach \$500,000 (they have not all been incurred or tallied yet). The project was originally budgeted to be about \$391,000. Some of the unexpected costs, include: bedding, propane and animal loss due to mastitis. Costs associated with the energy generation portions of the system, which are owned by the utility, were not available. Many of their costs such as delays in their operations and increased management attention needed are not easily quantifiable. Routine operation and maintenance costs were not yet available.

<u>Revenues and Other Benefits.</u> Revenues and other benefits were not yet known. They predict that at 1,000 cows they will be able to produce between 1.2 and 1.6 million kWh per year. They hope to save on bedding costs by using digested solids, but are not yet sure what that amount will be.

<u>Lessons and Comments.</u> The owners are not sure at this point whether they would recommend this type of system to colleagues. They still have not seen it fully operational, and the delays have caused them much inconvenience and expense.

Information Sources.

Dan Smits, Double S Dairy Steve Dvorak, GHD, Inc. Duane Hanusa, Alliant Energy

Futura Dairy

combined phase, mesophilic, plug-flow loop gas mixing, fixed cover

Futura Dairy is a dairy operation in Central City, Iowa. They had 420 cows (their current capacity) as of June, 2002, with plans to possibly expand to 1,100 at some time in the future. They use a scrape method of manure collection. They use rice hulls and composted digested solids for bedding. They were feeding approximately 8,000 gallons of manure per day into the digester (4,000 twice per day). They use a Vincent screw press separator



to separate out solids post digestion. The owners were uncertain what the percent solids was in the influent.

<u>Digester.</u> Designed by GHD, Inc., the Futura Farm digester is a mixed, heated, plug-flow loop design in which the biogas is fed back into the digester at the bottom to provide some non-mechanical mixing (see the schematic in the Double S Dairy profile). The digester has a fixed cover and RAS. Its approximate dimensions are 56'W x 60'L x 14'D. It combines three phases within the loop, acidogenic, methanogenic and settling. Capacity is about 30 days of production, and digester volume is about 150,000 gallons. The design HRT is 20 days, but it is currently about 25-30 days because of the smaller animal population. The target operating temperature is 100° F.

<u>Outputs and Uses</u>. The amount of biogas being produced as of June 2002 was not known because no gas meter was installed. The intended use for the biogas is to fire a Hess 140 kW synchronous engine generator set (operates independently of the electric utility system). They also plan to capture an unknown amount of waste heat and use it to heat the digester and water.

The owners intended to use digested solids for bedding, but as of June 2002 were composting digested solids and using some for bedding and selling some as compost for landscaping.

Maintenance Needs. No maintenance history is yet available.

<u>Project History.</u> The digester was built while the new dairy was being built from April 2001 to September 2001. They started adding manure in September 2001 but have been operating with a smaller animal population than anticipated. They have had some problems. A leaking tank needed re-sealing and they then found other leaks as well. Their separator has needed several screens replaced. The biosolids they are producing have had high moisture and bacteria counts and some cows got sick. They had to add composting and use a mix of rice hulls and composted digested solids for bedding which was not a planned expense. They have had problems getting the biogas recirculation system (for mixing of the plug) to work.

They are not connected to a utility and have had numerous problems with the generator. The generator problems were related to fluctuating load (the first time they tried it the engine ran out of biogas in 20 minutes – since then they have had it run up to about 35 minutes before running out of gas). They have not yet been able to run the engine consistently because they are not

producing enough biogas. They ordered a special carburetor to allow them to burn a mixture of biogas and LP gas, but as of June 2002, it was still not functional. They think they would probably work with a utility next time to simplify some things.

As of June 2002, the system had not yet stabilized and they were problem solving.

<u>System Costs.</u> The total costs to get the system operational are not certain (it is still in startup mode). Estimated cost of the digester and supporting equipment is about \$132,000 (the same company that built the dairy built the digester). The energy generation equipment (including the synchronous generator and a backup generator) cost about \$163,000. They experienced unexpected costs which included having to buy a year's worth of propane at a cost of about \$40,000, and bedding costs are about \$8,000 per month. They also had to replace all the pumps and several torn separator screens, as well as add composting.

Revenues and Other Benefits. Revenues and other benefits were not yet available.

<u>Lessons and Comments.</u> The owners feel the concept of anaerobic digestion is "great" but they have not yet seen the benefits. They think there is a lot of new technology involved and are not sure whether they are doing something wrong or what is causing their problems. They feel they were not given enough information on what was needed to properly run the digester, and feel ill equipped to address the problems they are having. They have continued to put money and effort into the system but have yet to see any return.

They would probably choose to work with a utility and use an induction generator if they were to do it again. They have found that their energy demands for the farm are higher than they anticipated and they overestimated the efficiency of the generator.

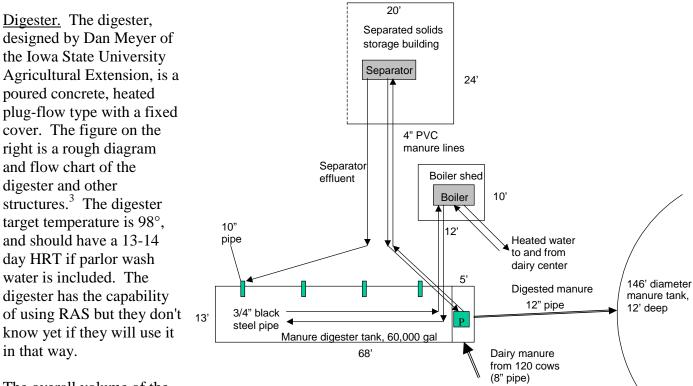
Information Sources.	Steve Covington, Futura Dairy
	Mike Gregorika, Futura Dairy
	Steve Dvorak, GHD, Inc.

Northeast Iowa Community College Dairy Farm

combined phase, mesophilic, plug-flow, fixed cover The Northeast Iowa Community College Dairy Farm is an applied research facility located in Calmar, Iowa. The dairy farm has a total population of 170 cows with about 155 milking. However, only about 100-120 cows feed the digester (50-60 cows are housed at different location). They are currently producing an estimated 40 gallons per cow per day in influent. They are considering diverting the parlor wash water to drop this amount to about 26



gallons per cow per day. These two options amount to about 4,400 gpd or 2,860 gpd fed to the digester under each practice. They are using wood shavings for bedding and the overall solids content of the influent is unknown. They installed a Vincent screw press solids separator before the digester. Separated solids are sent to a separate storage building where they are composted with an under-floor forced air assist system.



The overall volume of the digaster is 60,000 gellops

digester is 60,000 gallons. The approximate size of the digester is 13'W x 68'L x 10'D.

<u>Biogas Use and Other Outputs.</u> During the first startup they were briefly producing 42 f^3 per cow per day of biogas, but expect that to be lower because of the solids removal before the digester. The biogas produced will fire a 150,000 Btu/hr rated boiler, with expected output of about 120,000 Btu/hr with biogas. They have two exhaust chimneys. The heat from the boiler

 $^{^{3}}$ This figure is adapted from information provided by Dan Meyer, ISU Agricultural Extension. It is not drawn to scale.

will be used for the digester first, then dairy center, floor heat and hot water. They need 6,200 ft² of floor heat. Solids are field applied unless composting is used.

<u>Maintenance Needs.</u> They had to clean out the digester once because of a large mat of solids at the top. Routine maintenance information was not yet available.

<u>Project History.</u> It was built over the period from August 2000 through October 2000, and a boiler was added in March 2001. The first startup period was April 2001 and a second startup was in May 2002. As of June 2002, the system was still in startup mode.

When they first started feeding the digester they had the solids separation after the digester. They soon developed problems with the solids floating to the top in the digester to form a crust. The plug then did not flow properly and they needed to clean it out. They then switched the separator to before the digester and started composting the solids in a separate building with underfloor forced air assist. They also had a problem with freezing in the initial plumbing setup, which was not buried deep enough, and had some 90° corners that impeded flow. They now think the pipes should be greater than 1 foot below the ground if buried. The plumbing was moved to be above ground and is gravity flow. The solids separator screen broke after three days of use. Then they had plug blowouts due to solids problems. As of June 2002 they were filling the tank again but the solids separator was still not working.

<u>System Costs.</u> The cost for the digester and system at last estimate was in the range of \$200,000 to \$225,000.

Revenues and Other Benefits. Values of revenues and other benefits were not yet known.

<u>Lessons and Comments.</u> The owners are hoping the technology works. They would like to get manure solids to compost so they can use them for bedding. The designer says farmers installing digesters should expect some downtime.

Information Sources. Mike Koester, NEICC Dan Meyer, Iowa State University, Fayette County Extension

Stencil Farm

combined phase, mesophilic, plug-flow, flexible cover

Stencil Farm is a dairy operation in Denmark, Wisconsin. As of May 2002, they had around 850 head, but had a digester built for a planned expansion to 1,200 head. They have several barns and collect manure primarily through scraping with a skid steer. They are using recycled solids for bedding. They decided to install a digester to eliminate odor and provide better fertilizer. The amount of daily manure loaded into the digester was not available. They are using solids separation after digestion with a Fan brand screw press separator.



Digester. They installed a heated plug-flow digester with a flexible

Photo: RCM Digesters, Inc.

cover designed by RCM Digesters, Inc. With a target operating temperature of about 100° F,

the digester (pictured at right) has a storage capacity of about 20 days for 1,200 cows, and is currently running about 22-23 days HRT. They are shooting for a solids percentage of between 9-12 percent for the inputs, and are currently around 9-10 percent. The volume of the digester was unavailable. The dimensions of the digester are approximately 40'W x 110'L x 16'D.

Biogas Use and Other Outputs. The digester is predicted to produce about 72,000 cfd of





biogas at about a 60 percent methane content. The produced biogas is fueling a 140kW Caterpillar induction engine generator system (pictured at left). They have a contract with Wisconsin Public Service Corporation (WPS) to sell the electricity at an undisclosed tariffed rate. They do net metering, and produced electricity is used on farm with the remainder sold to WPS. Amounts of electricity production and savings thus far were not available. It is not

known whether the owner was charged for any system upgrades. Recovered heat is used to heat the digester, the milking parlor, shop and office.

They expect to continue using digested solids for bedding. Digestate is land applied.

Maintenance Needs. Information on maintenance needs was not available.

<u>Project History.</u> The digester was built between June 2001 and January 2002 with the owner acting as the general contractor. As of May 2002 biogas output had not yet stabilized, and was therefore in startup mode.⁴ Further details on project history were not available.

System Costs. The total cost of the system is estimated to be between \$400,000 and \$500,000.

<u>Revenues and Other Benefits.</u> They have experienced a significant odor reduction. They expect cost savings from use of biosolids for bedding and sales of electricity. Other information on expected revenues and benefits was not available.

Lessons and Comments. Lessons and comments were not available.

Information Sources. Mark Moser, RCM Digesters, Inc. Dick Hauser, Neptune Enterprises John Christiano, Wisconsin Public Service Corporation

⁴ The author received late information that biogas production stabilized in June 2002.

Tinedale Farms

two phase, mesophilic/thermophilic, TPAD (mixed), cover unknown Tinedale Farms is a dairy operation in Kaukauna, Wisconsin. They have around 2,400 cows, consisting of 1,500 milking, 200 dry and 700 steers. They use scrape collection for manure into a central pit, and from there it gravity flows to the digester. As of May 2002, they were producing around 45,000 gpd of manure that was fed to a digester designed to handle as much as 60,000 gpd. They plan to use solids separation with a non-agricultural separator after digestion, and use biosolids for bedding. They also hope to get the solids rated "class A" so they can be used for more things.



<u>Digester</u>. Ag Environmental Solutions designed and built a temperature phased anaerobic digester (TPAD) for Tinedale Farms. The TPAD was retrofitted into a plug flow digester but is described as a kind of complete mix digester. The digester is designed to include a thermophilic phase that heats the manure to approximately 130° F. Then it is cooled through a heat exchanger down to 95-100° F for the mesophilic stage. The thermophilic tank can hold about 300,000 gallons and the mesophilic phases can hold about 600,000 gallons. The digester is fed at a fairly constant rate since cows are milked on the farm 23 hours per day. The target solids content for the digester is 9-10 percent, but they have recently averaged about 8.5 percent. The digester is horseshoe-shaped, and its dimensions are 70'W x 135'L x 16'D. The HRT for the digester is 15 days, but they are currently working at about 20 days due to the smaller loading.

Running as mesophilic only, the digester was producing biogas at a rate of 100-115 cfm, and they expect it to produce around 200 cfm or about 290,000 cfd when running TPAD.

<u>Outputs and Uses.</u> They will use the biogas to fire two 375kW Waukesha low NOx engine generator sets.⁵ The owners expect to sell all the electricity to the utility WE Energies, and use process heat to heat the digester. They may have excess heat but have not yet planned to use it. Details about their contract with the utility were not available. They will use a nonagricultural screw press solids separator to remove digested solids which will then be used for bedding and possibly sold for other uses depending on



whether they get a class A biosolids rating. The digestate will be land spread on about 4,500 acres.

⁵ The photo depicts Tinesdale Farms' two 375kW Caterpillar engine generators. Photo courtesy of Wisconsin Focus on Energy, Pat Meier, Wisconsin Division of Energy PowerPoint presentation to the National Association of State Energy Officials, February 11, 2002.

Maintenance Needs. Maintenance information for the system was not available.

<u>Project History.</u> The digester was built over two construction periods and there was some idle time while changes were made. Its first startup period was June 2001 through September 2001. This went smoothly while they were doing only mesophilic, but upon switching to TPAD (i.e., adding the thermophilic stage) they recognized an equipment problem: their heat exchanger, which was needed to cool down the manure from the thermophilic stage prior to it entering the mesophilic tank, was undersized. Therefore, the manure entering the mesophilic tank was too hot for the microbes. They attempted running as TPAD from October 2001 through December 2001, then had to revert to mesophilic only. As of June 2002 they were operating steadily using mesophilic only, but expected to start thermophilic again with a new larger heat exchanger in July 2002.

System Costs. System cost information was not available.

<u>Revenues and Other Benefits.</u> The owners expect to produce enough electricity "to power 250 homes" when running the TPAD. More precise estimates of expected system output were not available. The system is fully computerized and can be monitored and controlled remotely. They also expect to save costs on bedding by using biosolids and expect revenues from sales of biosolids.

Lessons and Comments. Lessons or comments for this system were not available.

Information Sources. John Katers, University of Wisconsin – Green Bay

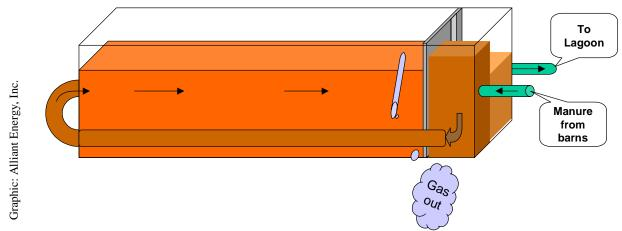
Top Deck Holsteins

combined phase, mesophilic, plug-flow, fixed cover Top Deck Holsteins is a dairy operation in Westgate, Iowa. The farm has a herd of 700 cows that produce approximately 20,000 gpd of manure or about 28 gallons per cow. Manure is collected mostly with automatic scrapers but they are also flushing one barn. The target solids content is eight percent, but they have a range of about seven to 13 percent solids. They use rice hulls and mattresses for bedding. Use of the mattresses keeps need



for other bedding to a minimum. They plan to eventually use digested solids instead of rice hulls. They currently (May 2002) have no solids separator, but plan to add one post-digestion, and also hope to add underfloor forced air assist for drying of solids.

<u>Digester</u>. They installed a heated plug-flow digester, with a preheat tank (that does 78 percent of the heating), designed by Dan Meyer of ISU Agricultural Extension and Ray Crammond of AGRIN, LLC (see illustration below). The digester has a fixed lid and a target operating



temperature of 98° F. They have installed the capability for RAS but have not yet used it. They plan to use a blower to push the biogas to the engine generators and keep up the necessary pressure. The digester can hold a maximum of 14 days of manure production or about 300,000 gallons. The design HRT of 14 days is shorter than the usual 20 days due to the pre-heating tank.

The digester dimensions are approximately 27'W x 124'L x 12'D.

<u>Outputs and Uses.</u> They expect biogas output of about 52,000 cfd with about a 63 percent methane content. The produced biogas will fire two systems: a 100kW Waukesha induction engine generator set, and a 30kW Capstone microturbine. The engine was attached first because the gas delivery system for the microturbine arrived later. They plan to produce electricity and capture waste heat. They have a contract with Alliant Energy in which the utility agrees to pay them an undisclosed amount per month using a scaled rate structure, but not net metering. Their predicted electrical production is about 832,000 kWh/year. The heat will be used to heat the digester, milking parlors, hot water for pipeline washing, parlor cleaning and floor heat in the alley building.

They expect to eventually rely solely on digested solids for bedding. Digestate will be landapplied using injection.

<u>Maintenance Needs.</u> They expect to change the engine oil every 1,000 hours of operation. The other maintenance needs of this system were not available.

<u>Project History.</u> The anaerobic digester was built as part of an expansion for the dairy from October 2000 through March 2002. The digester was initially started at the end of January 2002. As of May 2002 it was going through a new startup.

During the first startup (January 2002) they ran it for 3 weeks but had foaming and manure solids coming up the pipe. They put the engine generator building 40' away from the digester for safety, but now need to add a blower to move the biogas to the engine. They installed some 10" PVC pipes at a 45° angle for emergency access to the digester. They also had to wait for some parts to arrive for the turbine. Detailed history from the owner was not available.

<u>System Costs.</u> The digester and associated equipment costs are estimated to be about \$140,000, and the estimated cost for the energy generation equipment and structures is about \$250,000. The total cost to make the system operational was around \$390,000. Adding a system for separating and composting solids is predicted to cost approximately \$80,000.

<u>Revenues and Other Benefits.</u> Predicted revenues from electricity sales are not available. They are currently paying about \$30,000 per year in bedding costs, which they expect to avoid when digested solids are used.

Lessons and Comments. No lessons or comments from the owner were available.

Information Sources. Dan Meyer, Iowa State University, Fayette County Extension Duane Hanusa, Alliant Energy, Inc.

Wholesome Dairy

combined phase, mesophilic, plug-flow, gas mixing, fixed cover Wholesome Dairy is a dairy operation in Hilbert, Wisconsin. They have 3,000 cows that produce between 60,000 and 66,000 gallons (20-22 gallons per cow) of manure per day. As of early June 2002, they were using rice hulls and recycled solids for bedding, but planned to switch to all recycled solids in mid-June. They have installed an auger-type squeeze separator for post digestion solids separation. The percent solids in the influent was not known. The dairy uses scrape collection with a skid steer to a central pit, where it gravity flows into the digesters.



Digester. Wholesome Dairy installed two mixed, heated plug-flow

digesters that share a common effluent exit point. The designer was GHD, Inc. The digesters are both straight, and are placed end-to-end. The digesters have gas-induced mixing and RAS. The digesters have a capacity of about 25 days, and were operating at about 25 days HRT in June 2002. Each digester is approximately 288'L x 36'W x 15.5'D. The target operating temperature is 100° F.

<u>Outputs and Uses.</u> Volume of biogas output was not available. However, the system was running at about 500kW plus flaring excess gas in June 2002. The methane content was between 52 and 56 percent. The biogas fuels a 508 kW capacity Deutz synchronous (i.e., can operate independent of utility phase) engine generator set. They expect to sell all electricity and use the waste heat for the digester, dairy, and manure solids drying. They were using some digested solids for bedding. Digested effluent is land spread, injected and irrigated.

Maintenance Needs. Routine maintenance needs were not yet known.

<u>Project History.</u> The digester was built at the same time as the dairy over a 9-10 month period starting in spring 2001. They started feeding and heating the digester at the end of April 2002. As of June 2002, it was still in startup mode. They had numerous costly delays mostly related to generator commissioning.

<u>System Costs.</u> They experienced many costs associated with delayed startup. Specific costs associated with this system were not available. The owner estimates the total cost to be approximately \$1.3 million. The owner also paid a portion of utility rewiring costs.

<u>Revenues and Other Benefits.</u> All electricity produced is sold to WPS at an undisclosed rate plus an adder for market value of the renewable energy credits. They do not yet have estimates of savings from bedding replacement and waste heat use.

<u>Lessons and Comments.</u> They have felt the project was a serious financial and management drain, and would not go through it again. As of June 2002, the owners had yet to see a significant period of full operation, and therefore had seen insufficient benefits to justify the costs they incurred.

Information Sources. Kenn Buelow, Wholesome Dairy Steve Dvorak, GHD, Inc. John Christiano, Wisconsin Public Service Corporation

Operational Digesters

Apex Pork

combined phase, mesophilic, complete mix lagoon, bank-buried floating cover Apex Pork is a swine finishing facility in Rio, Illinois. The herd size is typically around 8,300 head. The daily volume of manure produced is unknown. The facility has recently changed to an all-in all-out management strategy resulting in variable amount of manure produced that can be collected. They use a pull plug collection method (when all-in). The percent solids of the manure was not known. The farm applies about 4 million gallons of manure per year to their fields.

<u>Digester</u>. RCM Digesters, Inc., designed a heated, covered, mixed earthen lagoon as an odor control system for Apex (pictured below). This complete mix digester has a bank-buried, insulated floating cover to keep out rain and oxygen,

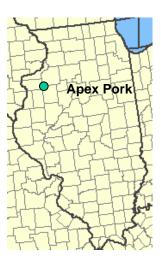
and collect biogas. The digester has a volume of approximately 800,000 gallons, and can hold between 18-20 days worth of manure production. The digester's dimensions are 120' x 160' x 16'D. The digester is heated using a heat rack made out of 3" black steel pipe.

<u>Outputs and Uses.</u> Recent biogas production levels are unknown because the gas meter broke and was

not yet replaced. However, in mid-summer 1998, the digester was producing 36,000 cfd (prior to all-in all-out management). The biogas is used to run a Burnham boiler (pictured below) that serves the sole purpose of heating the digester. Excess biogas is flared. Digestate is land spread on croplands with a corn and soybean rotation.

<u>Maintenance Needs.</u> The system requires about 10 minutes per day of maintenance at an annual cost of less than \$1,000. They must make sure the boiler is burning at a high enough temperature to avoid condensation that causes corrosion.

<u>Project History.</u> The digester went through two startups, both of which took about 30 days of using propane heat before the boiler could run on biogas. The first startup was in May 1998. The second startup followed storm damage to the cover in summer 1998. They changed covers (i.e., put in a bank-buried, insulated floating cover), and switched to all-in all-out management after that. The second startup began in December 1998.





Since then, the digester has been subjected to fluctuating loads due to the management style. They let it go dormant during slow periods, they then start it back up as needed. They have been able to restart the digester each time without incident.

Early on, they were having problems with condensation in the boiler because they were running it at too low a temperature. They have since changed the design a little and put in a secondary loop and an additional circulating pump. If the boiler operates below 140°F,



it will stop sending hot water to the digester for a while until the temperature reaches 140°F again. As of June 2002, the system was operating normally given the inputs.

<u>System Costs.</u> The digester itself cost about \$66,700, and the boiler and gas handling equipment cost about \$85,600, for a total cost (including changes) of about \$152,300.

<u>Revenues and Other Benefits.</u> The digester was installed as an odor control measure. The owners had received some complaints from neighbors, which have stopped since installation. The US EPA approved of the digester. The owners also feel their stress levels are lower and their neighbor relations have improved.

<u>Lessons and Comments.</u> The owners have had odor complaints and the EPA became involved. They took this aggressive step to take care of the odor problems. Both the EPA and their neighbors liked the concept. Installation stopped the complaints. While the costs may seem high for purely an odor control measure, the owners feel it was money well spent.

Information Sources. Glenn Saline, Apex Pork Mark Moser, RCM Digesters, Inc.

Baldwin and Emerald Dairies

combined phase, psychrophilic, covered lagoon, bank-buried poly cover The Baldwin and Emerald dairies, located in north-western Wisconsin are profiled together because they are owned by the same people and are very similar. The owner decided to install covered lagoons to control odors from the dairies' manure storage facilities. The herd sizes for Baldwin and Emerald dairies are 1,100 and 1,600, respectively. They estimate about 25 gallons of manure per cow per day (including parlor wash water) is generated and scraped raw to the lagoons. Emerald uses wood shavings for bedding, and Baldwin uses sand (they have a sand separator that takes about 98 percent out).



They estimate that the inputs to Emerald lagoon have about six percent solids. The solids content of inputs to the Baldwin lagoon are unknown. They currently do not employ solids separation, but may explore that option to reduce volume.

Digester. The owner chose to install two covered lagoons, designed by Tiry Engineering, to control odor from stored manure and keep precipitation out. The digester also generates biogas, with seasonal variations in gas content, and reduces





volatile solids. The Baldwin lagoon, constructed in 1998, is clay-lined. The Emerald lagoon, constructed in 1999, is poly-lined. The Emerald lagoon is 208' x 900', and the **Baldwin** dimensions were unavailable. The above picture shows the Emerald lagoon under construction. The picture on the left shows the Emerald cover and gas collection pipe. The

lagoons are not currently heated or mixed. The Baldwin lagoon can hold about 7 months of manure production and the Emerald can hold about 12 months of production. Manure is stored and field applied in the spring and fall each year.

<u>Biogas Use and Other Outputs.</u> They are currently flaring biogas from these lagoons, which is produced year round. The methane content of the gas ranges from 60 percent in the summer to 40 percent in the winter. They have recently started metering it. They are exploring options for using the biogas and may try heating portions of the lagoons to increase biogas production. They are also checking into options for water clarification. The lagoon manure is delivered to the fields for application using a drag hose system instead of tanker trucks. The manure is then injected into the soil reducing odor and risk of runoff. The picture below shows the cover bubbling up with biogas produced during the winter.



Maintenance Needs. Very little maintenance is required.

<u>Project History.</u> The Baldwin lagoon cover was installed in 1998 and the Emerald was installed in 1999. They have had no serious problems with these lagoons.

<u>System Costs.</u> The Baldwin lagoon required a \$70,000 investment for the cover and gas collection equipment. The cost for the Emerald lagoon cover and equipment was \$125,000. The costs for the constructing the lagoons themselves are unknown.

<u>Revenues and Other Benefits.</u> They have reduced the volume of manure to be treated and field applied by excluding precipitation. They are exploring options for further reducing the volume. One possibility is to install solids separation before the lagoon. The main benefit has been a greatly reduced odor for everyone in the neighborhood. They are also getting some volatile solids (VS) reduction through digestion. This means they do not need to agitate the manure in the lagoon prior to pumping it out to the fields, and the manure pumps easier.

<u>Lessons and Comments.</u> The owners feel these covered lagoons are efficient, low cost, low tech solutions to odor problems. They suggest, however, that there may be better long-term solutions.

Information Sources. John Vrieze, Baldwin and Emerald Dairies

Bell Farms

combined phase, mesophilic, complete mix, flexible top Bell Farms (formerly Swine USA) is a swine farrow and gestation facility in Thayer, Iowa. Their typical herd size is 5,000 sows. They produce about 21,000 gpd of manure, of which 16,500 is fed to a digester. The solids content of the manure is variable, but was recently measured at about 0.4%. Manure is collected using a pull plug system.



<u>Digester.</u> Swine USA was an AgSTAR charter farm. RCM Digesters, Inc. was paid with AgSTAR funds to

design a heated complete mix digester, pictured at right. Bell Farms has since purchased the farm and digester. The digester has two agitators and is mixed twice daily. It has a flexible, inflatable vinyl cover. The overall capacity of the digester

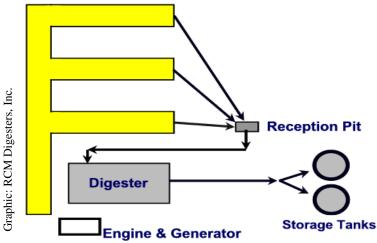


is about 700,000 gallons, and the average HRT is about 20 days. The dimensions of the digester are 70' x 90' x 16'. The target operating temperature is 100° F.

The figure below shows the general layout of the farm buildings and digester (not drawn to scale).

Biogas Use and Other

Outputs. The digester was producing approximately 30,000 cfd at a methane content of about 65 percent before a recent decline in production after a change in ownership and operations. The biogas fuels an 80 kW (rated 75kW for biogas) caterpillar 3306 engine generator set. They have averaged about 1,090 kWh per



day (although lower recently). Their current status regarding utility contract and electricity use or sale is not available. In 2000, they reported annual electricity savings of between \$35,000 and \$46,000.

Waste heat is recovered and is used to heat the digester. Any excess biogas is flared. They have been replacing some commercial fertilizer on neighboring croplands with digestate.

<u>Maintenance Needs.</u> The system requires 2 hours per day for operating the manure collection and digester and engine generator set. They have to manually start the pumps, and monitor temperatures. They change the engine oil every 500 hours.

<u>Project History.</u> The digester was installed, mainly for odor control, as part of the new farm construction starting in 1998. They started filling and heating the digester over a 90-day period from June 1999 through August 1999. The startup was longer than usual because they were still populating the farm with pigs at that time. As of September 1999, they felt they were achieving full biogas yield. They had some problems working out a utility contract and dealing with inconsistencies in intertie requirements.

They had an early engine failure (replaced under warranty at no cost to the owner) and a blown fuse, both resulting in some down time. Given these outages, they estimate that the digester and generation equipment have been operational about 90 percent of the time since installation.

Bell Farms bought the operation in 2001, and is working on management issues that will improve the operation of the digester. Since Bell Farms ownership, the biogas production of the digester has dropped. They are working to increase the solids content through improved water management in the barns, which they feel is the biggest issue with the production decline.

<u>System Costs.</u> While itemized cost information was not available, the overall cost of the project is estimated at \$576,000 based on 50% matching grant formula. EPA's AgSTAR program provided technical assistance and in-kind support. Swine USA also received financial support from Iowa Department of Natural Resources, Iowa Department of Economic Development, and USDA--Natural Resources Conservation Service for approximately half the total cost. Some system costs may be higher due to requirements for study or monitoring of the digester tied to funding sources.

<u>Revenues and Other Benefits.</u> The system has provided electricity-offset savings between \$35,000 and \$46,000 per year. The owners appreciate how effectively the digester controls odors and captures methane. They hope to bring in some revenue by using digestate to replace \$20 to \$50 of commercial fertilizer per acre on neighboring croplands.

<u>Lessons and Comments.</u> The owners recognize their need to control the variability and reduce water content of the digester inputs. They are actively exploring management options to better use their digester.

They suggest that it is best to work with a service dealer (for the energy generation equipment) who is close, or have someone trained to service it nearby because it can require "intense management" at times. They commented that the digester system they have helps add value to an agricultural byproduct.

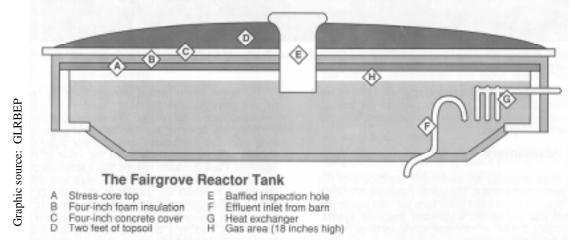
Information Sources.	Mike Erwin, Bell Farms
	Mark Moser, RCM Digesters, Inc.
	Jeff Lorimor, Iowa State University

Fairgrove Farms

combined phase, mesophilic, plug-flow, fixed top Fairgrove Farms is a dairy farm in Sturgis, Michigan. Their herd size is approximately 500 cows, and produces between 8,000 and 9,000 gpd of manure. The owners, John and David Pueschel, have recently sold the herd to another family who are now running the milking operation and leasing the facilities. The Pueschels, however, remain owners of the farm and manage the digester. The solids content of the manure fed to the digester is 13 percent. They use solids separation after digestion with a Vincent screw press separator and they use recycled solids for bedding. Manure is collected using a scraper system.



<u>Digester</u>. Fairgrove Farms hired Perennial Energy to design a buried, heated plug-flow digester (see schematic below). This digester is now one of the oldest functioning anaerobic digesters for animal manure in the United States. The digester dimensions are 120' x 24' x 8' at the edges to 12' in the center (floor is V-shaped). The digester volume is 180,000 gallons or about 18 days



of manure production. The HRT has historically been about 18 days on average, but more recently has risen to 20-21 days. The target operating temperature is 95°F. The picture at right shows an aboveground view of the digester.

<u>Biogas Use and Other Outputs.</u> The digester has historically produced about 40f³/minute of biogas, but has recently been producing about 30f³/minute. The biogas, which has a



methane content of 60 percent, is used to fuel a Caterpillar 3306 85kW engine generator system. The system can generate 70kW using biogas, but requires 40f³/minute of biogas to do so. They have figured out that by adding a little LP gas, they can run the engine wide open, and they

actually earn about \$3 in electricity for every \$1 of LP gas they burn with the biogas. (If they were to run it with 30f³/minute of biogas, they would have to keep it in fast idle and generate 50-55kW.) They estimate that the digester has earned \$130 per day for the last 20 years.

They think the recent drop in biogas production may be due to a change in feed. The cows are being fed more corn and less hay. Some researchers from Purdue



University are studying it and they suspect that the system may require more carbon.

They use recovered heat from the engine to heat the digester. They use recycled solids for bedding (replacing the sand bedding they had used before they installed the digester). The photo above shows the recycled solids, and the photo below shows the solids separator.

Maintenance Needs. The system needs to be manually pumped twice a day which takes about 15-20 minutes for a total estimated cost of about \$1,200 per year (at \$10/hour pay rate). They have had two engines in 20 years (they bought a second one after 10 years so they could switch them out for repairs). They still have the first one. They need to replace the pumps every three years and clean out the digester every 5 years due to sand buildup. They have had to replace the heads on the engines. The engine oil is changed every



1,100 hours of operation. They have been fortunate to have a good mechanic on hand to handle minor problems.

The engines can be run for about 2.5 years (20,000-22,000 hours) but then need an overhaul. They observed that the engines should avoid brass and bronze because they wear out in 1-1.5 years (these are usually used in gauges).

<u>Project History.</u> The digester was installed in 1981 over a period of about 3 months. It required about a one month period for production to stabilize, and requires a similar startup period after each clean-out. In order for the digester to work properly, the owners switched from sand to digested solids for bedding at the start. The owners maintain that it's the digested solids that make the thing work. They need to replace the screens in their solids separator (pictured on the previous page) four times per year, and have modified the separator every year.

The digester has been working non-stop, except for periodic clean-outs, since installation, which amounts to a 98 percent up time. They seeded it originally with municipal treatment plant digestate. During some cold periods they have had to use some LP gas to run the engine and heat the digester, and with the current drop in biogas production are now adding LP gas regularly (see "Biogas Use and Other Outputs" for more information).

Except for the recent drop in production following a change in feed, biogas production has been fairly steady throughout the digester's life.

<u>System Costs.</u> The digester cost about \$150,000 and the energy generation system cost about \$50,000 in 1981. This amounts to approximately \$380,000 in 2000 dollars.

<u>Revenues and Other Benefits.</u> The digester saved Fairgrove Farms electricity costs of an estimated \$130 per day for 20 years. This amounts to over \$900,000 in electricity savings over 20 years or about \$46,000 per year. An estimate of bedding cost savings from using biosolids was not available.

<u>Lessons and Comments.</u> They discovered that if they run their engine hotter than usual, then the hydrogen sulfide (which causes corrosion of engine parts) was not a big factor.

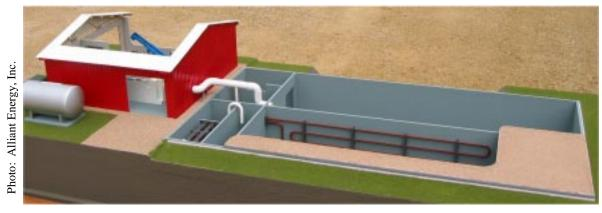
If they had it to do over again they would put in a separate heated settling chamber where the manure has to go over a wall to remove sand before the digester.

Information Sources. David Pueschel, Fairgrove Farms John Pueschel, Fairgrove Farms Ted Landers, Perennial Energy Ray Crammond, AGRIN, LLC

Gordondale Farms

combined phase, mesophilic, plug-flow loop, gas mixing Gordondale Farms is a dairy operation in Nelsonville, Wisconsin. They have a herd of 600 cows that each produce an estimated 30 gallons of manure per day (including parlor wash water) for a total of about 18,000 gallons per day. They use a scrape collection method, and solids separation after digestion with a screw-press type separator. They had a one-time tested solids content of eight percent with a target between 9-10 percent. They use recycled solids for bedding. The manure reception pit is heated and the manure is recirculated to the flume to keep it from freezing in the winter.





Digester. Gordondale Farms installed a mixed heated plug-flow loop digester designed by GHD, Inc. A picture of the model is included above, and an above ground view of the digester is pictured at right. The owners saw an opportunity with the dairy expansion to incorporate the digester, along with water saving measures and manure transport methods, into the new facility. They chose the loop design because the



digester can theoretically be expanded (to accommodate an expansion of the farm) by moving the looped end out farther from the end with all the equipment, the entrance and exit. The digester is mixed through re-introduction of biogas along the bottom of the digester. The upward rising bubbles provide non-mechanical mixing. The cover for the digester is fixed, and they also use RAS. The digester has an HRT of 20 days and an SRT of 25-30 days. The target operating temperature is 100°F. The digester size is 65'W x 108'L x 14'D, and its volume is 650,000 gallons.

<u>Biogas Use and Other Outputs.</u> The biogas fuels a Caterpillar 3406 engine generator set (pictured at right). The set is sold as 150 kW but is rated about 135 kW for biogas. It is an induction generator (phase. frequency and voltage set by the utility). Alliant Energy owns the generation equipment and buys gas from the dairy. The waste heat will be used to heat the digester, dairy parlor, holding area, offices, engine room and possibly the pad for the milk tankers (in winter). They would like to put in an absorption refrigeration unit as well.

They are shooting for biogas output of 6 cows per kWh, but as of June 2002 were producing about 4.5-5 cows per kWh. Alliant put in a gas meter for the engine and one for the flare and pays Gordondale based on kWh generated.



Maintenance Needs. During the short time since

the digester has been operational, maintenance has gone fairly smoothly with no serious problems. Information on routine maintenance required for the digester was not available. Alliant Energy maintains the energy generation equipment.

<u>Project History.</u> The digester was built between October 2000 and November 2001, (the farmer did the concrete pour) at the same time the dairy expanded. They started adding manure in November 2001, and started the generator in January 2002. The system was operational in March 2002. The digester has been producing biogas but the exact amount is unknown because gas meters were not installed until summer. In March and April the generators ran at an estimated average output of 100kW, and in May averaged 108kW, due to some problems with engine overheating that have since been resolved. They expect to be able to operate at around 135kW consistently and flare excess gas.

<u>System Costs.</u> The digester cost between \$280,000 and \$300,000, and the generation equipment is estimated to cost approximately \$242,000 (paid by the Alliant).

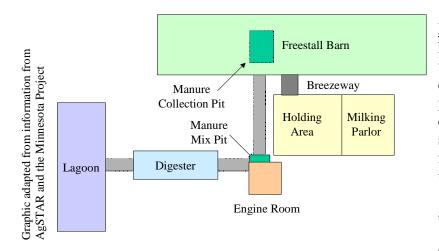
<u>Revenues and Other Benefits.</u> Gordondale gets paid an undisclosed rate for the biogas. They also will be able to save on propane costs by using waste heat from the energy generation, and save on bedding costs by using the digested solids for bedding. The owners said they may switch to mattresses rather than solids for bedding due to outside interest in use of solids for other things. If that market is strong enough, they may also get some revenues from sales of solids. Because some phosphorus adheres to the solids, by separating the solids before land application, they reduce phosphorus loading to surface waters and the amount of trucking of wastes they need to do.

<u>Lessons and Comments.</u> The owners stress you need to have the whole farm involved with the project and working toward making the system a success. Those considering installing a digester need to recognize that it is a long-term commitment. They must agree to make the other necessary changes in operations (such as controlling water use, and not using sand bedding) so that the system will work properly. It's also important to make sure you have a good team (farmer, designer, and utility) to make the project a success. It helps to have a good mechanic who can step in and make adjustments when needed.

<u>Information Sources.</u> Kyle Gordon, Gordondale Farms (presentation at Wisconsin Biogas Symposium, April 2002) Steve Dvorak, GHD, Inc. Duane Hanusa, Alliant Energy

Haubenschild Farms

combined phase, mesophilic, plug-flow, flexible top Haubenschild Farms is a dairy operation in Princeton, Minnesota. They have a herd of 750-850 milking cows and use a scrape method of collection. They produce between 20,000 and 22,000 gallons of manure per day (or about 28g/cow/day). They use shredded newspaper for bedding (about six tons per week) and have a solids content for influent of about 9 to 9.5 percent. They do not use solids separation. As a water conservation measure, they use all wash water at least twice. They have a goal of being as environmentally friendly as possible, and work on sustainable operations over time. The graphic below illustrates the general layout of the farm.



Haubenschild Farms

Digester. They installed a heated plug flow digester using RCM Digesters, Inc. design. The design work was paid for by USEPA AgSTAR contract. The photo below shows the digester with the flexible cover. The digester target operating temperature is 100°F. It has a volume of about 400,000 gallons, and is 150'L x 30'W x 14'D. The design HRT is 20 days, and

they were operating at an HRT of about 21 days as of May 2002. The digester does not use RAS.

Biogas Use and Other Outputs. As of May 2002 the digester was producing nearly 80,000 cfd

of biogas, with a methane content of about 62 percent. The amount of biogas produced is higher than they had predicted for the digester. They think this may be related to the use of shredded newspaper bedding and/or the slightly longer HRT than design. They use 72,000 cfd to fuel a



Caterpillar 3406 150 kW induction engine generator set (photo on next page), and the excess is flared. The owner also adds about 1 gallon of propane per day. They also use the recovered heat to heat the digester, milking parlor, alleyway and they store hot water in a 180 gallon tank

for reserve if the power goes out. Their system is using about 23 ft^3 of biogas per kWh of electricity generated. The digestate is land applied.

<u>Maintenance Needs.</u> They change the spark plugs once per year, and change the engine oil after every 1,000 hours of operation. The engine needs to be overhauled periodically (but as of April 2002 had not yet needed one). They perform routine maintenance and checks of the blower, pipes, flare, pumps and do routine operations which take about 45 minutes per day. The system

has been operational over 98 percent of the time since installation. Dennis Haubenschild thinks the overall labor needed for manure handling is actually lower now than it was before the digester was put in.

<u>Project History.</u> The Haubenschilds originally looked at putting in a digester in the 1970's to make manure more plant available. They built the digester from March 1999 through July 1999, as part of an overall expansion of their



operation. The owners did a lot of the construction themselves. In July 1999, they started warming the manure, and started producing biogas in September of that year. In May 2002, they had 23,700 hours of operation on their engine. Dennis Haubenschild watches the digester closely to make timely adjustments if it strays from recommended operating parameters. They have had two drops in biogas production – both temperature-related. If the temperature goes below 96°F or above 102°F production drops off. They do not pre-heat the manure going in.

The hydrogen sulfide levels in their biogas have been extremely low (in the parts-per-billion range) meaning they have less wear on the engine. They have also benefited from having a supply of essentially free newspapers (they only pay for the hauling), which they shred themselves to use for bedding.

<u>System Costs.</u> The digester and energy generation equipment were predicted to cost \$307,700. The system ended up costing about \$355,000. They built in extra wiring and plumbing for contingencies and experiments, which drove up the price. The Minnesota Department of Agriculture offered them a \$150,000 no-interest loan for the project and that got them started. They became an "AgSTAR Charter Farm" making them eligible for design and operational assistance, which they received at an estimated value of \$40,000. The Minnesota Department of Commerce and the Minnesota Office of Environmental Assistance offered them grants totaling \$87,500 for construction. Haubenschild Farms paid the remaining \$77,500 directly. They estimate maintenance costs of about \$3,700 per year.

<u>Revenues and Other Benefits.</u> They originally sought to recoup their costs mainly through sales of electricity. However, the digestate has enhanced value as a fertilizer over raw manure. They

estimate \$40,000 savings annually by substituting digestate for commercial fertilizer. Under a five-year contract with East Central Energy Cooperative, Haubenschild Farms sells electricity to the utility at a rate of \$0.073/kWh (which changed from \$0.0725/kWh in 2001). For the 12-month period from June 2001 through May 2002 they estimate electricity offset savings of \$37,000, and revenue from electricity sales of \$39,000.

They estimate that use of process heat from the engine is saving them about \$4,000 per year in propane costs. They also have some amount of fuel and time savings from not needing to agitate the manure in the storage area prior to application (the digester has allowed them to stop using a mechanical mixer). Also, the lower odor has given them more flexibility with application of digestate to fields. The cost of one odor-related lawsuit would pay for two digesters.

<u>Lessons and Comments.</u> The use of a digester at a dairy has to be part of the overall plan for managing manure. It is extremely important to first look at water conservation and reduce water use to the extent possible.

They treat the digester like another animal on the farm. They feed it two times per day, and make adjustments if it displays symptoms suggesting it's not working right (they monitor CO2 content in biogas about once a month or if there appears to be a problem).

Information Sources.	Dennis Haubenschild, Haubenschild Farms
	Mark Moser, RCM Digesters, Inc.
	Carl Nelson, The Minnesota Project
	Dick Hauser, Neptune Enterprises
	Ag Innovation News, July 2001 Article

Maple Leaf Farms

combined phase, mesophilic, mechanical mix, fixed top Maple Leaf Farms is a duck operation in Franksville, Wisconsin. They typically have an animal population of about 500,000 ducks. Some farms use pine shavings for bedding but most barns have wire floors and scrapers collect the manure and wash down water. They then pump the scrapings into a large holding tank (2.5 million gallons) before the digester, where input is equalized. They produce about 50,000 gpd of manure with a solids content of about 1-2.5 percent (they were at 1.5 percent at the time of the survey). They use an internally fed roto-drum screen for solids separation prior to digestion. The solids are then composted, and ultimately land applied.



<u>Digester</u>. They installed a mesophilic complete mix digester designed by Applied Technologies, Inc. They have a storage tank before the digester where the grit drops out. Then the effluent goes into the digester (through the side of the mixing chamber) where biosolids are pumped through the heat loop. The digester mixes the manure using low speed mixers. After the digester, the grit or struvite⁶ settles out and the effluent is sent to an activated sludge basin where it is aerated, and then on to the final gravity clarifier. The digester has a six-day design HRT, but was operating at about 5 days as of May 2002.

The digester itself is a cylinder 30' high, and 60' in diameter, with a volume of about 400,000 gallons. It can hold 5 days of production at their current output (when they first built it the digester held seven to ten days of their output). The bottom, walls and cover are all reinforced concrete.

<u>Biogas Use and Other Outputs.</u> The digester produces biogas at a rate of about 40-50 cfm and methane content of about 70 percent. Until early 2002, biogas was flared and they had a separate natural gas-fueled boiler to heat the digester. In early 2002 they added a combined heat and power system and began using waste heat from the engine to heat the digester. They installed a Hess 200 kW generator with a Daiwoo engine. They predict steady generation of about 200kW (based on about a 95 percent up time) for an annual production of about 1.6 million kWh per year. They will use recovered heat for the digester, offices, lab, and utility building.

Separated solids are land applied. Digestate is treated with activated sludge aeration after digestion and spray irrigated.

<u>Maintenance Needs.</u> Their operation and maintenance program for the digester has become "100 percent more effective" with some modifications in materials used and preventative maintenance measures. For example they have minimized the effects of struvite buildup in the digester through regular valve attention. They plan to clean their heat exchanger on a quarterly

⁶ Struvite is a white crystalline substance consisting of magnesium, ammonium and phosphorus in equal molar concentrations (Parsons et al., no date).

basis. The routine maintenance of the digester costs them about \$20,000 per year, and they have a maintenance agreement with Wolter Hydraulics and Generators, which covers the generation equipment for \$0.011 per kWh.

<u>Project History.</u> As odors from their operation became a growing issue due to land development around them, Maple Leaf Farms installed an anaerobic digestion system to minimize the problem. The system was installed in 1988 over a period of about 3 months. They originally had startup problems, in which the microbes died, resulting in effluent that was undigested. In about six months they had it running smoothly. They need to clean it out every 5-8 years, and have done so once so far (they are due for another clean out soon). After their one clean-out, they had it running smoothly again in about a month. The system has been operational since 1988, and the digester has been running 100 percent of the time except for during the clean-out period. They installed a combined heat and power system in 2002 and were able to replace the propane boiler they were using to heat the digester. They ordered a special switch to allow their generator to act as a backup generator for the wastewater treatment plant (i.e., a synchronous generator that could operate independent of the utility if needed). They have spent about six months debugging the energy generation system and figuring out what kind of routine maintenance it needs with their operation.

<u>System Costs.</u> The digester design and installation cost about \$350,000 in 1988 (about \$509,000 in year 2000 dollars). The energy generation system cost \$270,000 in 2002. This included the special transfer switch to allow synchronous generation (\$10,000). They also had purchased a special heat exchanger in anticipation of participating in a microturbine research project. The project then fell through, rendering the heat exchanger marginally useful. They received a \$65,000 grant from the Wisconsin Department of Agriculture, and they will also receive federal tax credit for making electricity from poultry manure.

<u>Revenues and Other Benefits.</u> They have signed a two-year contract with WE Energies for electricity sales. They predict that they will be able to offset electricity costs with savings of about \$60,000 per year (based on a power sales rate of \$0.05/kWh), and add about \$18,000 in revenues from electricity sales. They sell all electricity to WE Energies, but have a net metering agreement where they are paid a higher rate for their net energy sold. Maple Leaf Farms gets a premium of \$0.011 per Kw. This is equal to the maintenance contract cost. They are paid a total of \$0.061/kWh for the electricity generated.

They also predict savings of about \$50,000 per year on propane costs based on a \$0.75/gallon price of propane.

<u>Lessons and Comments.</u> If they were to do it over again, they would probably do more of the engineering and construction work themselves. Installing a digester has allowed them to continue to operate at their current location and be good neighbors as the city grew around them.

Information Sources. Bob Rosdil, Maple Leaf Farms John Kouba, Applied Technologies, Inc.

CHAPTER 4

TABULAR CASE SUMMARIES

This chapter presents the information from the case studies in tabular format. This format allows easier comparison of specific characteristics across all cases. Information is grouped into the following subsets: farm, digester, digester outputs, cost, and digester history.

Farm Name	State	City/Town	Туре	Herd Size	Manure Collection	Daily Manure Treated
CONSTRUCTION						
Herrema Dairy	IN	Fair Oaks	dairy	3,500-4,000 cows	scrape	123,000 gpd* (predicted)
New Horizons Dairy	IL	Elmwood	dairy	1,250 (will be 2,000 in Sept '02)	scrape	40,000 gpd (expected at 2,000 cows)
Northern Plains Dairy	MN	St. Peter	dairy	3,000 Jersey cows	scrape	60,000 gpd (~20 gal/cow/day)
STARTUP					·	
Crawford Farm	IA	Nevada	swine finishing	2,800 head (all in all out)	pull plug, scraper system	29,000 gpd (10.5 gal/sow/day)
Double S Dairy	WI	Markesan	dairy	700 milking cows ~730 feeding (design 1k) digester	flush	21,000 gpd (estimated) (30 gal/cow/day)
Futura Dairy	IA	Central City	dairy	420 cows (design 750)	scrape	10,000 gpd (estimated 25 gal/cow/day)
Northeast IA CC Farm	IA	Calmar	dairy	170, 100-120 cows feed digester	automatic and tractor scrapers	4,400 gpd (~40 gal/cow/day)
Stencil Farm	WI	Denmark	dairy	850 cows (design 1,200)	scrape and skid steer	not available
Tinedale Farms	WI	Kaukauna	dairy	1,800 cows	scrape to pit then gravity flow	45,000 gpd, (designed for 60,000)
Top Deck Holsteins	IA	Westgate	dairy	700 cows	automatic scrapers	20,000gpd
Wholesome Dairy	WI	Hilbert	dairy	3,000 cows (2 digesters)	scrape then gravity flow	66,000gpd (22 gal/cow/day)
OPERATIONAL					•	·
Apex Pork	IL	Rio	swine finishing	8,300 head	pull plug	~11,000 gpd
Baldwin Dairy	WI	Emerald	dairy	1,100 cows	scrape	27,500 gpd
Bell Farms	IA	Thayer	swine farrow & gestation	5,000 sows	pull plug	21,000 g/day (feed 16,500 gal/day)
Emerald Dairy	WI	Emerald	dairy	1,600 cows	scrape	40,000 gpd
Fairgrove Farms	MI	Sturgis	dairy	500 cows	scrape	8,000 to 9,000 gpd, (~ 15 gal/cow/day)
Gordondale Farms	WI	Nelsonville	dairy	600 cows, 800 cow (capacity)	scrape	18,000 gpd
Haubenschild Farms	MN	Princeton	dairy	750-850 milking, ~900 total	scrape	22,000 gpd, (28 gal/cow/day)
Maple Leaf Farms	WI	Franksville	duck	500,000 ducks	scrape dry bedding and wire floor, wash into tank	about 50,000 gpd

Farm Information Subset

* gpd = gallons per day

Digester Information Subset

Farm Name	Phases	Temperature Category	Туре	Cover	Design HRT	Practice HRT
CONSTRUCTION					1	
Herrema Dairy	combined	mesophilic	plug flow loop (x2)	fixed	20 days	not available
New Horizons Dairy	combined	mesophilic	plug flow (x2)	flexible	20 days	not available
Northern Plains Dairy	combined	mesophilic	plug flow	flexible	20 days	not available
STARTUP						
Crawford Farm	two phase	mesophilic*	ASBR	flexible	15 days	not available
Double S Dairy	combined	mesophilic	plug flow loop	fixed	20 days, SRT 25-30 days	not available
Futura Dairy	combined	mesophilic	plug flow loop	fixed	20 days, SRT 25-30	not available
Northeast IA CC Farm	combined	mesophilic	plug flow	fixed	13-14 days (shorter if MPW included)	not available
Stencil Farm	combined	mesophilic	plug flow	flexible	20 days	22-23 days
Tinedale Farms	two phase	mesophilic/ thermophilic	TPAD	undisclosed	15 days	20 days
Top Deck Holsteins	combined	mesophilic	plug flow	fixed	14 days (shorter because of preheating)	not available
Wholesome Dairy	combined	mesophilic	plug flow (x2)	fixed	20 days	25 days
OPERATIONAL	•				•	•
Apex Pork	combined	mesophilic	complete mix (lagoon)	bank-buried floating cover	20 days	18 days (estimate)
Baldwin Dairy	combined	psychrophilic	covered lagoon	bank-buried floating cover	6-7 months	not available
Bell Farms	combined	mesophilic	complete mix	flexible	20 days	35 days (estimate)
Emerald Dairy	combined	psychrophilic	covered lagoon	bank-buried floating cover	not available	not available
Fairgrove Farms	combined	mesophilic	plug flow	fixed	18 days on average	20-21 days
Gordondale Farms	combined	mesophilic	plug flow loop	fixed	HRT 20 days, SRT 25-30 days	20 days
Haubenschild Farms	combined	mesophilic	plug flow	flexible	20 days	21 days
Maple Leaf Farms	combined	mesophilic	complete mix	fixed	not available	5 days

* The target operating temperature for the Crawford Farm digester (86°F) is below the range defined as "mesophilic" in Lusk, 1998, but falls within the mesophilic range as defined by the German Biogas Association and that defined by IEA Bioenergy. The designer defines the digester as mesophilic.

Digester Information Subset (continued)

Farm Name	Solids Separation	Separator Type	Design Temp.	RAS	Digester Designer
CONSTRUCTION			•		
Herrema Dairy	planned	not available	100°F	yes	GHD, Inc.
New Horizons Dairy	planned	post digestion	100°F	no	RCM Digesters, Inc.
Northern Plains Dairy	yes	Fayn or Vincent screw press, post digestion	100°F	no	RCM Digesters, Inc.
STARTUP	•		•	•	
Crawford Farm	settling tank (sized to batch) after digester	not applicable	86°F	yes	Shih Wu Sung and Fox Engineering
Double S Dairy	yes	screw press, post digestion	100°F	yes	GHD, Inc.
Futura Dairy	yes	Vincent screw press separator, post digestion	100°F	yes	GHD, Inc.
Northeast IA CC Farm	yes	Vincent screw press 6" dia before digester	98°F	potential	Dan Meyer
Stencil Farm	yes	Fayn brand screw press, post digestion	100°F	no	RCM Digesters, Inc.
Tinedale Farms	planned	not an agricultural type separator, post digestion	95-100° and 130°F	no	Ag Environmental Solutions, LLC, and STS Consultants, Ltd.
Top Deck Holsteins	planned	post-digestion	98°F	potential	Dan Meyer and AGRIN, LLC
Wholesome Dairy	yes	auger type squeeze separator, post digestion	100°F	yes	GHD, Inc.
OPERATIONAL					
Apex Pork	no	not applicable	not available	no	RCM Digesters, Inc.
Baldwin Dairy	no	not applicable	ambient	no	Tiry Engineering
Bell Farms	no	considering using before digestion to reduce liquid	not available	no	RCM Digesters, Inc.
Emerald Dairy	no	not applicable	ambient	no	Tiry Engineering
Fairgrove Farms	yes	Vincent screw press, post digestion	not available	no	AGRIN, LLC, and Perennial Energy
Gordondale Farms	yes	screw press post digestion	100°F	yes	GHD, Inc.
Haubenschild Farms	no	not applicable	100°F	no	RCM Digesters, Inc.
Maple Leaf Farms	yes	internally fed rotary drum screen prior to digestion	not available	yes	Applied Technologies, Inc.

Digester Outputs Subset

Farm Name	Biogas in CFD	Methane Content	Prime Mover ^a	Electricity Output ^b
CONSTRUCTION		Contract		
Herrema Dairy	not available	not available	350kW Hess engine generator (x2)	4.56 million kWh/year, (predicted) or 550kW avg. output
New Horizons Dairy	140,000-170,000 predicted	60% (predicted)	150kW Caterpillar 3406 engine generator set (x2) (135kW for biogas) induction generator	1,766,000 kWh/yr (predicted – net of on- farm use)
Northern Plains Dairy	140,000 –160,000 predicted	60% (predicted)	160kW Caterpillar 3406T engine generator set (x2) (140kW for biogas)	2.3 million kWh/yr (predicted) or 280kW avg. output
STARTUP				
Crawford Farm	was 40,000-45,000 in '99, now in startup	not available (was 74% in '99)	undisclosed boiler	not applicable
Double S Dairy	not available	54-60%	200kW Hess engine generator set	1.2M - 1.6M kWh/yr @1000 cows (predicted)
Futura Dairy	not available	not available	140kW Hess engine generator set (synchronous)	not available
Northeast IA CC Farm	4,600	not available	undisclosed	not available
Stencil Farm	72,000	60%	140kW Caterpillar engine generator set	not available
Tinedale Farms	expect 288,000, now 158,000	was 65%, expect as high as 75%	375kW Waukesha engine generator set (x2)	not available
Top Deck Holsteins	52,000	63%	100kW Waukesha, 30kW Capstone microturbine	832,000 kWh/yr (predicted)
Wholesome Dairy	not available	52-56%	508kW Deutz engine generator set (synchronous)	4.1 million kWh/yr (predicted) or 500 kW avg. output
OPERATIONAL			1	
Apex Pork	36,000 mid summer '98	not available	Burnham boiler	not applicable
Baldwin Dairy	not available	60% summer, 40% winter	not applicable	not applicable
Bell Farms	32,000	65%	80kW Caterpillar 3306 engine generator set (70kW for biogas)	390,000 kWh/year
Emerald Dairy	not available	60% summer, 40% winter	not applicable	not applicable
Fairgrove Farms	57,000 (down recently to 43,000)	62% (down recently to 60%)	85kW Caterpillar engine generator set (70kW for biogas)	480,000 kWh/year
Gordondale Farms	not available	62-64%	150kW Caterpillar 3406 engine generator set (135kW for biogas)	1.12 mil kWh/yr (predicted) or 135kW avg. output
Haubenschild Farms	72,000	62%	150kW Caterpillar 3406 engine generator set (135kW for biogas)	~3000 kWh/day (owner adds <1gal/day of propane to engine)
Maple Leaf Farms	65,000	70%	200kW Hess engine generator set	1.66 million kWh/year (predicted) or ~200kw avg. output

a. Some engine generator sets (as noted) have been specially rated for biogas. Equipment ratings are listed as they were reported in the interviews.

b. When annual output was not supplied by those surveyed, it was estimated based on production rate and 95% uptime.

Cost Information Subset

Farm Name	Digester Cost	Energy Equipment Cost	Total Cost	Utility Contract
CONSTRUCTION		•	·	
Herrema Dairy	not available	not available	not available	Not yet, will probably sell all
New Horizons Dairy	not available	not available	\$1,000,000 (estimate)	Not yet
Northern Plains Dairy	not available	not available	\$1,500,000 (estimate)	Not yet
STARTUP			•	
Crawford Farm	\$165,000	\$45,500	\$290,000	Not applicable
Double S Dairy	\$500,000 (predicted total)	utility owns – cost undisclosed	\$500,000 (digester alone)	Not yet. Will have gas meters on each system, (engine and flare); Alliant Energy will purchase gas.
Futura Dairy	\$104,000	\$163,000	\$307,000 (includes \$40k in unexpected additional costs)	No. Utility does not provide power to the farm.
Northeast IA CC Farm	\$155,000	\$40,000	\$225,000 (includes 30k in unexpected costs)	Not applicable
Stencil Farm	not available	not available	\$400,000 (estimate)	Yes. Have interconnection contract with Wisconsin Public Service, sell at tariffed rate, use for farm first, do net metering.
Tinedale Farms	not available	not available	not available	Contract with WE Energy, all electricity sold to the utility.
Top Deck Holsteins	\$140,000	\$200,000	\$400,000 (includes \$60,000 in unexpected costs)	Yes. Alliant pays farm on a scaled rate structure, no net metering, no time of day rate now.
Wholesome Dairy	not available	not available	\$1.3 million	Yes. Have a sell all agreement with Wisconsin Public Service. Rate undisclosed. Rate includes adder for renewable energy credits.
OPERATIONAL		•	•	
Apex Pork	\$66,700	not available	\$152,300 (total cost for system including changes)	Not applicable
Baldwin Dairy	\$70,000	not applicable	\$70,000 (includes only cover and gas collection equipment)	Not applicable
Bell Farms	not available	not available	\$576,000 (1/2 covered by Iowa and Fed funding)	Yes. Contract with rural electric cooperative
Emerald Dairy	\$125,000	not applicable	\$125,000 (includes only cover and gas collection equipment)	Not applicable
Fairgrove Farms	\$150,000 (1981 dollars, \$284,000 in 2000 dollars)	\$50,000 (1981 dollars, \$96,000 in 2000 dollars)	\$200,000 (in 1981 dollars, \$380,000 in 2000 dollars)	Yes. Sell to utility at \$.03/kW (they pay \$.10/kW)
Gordondale Farms	between \$280,000 and \$300,000	\$230,000	\$520,000 total	Yes. Utility purchases gas based on kWh produced.
Haubenschild Farms	\$125,100	\$157,500	\$355,000 (includes \$40,000 in- kind services from AgSTAR, extra wiring and plumbing, and some other unexpected costs)	Yes. Contract with East Central Energy Cooperative, power purchase 7.25 cents/kWh, same rate for elec. used on farm. Changed to 7.3 in 2001.
Maple Leaf Farms	\$350,000 (in 1988 dollars, \$509,000 in 2000 dollars)	\$270,000 (purchased in 2002)	\$779,000	Yes. Have 2 year contract with WE Energies, sell all to utility, \$0.05/kWh premium (net).

Digester History Subset

Farm Name	Construction Period	Startup Period	Date Operational
CONSTRUCTION			
Herrema Dairy	March 2002, start populating July 2002	August 2002 (predicted)	Not applicable
New Horizons Dairy	October 2001 – August 2002	not applicable	Not applicable
Northern Plains Dairy	May 2002 – September 2002	not available	Not applicable
STARTUP			
Crawford Farm	Summer 1998 to Fall 1998	December 1998 to May 1999	stabilized May 1999, now off line awaiting part
Double S Dairy	built dairy and digester at same time, Oct '01-Feb '02	May 2002, started engine running on biogas, started manure feed in March 2002	Not applicable
Futura Dairy	new dairy, April 2001 – September 2001	not available	Not applicable
Northeast IA CC Farm	August '00 - Oct. '00 digester, boiler added March '01	April 2001 first time, ran 3-4 months, second April 2002	Not applicable
Stencil Farm	June 01-Jan 02, farmer was general contractor	Began January 2002	Not applicable
Tinedale Farms	2 periods, some idle time	June – September 2001, switched to TPAD, October – December 2001, then meso- meso again	predicted going to TPAD in July 2002
Top Deck Holsteins	October 2000- March 2002, part of dairy expansion	March 2002	summer 2002 (expected)
Wholesome Dairy	Spring 2001 for 9 months	Began end of April 2002	Not applicable
OPERATIONAL			1
Apex Pork	took about 3 months, did most themselves, heater is 3" black steel pipe	1st, summer 1998, second December 28, 1998	first, June 1998, second January 1999
Baldwin Dairy	1998	not applicable	1998
Bell Farms	1998	June 1999 - August 1999, new farm took a while to populate with pigs	September 1999
Emerald Dairy	1999	not applicable	1999
Fairgrove Farms	October 1980 (estimate)	original 1 month, same after each clean-out	January 1981
Gordondale Farms	Oct. 2000-Nov 2001, owner did it himself	Started adding manure November 2001 – April 2002	April 2002
Haubenschild Farms	March 1999 to July 1999	July 1999 started warming manure - September 1999	September 1999
Maple Leaf Farms	Built in 1988, about 3 months	1st time 6 months., after clean- out for 2nd try up in 1 month.	1988

APPENDIX A: REFERENCES

Al Seadi, Teodorita, *Good Practice in Quality Management of AD Residues from Biogas Production*, Task 24, Energy from Biological Conversion of Organic Waste, IEA Bioenergy, University of Southern Denmark, Esbjerg, Denmark, no date.

Burke, Dennis A., Dairy Waste Anaerobic Digestion Handbook: Options for Recovering Beneficial Products from Dairy Manure, Environmental Energy Company, June 2001

Ciborowski, Peter, Anaerobic Digestion of Livestock Manure for Pollution Control and Energy Production: A Feasibility Assessment, Minnesota Pollution Control Agency, March 2001.

da Costa Gomez, Claudius, "State-of-Art and Future Development in German Biogas," Secretary General, German Biogas Association, Freising, Germany, no date.

Lusk, Phil, *Methane Recovery from Animal Manures: The Current Opportunities Casebook,* National Renewable Energy Laboratory, 1998. Available from the NREL Web site http://www.nrel.gov/publications/.

Midwest Energy Research Center, *Turning Manure Into Gold: Converting Agricultural Waste to Energy*, prepared for the Ohio Biomass Energy Program, Columbus, OH, 2000. This publication can be downloaded from the following URL: <u>www.opaemerc.org/biomass.pdf</u>, or ordered in print form from the following site <u>http://www.theoec.org</u>.

Nelson, Carl, and John Lamb, *Final Report: Haubenschild Farms Anaerobic Digester*, December 2000, The Minnesota Project.

Nelson, Carl, and John Lamb, *Final Report: Haubenschild Farms Anaerobic Digester – Updated*, August 2002, The Minnesota Project.

Parsons S A, Wall F, Doyle J, Oldring K and Churchley J, "Assessing the Potential for Struvite Recovery at Sewage Treatment Works," School of Water Sciences, Cranfield University, Cranfield, Bedfordshire, U.K., Severn Trent Water Ltd, Avon House, St Martins Road, Coventry, U.K., no date.

Rodzilsky, Jack L., *A Case Study of Michigan Farm-Based Anaerobic Digestion: Suggestions for Successful Farm-Based Bioenergy Systems*, Michigan State University, presented at BioEnergy '98: Expanding BioEnergy Partnerships, in Madison, Wisconsin, USA, October 4-8, 1998.

Roos, K.F., and M.A. Moser (ed.s), *AgSTAR Handbook A Manual for Developing Biogas Systems at Commercial Farms in the United States*, United States Environmental Protection Agency, Document No. EPA-430-B-97-015, July, 1997.

Warburton, Diane, ed., *Anaerobic Digestion of Farm and Food Residues: Good Practice Guidelines*, The Environmental Council, London, England, no date.

Weiland, Peter, "Process, Technique and Typical Application of Biogas Technology in Germany," presented at Biogas International 2002, Berlin, Germany, January 17-19, 2002.

APPENDIX B: SAMPLE OF WEB-BASED RESOURCES

ADNet European and Canadian resource site <u>http://www.ad-nett.org</u>.

Canadian ManureNet Web site http://res2.agr.ca/initiatives/manurenet/manurenet_en.html

German Biogas Association home page <u>http://www.biogas.org/english/frame1.html</u>

U.S. Environmental Protection Agency's AgSTAR site http://www.epa.gov/agstar/

APPENDIX C: STATE FUNDING SOURCES OR OTHER INCENTIVES FOR AGRICULTURAL BIOGAS PROJECTS

RESIDENTS OF ALL GREAT LAKES STATES ARE ELIGIBLE FOR:

AgSTAR		Great Lakes Regional Bioma	ss Energy Program
Contact person	Funding specifics	Contact person	Funding specifics
(800) 95-AgSTAR http://www.epa.gov/outreach/a gstar/index.htm	Directed to show dairy and pork producers "how to manage manure profitably while protecting the environment."	Fred Kuzel, Director 35 East Wacker Drive, Suite 1850 Chicago, IL 60601 Phone: (312) 407-0177 Fax: (312) 407-0038 fkuzel@cglg.org http://www.cglg.org/project s/biomass/index.html	Targeted projects include the area of liquid biofuels and biomass power.
Funding amount	Application	Funding amount	Application
Contact AgSTAR for more information.	Contact AgSTAR for more information.	In 2001, the maximum award was \$40,000, with a minimum 1:1 match in funds.	Solicitations are due in the spring.
Rural Business Opportunity Gran Cooperative Program	ts - USDA Rural Business	U.S. Department of Energy's	Regional Biomass Energy Program
Contact person	Funding specifics	Contact person	Funding specifics
http://www.rurdev.usda.gov/rbs /busp/bpdir.htm	USDA seeks to assist entities in rural areas to obtain loans for the purpose of improving the economic and environmental climate in rural communities, including initiatives for pollution abatement and control.	Doug Kaempf (202) 586-5264 http://www.ott.doe.gov/rbe p	Cost sharing for a wide range of biomass projects, including agricultural biogas systems.
Funding amount	Application	Funding amount	Application
Loans ranging from \$35,000 to \$10 million for a total of \$50 million.	Contact the USDA Rural Business Cooperative Program for more information.	Contact the U.S. Department of Energy for more information.	Contact the U.S. Department of Energy for more information.
US Department of Agriculture - F	Rural Development	USDA Environmental Quality	Incentives Program
Contact person	Funding specifics	Contact person	Funding specifics
James T. Cogan Federal Building, Room 507 200 North High Street Columbus, OH 53215 (614) 255-2420; http://www.rurdev.usda.gov/or http://www.rurdev.usda.gov/oh/ index.html For a contact person in your area, go to http://offices.usda.gov/scripts/n dlSAPI.dll/oip_public/USA_ma p and click on your state, then county.	Many different loans are available. Ask which loans you might qualify for.	Anthony Esser (202) 720-1840 anthony.esser@usda.gov http://www.nrcs.usda.gov/p rograms/eqip/	The Environmental Quality Incentives Program (EQIP) provides technical and financial assistance to eligible farmers and ranchers to address soil, water, and related natural resource concerns on their lands in an environmentally beneficial manner. Contracts of up to 10 years are made with eligible producers. Cost-share payments may be made to implement one or more eligible conservation practices, such as animal waste management facilities, terraces, filter strips, tree planting, and permanent wildlife habitat. Incentive payments can be made to implement one or more land management practices, such as nutrient management, pest management, and grazing land management. Sixty percent of the funding available for the program will be targeted at practices relating to
Funding amount	Application	Funding amount	livestock production. Application
Contact James Cogan for more information.	Contact James Cogan for more information.	Contact Anthony Esser for more information.	Contact Anthony Esser for more information.

RESIDENTS OF MANY OF THE GREAT LAKES STATES (SEE FUNDING SPECIFICS) ARE ELIGIBLE FOR:

Panawable Dovelopment Fund		The Ohio Energy Efficiency Revolvin	a Loop Fund
Renewable Development Fund - Xo	Contact person Funding specifics		Funding specifics
Debra Paulson, Case Specialists, Regulatory Administration (612) 904-5366	Preference is given to proposals that include: promoting economic growth in Minnesota, providing additional value by leveraging requested RDF funds with other sources, and others listed in the Request for Proposal. Follow up research and/or questions may be required. Priority is given to: 1) Minnesota farms in Xcel Energy's service territory, 2) located in Minnesota, 3) located within Xcel Energy's service territory in ND, SD, WI or MI.	Contact person Judy Jones (614) 466-8139 jsjones@odod.state.oh.us	Individuals or businesses within the territories of the following utilities are eligible to apply for a loan: First Energy, American Electric Power, Dayton Power and Light, Cinergy (Cincinnati Gas and Electric) and Monongahela Power (Allegheny Power)
Funding amount	Application	Funding amount	Application
The seven grants awarded to biomass projects in 2001 ranged from \$60,000 to \$1,250,142.	"Target Schedule" - Applicants responded to an annual "Request for Proposal" sent out in July by Xcel. Xcel forwarded their final selections to MN Public Utilities Commission in November for final approval. Individuals may also apply if funding is for experimentation or research (select category B or C on the application).	Low interest loan - Approximately \$15 million awarded per year.	Contact Judy Jones for more information.

RESIDENTS OF IOWA ARE ELIGIBLE FOR:

Alternate Energy Revolving Loan Program - Iowa Energy Center		IOWA - Environmental Protection Agency - Office of Wastewater Management "The Clean Water State Revolving Fund Program"		
Contact person	Funding specifics	Contact person	Funding specifics	
Keith Kutz Iowa Energy Center 2521 Elwood Drive, Suite 124 Ames, IA 50010-8263 (515) 294-8819 http://www.energy.iastate.edu/AE RLP/loans.html	The program provides low- interest loans to individuals and organizations who wish to build alternative energy production facilities in Iowa.	Jeffrey R. Vonk, Director Department of Natural Resources 502 E. Ninth Street Des Moines, IA 50319-0034 Phone: (515) 281-5385 Fax: (515) 281-6794 jeff.vonk@dnr.state.ia.us http://www.epa.gov/owm/finan.htm	Previously the Construction Grants Program, this new, more flexible program, with control at the state level, has a wide variety of options, including funding of agriculture best management practices, and manure management and disposal.	
Funding amount	Application	Funding amount	Application	
Low-interest loans for 50% of the total loan, up to a maximum of \$250,000 will be awarded. Zero percent interest loan for half of financing costs associated with project.	Application deadlines: October 31 and March 31 of each year.	Low interest loans, or other options such as: refinancing, purchasing, or guaranteeing local debt, and purchasing bond insurance.	Contact Jeffrey Vonk for more information.	

lowa Dept. of Natural Resources		Iowa Dept. of Natural Resources	
Contact person	Funding specifics	Contact person	Funding specifics
David Downing (515) 281-4876 david.downing@dnr.state.ia.us	Methane Gas Conversion Property Tax Exemption Eligible technologies include alternative fuels.	David Downing (515) 281-4876 david.downing@dnr.state.ia.us	Methane Energy Replacement Generation Tax Exemption. This statute exempts electricity generated by methane gas conversion property from the replacement generation tax, which is six hundredths of a cent per kilowatt-hour.
Funding amount	Application	Funding amount	Application
Loan amount - 100% of the project.	Applications shall be filed with the assessing authority not later than February 1 of each year for which the exemption is requested on forms provided by the Department of Revenue and Finance.	Six hundredths of a cent per kWh	Contact David Downing for more information.
Iowa Energy Center		Solid Waste Alternatives Programs (SIA(AD)
Contact person	Funding specifics	Contact person	Funding specifics
Keith Kutz Iowa Energy Center 2521 Elwood, Suite 124 Ames, IA 50010-8263 515-294-8819 http://www.energy.iastate.edu/ Funding amount varies	Contact Keith Kutz for more information. Application Contact Keith Kutz for more information.	Valerie Drew Iowa DNR - Waste Management Assistance Division (515) 281-8672 valerie.drew@dnr.state.ia.us http://www.state.ia.us/dnr/organiza /wmad/wmabureau/solidwaste/swa p/index.htm Funding amount First \$20,000 is in the form of a forgivable loan, the next \$150,000 is a zero-percent interest loan, anything more than \$170,000 is a 3 percent interest loan.	The Solid Waste Alternatives Program (SWAP) funds the statewide development and expansion of waste reduction and recycling projects. Application Pre-proposals are accepted year round and reviewed quarterly.
Value-Added Agricultural Products a Assistance Program (VAAPFAP) - In Contact person Joe Jones Iowa Department of Economic Development - Bureau of Business Finance (515) 242-4801 http://www.smart.state.ia.us/finan cial.htm#vaapfap Funding amount Combination of forgivable and traditional loans, with a maximum of \$525,000.			

RESIDENTS OF ILLINOIS ARE ELIGIBLE FOR:

Funding amountApplicationFunding amountApplicationLow interest loans, or other options such as; refinancing,Contact Renee Cipriano for more information.Organic Waste Biomass (electrical production) - 50Request and fill in the department's current				
Management The Clean Water State Revolving Fund Program Renewable Energy Resources Program Renee Cipriano, Director Environmental Protection Agency 50:06 19276 Funding specifics Funding specifics Provison Grants Program, this new, corror at he state level, has wide variety of options, including funding of agricula- wide variety of options, including funding of agricula- sing funding of agricul- sing funding funding of agricula- sing funding funding of agricul- sing funding funding of agricul- sing funding funding of agricul- sing funding funding funding of agricul- sing funding fun	ILLINOIS - Environmental Protectio	n Agency - Office of Wastewater	Illinois Department of Commerce and Community Affairs -	
Rence Cipriano. Director Environmental Protection Agences Springfield. IL 6274-9276 Promete and Community Affairs. Bureau of Energy and Energy and Provide 29038 Promete and Community Affairs. Bureau of Energy and Recycling. Alternative Energy including funding of agriculture atternative energy including funding of agriculture atternative energy technology. Provide services atternative energy technologies. Funding for new organic waste biomass system must be fill on Schopession. max 2171 S57-1825 100 <td>Management "The Clean Water Sta</td> <td>ate Revolving Fund Program"</td> <td colspan="2">Renewable Energy Resources Program</td>	Management "The Clean Water Sta	ate Revolving Fund Program"	Renewable Energy Resources Program	
Environmental Protection Agency P-0. Box 19276 Carats Program, this new, more flexible program, with devices and Community Affairs, Bureau of Denrgy and Recycling; Altemative Energy and Recycling; Altemative Energy and Bayes and manure management practices and manure management				
Funding amount Application Funding amount Application Low interest loans, or other options such as; refinancing, purchasing, or guaranteeing local debt, and purchasing bond insurance. Contact Renee Cipriano for more information. Organic Waste Biomass (electrical production) - 50 percent with a maximum grant of \$550,000: Organic Waste Biomass (heat production) - 50 percent with a maximum of \$350,000. Request and fill in the department's current approved forms. Applications will be accepted on an ongoing basis with grants awarded July 1 through June 30 of each state fiscal year. Renewable Energy Resources Program - IL Dept of Commerce and Community Affairs - Bureau of Energy and Recycling This grant program funds capital projects of any renewable energy technology. 30 of each state fiscal year. Phone: (217) 785-3869 Fax (217) 785-2618 dloos@commerce.state.il.us http://www.ies.ncsu.edu/dsire/libr aryfincludes/incentive2.cfm?lncen tive_Code=IL02F&state=IL&curre rtpageID=1; Application Application Funding amount \$60,000 to \$1,000,000 grants will be awarded, with appropriations Application Contact David Loos for more information.	Contact person Renee Cipriano, Director Environmental Protection Agency P.O. Box 19276 Springfield, IL 62794-9276 Phone: (217) 782-3397 Fax: (217) 782-9039 renee.cipriano@epa.state.il.us http://www.epa.gov/owm/finan.ht	Funding specifics Previously the Construction Grants Program, this new, more flexible program, with control at the state level, has a wide variety of options, including funding of agriculture best management practices, and manure management and	Contact person Rex Buhrmester Illinois Department of Commerce and Community Affairs; Bureau of Energy and Recycling; Alternative Energy Development Section RERP 620 East Adams Street Springfield, IL 62701 (217) 557-1925 (TDD 800/785-6055) http://www.commerce.state.il.u s/resource_efficiency/energy/r	Funding specifics Provides rebate and grant funding for projects that increase the use of alternative energy technologies. Funding for new organic waste biomass systems that have successfully completed at least one year of field testing. The system must be designed to produce an/or use biogas as a source of fuel to produce electricity or heat. System and size design will be evaluated by the Department on a case by case basis. The farmer is required to allow the Department access to the project site and the ability to obtain, publish, disseminate or distribute any and all information obtained from the project (except information that has been negotiated as being confidential or proprietary) for at least one year from the
Renewable Energy Resources Program - IL Dept of Commerce and Community Affairs - Bureau of Energy and Recycling Contact person Funding specifics David Loos This grant program funds IL Dept. of Commerce and Capital projects of any community Affairs; Bureau of This grant program funds capital projects of any renewable energy technology. Stringfield, IL 62704-1892 Phone: (217) 785-3969 Fax (217) 785-2618 dloos @commerce.state.il.us http://www.ies.ncsu.edu/dsire/libr ary/includes/incentive2.cfm?lncen tive_Code=IL02F&state=IL&curre Application Funding amount Application \$60,000 to \$1,000,000 grants will Contact David Loos for more be awarded, with appropriations Contact David Loos for more	Low interest loans, or other options such as; refinancing, purchasing, or guaranteeing local debt, and purchasing bond	Contact Renee Cipriano for	Organic Waste Biomass (electrical production) - 50 percent with a maximum grant of \$550,000: Organic Waste Biomass (heat production) - 50 percent with a maximum of	may be used only for the purchase of equipment and installation expenses - see application for more specifics. Application Request and fill in the department's current approved forms. Applications will be accepted on an ongoing basis with grants
Community Affairs - Bureau of Energy and RecyclingContact personFunding specificsDavid LoosThis grant program fundsIL Dept. of Commerce andcapital projects of anyCommunity Affairs; Bureau ofrenewable energy technology.Energy and Recyclingrenewable energy technology.325 West Adams, Room 300Springfield, IL 62704-1892Phone: (217) 785-3969renewable energy technology.Fax (217) 785-2618dloos@commerce.state.il.ushttp://www.ies.ncsu.edu/dsire/librrenewablerive_Code=IL02F&state=IL&currerenewablerive_Code=IL02F&state=IL&curreApplication\$60,000 to \$1,000,000 grants willContact David Loos for morebe awarded, with appropriationsContact David Loos for more			\$350,000.	
David LoosThis grant program funds capital projects of any renewable energy technology.IL Dept. of Commerce and Community Affairs; Bureau of Energy and Recycling 325 West Adams, Room 300 Springfield, IL 62704-1892 Phone: (217) 785-3969 Fax (217) 785-2618 dloos@commerce.state.il.us http://www.ies.ncsu.edu/dsire/libr ary/includes/incentive2.cfm?lncen tive_Code=IL02F&state=IL&curre ntageID=1;This grant program funds capital projects of any renewable energy technology.Funding amountApplication\$60,000 to \$1,000,000 grants will be awarded, with appropriationsContact David Loos for more information.	Community Affairs - Bureau of Ener	gy and Recycling		
\$60,000 to \$1,000,000 grants will Contact David Loos for more information.	David Loos IL Dept. of Commerce and Community Affairs; Bureau of Energy and Recycling 325 West Adams, Room 300 Springfield, IL 62704-1892 Phone: (217) 785-3969 Fax (217) 785-3969 Fax (217) 785-2618 dloos@commerce.state.il.us http://www.ies.ncsu.edu/dsire/libr ary/includes/incentive2.cfm?lncen tive_Code=IL02F&state=IL&curre ntpageID=1;	This grant program funds capital projects of any renewable energy technology.		
	\$60,000 to \$1,000,000 grants will be awarded, with appropriations	Contact David Loos for more		

RESIDENTS OF INDIANA ARE ELIGIBLE FOR:

Alternative Power and Energy Grant Program - Indiana		INDIANA - Environmental Protection Agency - Office of	
Department of Commerce Energy Policy Division		Wastewater Management "The Clean Water State Revolving Fund	
Contract mension	Funding energifies	Program"	Funding encolling
Contact person	Funding specifics	Contact person	Funding specifics
Philip Powlick	This program is designed to	Lori Kaplan, Commissioner	Previously the Construction
Indiana Department of	enable businesses and	Department of Environmental	Grants Program, this new,
Commerce; Energy Policy	institutions to install and	Management	more flexible program, with
Division	study alternative and	P.O. Box 6015	control at the state level,
One North Capitol, #700	renewable energy system	Indianapolis, IN 46206-6015	has a wide variety of
Indianapolis, IN 46204-2248	applications in areas such	Phone: (317) 232-8603	options, including funding of
Phone: (317) 232-8970	as power generation,	Fax: (317) 233-6647	agriculture best
Fax (317) 232-8995	heating, and waste-to-	Ikaplan@dem.state.in.us	management practices, and
http://www.state.in.us/doc/energy/	energy.	http://www.epa.gov/owm/finan.htm	manure management and
transportation.html			disposal.
Funding amount	Application	Funding amount	Application
Grants range in size from \$5,000	Rolling applications.	Low interest loans, or other	Contact Lori Kaplan for
to \$30,000 while grantees are		options such as; refinancing,	more information.
required to provide at least 20%		purchasing, or guaranteeing local	
of the equipment costs.		debt, and purchasing bond	
		insurance.	

RESIDENTS OF MICHIGAN ARE ELIGIBLE FOR:

Michigan biomass Energy Program (MBEP)		MICHIGAN - Environmental Protection Agency - Office of Wastewater Management "The Clean Water State Revolving Fund Program"	
Contact person	Funding specifics	Contact person	Funding specifics
Kelly Launder Energy Office Michigan Dept. of Consumer & Industry Services 6545 Mercantile Way, Suite #9 Lansing, MI 48911 Phone: (517) 241-6223, Fax: (517) 241-6229 E-mail: klaund@michigan.gov	The MBEP provides funding for state bioenergy/biofuel projects on an annual basis.	Russell J. Harding, Director Department of Environmental Quality P.O. Box 30457 - Town Center Lansing, MI 48809-7957 Phone: (517) 373-7917 Fax: (517) 241-7401 hardingr@state.mi.us http://www.epa.gov/owm/finan. htm	Previously the Construction Grants Program, this new, more flexible program, with control at the state level, has a wide variety of options, including funding of agriculture best management practices, and manure management and disposal.
Funding amount	Application	Funding amount	Application
Contact Kelly Launder for more information.	Contact Kelly Launder for more information.	Low interest loans, or other options such as; refinancing, purchasing, or guaranteeing local debt, and purchasing bond insurance.	Contact Russell Harding for more information.
Mishing Dublis Organize Organize			
Michigan Public Service Commiss Efficiency Fund	ion Low-income and Energy		
Contact person	Funding specifics		
Michel Heiser Director of the Competitive Energy Division 517-241-6160	Requests for proposal posted regularly - next posting expected March/April 2003.		
Funding amount	Application		
			72

Up to \$60,000,000 will be made available annually from this fund for six years. In July, 2002, \$12.2 million was awarded to projects, which "develop or improve energy efficient technologies, including those advancing the use of alternative fuels; increase the development of emerging technologies; increase the availability, distribution and market share of various energy technologies; and demonstrate	Contact Michel Heiser for details	
technologies; and demonstrate the application of these technologies."		

RESIDENTS OF MINNESOTA ARE ELIGIBLE FOR:

MINNESOTA - Environmental Protection Agency - Office of Wastewater Management "The Clean Water State Revolving Fund Program"		Wind Energy (and Manure Methane) Energy Generation Grants July 1999 to June 2005 - Minnesota Department of Commerce	
Contact person	Funding specifics	Contact person	Funding specifics
Terry Kuhlman, Executive Director Public Facilities Authority 500 Metro Square, 121 7th Place East Saint Paul, MN 55101-2146 Phone: (651) 296-4704 Fax: (651) 296-5287 terry.kuhlman@state.mn.us http://www.epa.gov/owm/finan.ht m	Previously the Construction Grants Program, this new, more flexible program, with control at the state level, has a wide variety of options, including funding of agriculture best management practices, and manure management and disposal.	Rory Artig Minnesota Department of Commerce; Energy Division 85 E. 7th Place, Suite 500 St. Paul, MN 55101-2198 Phone: (651) 297-2326 Fax (651) 297-7891 rory.artig@state.mn.us http://www.ies.ncsu.edu/dsire/librar y/includes/incentive2.cfm?Incentiv e_Code=MN06F&state=MN&Curre ntPageID=1	The program offers a direct per kilowatt hour payments for electricity generated from new wind energy projects. Certain hydroelectric facilities and anaerobic manure methane digesters also qualify for payments.
Funding amount	Application	Funding amount	Application
Low interest loans, or other options such as; refinancing, purchasing, or guaranteeing local debt, and purchasing bond insurance.	Contact Terry Kuhlman for more information.	Minnesota will offer a 1.5 cent per kilowatt hour payment for electricity generated from new wind energy projects less than 2 MW in capacity. Qualifying projects will receive payments for ten years.	Rolling applications.

RESIDENTS OF OHIO ARE ELIGIBLE FOR:

OHIO - Environmental Protection Agency - Division of Environmental and Financial Assistance "Water Pollution Control Loan Fund"		Ohio Air Quality Development Authority	
Contact person	Funding specifics	Contact person	Funding specifics
Gregory H. Smith, Division Chief Ohio EPA, Division of Environmental and Financial Assistance P.O. Box 1049 122 South Front Street Columbus, OH 43216-1049 Phone: (614) 644-2798 Fax: (614) 644-3687 greg.smith@@epa.state.oh.us http://www.epa.state.oh.us/defa/d efamain.html	Assistance to a wide variety of actions, which benefit groundwater or surface water, including storm water runoff control, agricultural best management practices, manure management and disposal, and pollution prevention. Financial assistance can be integrated with other funders. Offering coordination of permits and approvals and applications.	Mark Shanahan or Mike Suver (800) 225-5051 mark.shanahan@aqda.state.oh.us http://www.ohioairquality.org/	Financing, tax incentives, and/or grants to cover closing costs of financing pollution control projects.
Funding amount	Application	Funding amount	Application
Low interest direct loans, interest rate buy-down from private lenders, credit enhancements. No maximum loan amount. Eligible costs for planning, design, and construction may be funded.	Annual funding cycle; applications accepted at any time. Please contact Greg Smith for details.	Contact Mark Shanahan for more information.	Contact Mark Shanahan for more information.
Ohio Diamaga Energy Dragram			
Ohio Biomass Energy Program Contact person	Funding specifics		
Anne Goodge, Program Director Ohio Biomass Energy Program; Public Utilities Commission of Ohio 180 East Broad Street Columbus, Ohio 43215-3793 Phone: (614) 644-7857 Anne.Goodge@puc.state.oh.us http://www.puc.state.oh.us/ohiouti l/biomass/biomass.html	Grant funding available on occasional basis. Contact Anne Goodge or see the Web site under "Biomass Grants and Assistance".		
Funding amount	Application		
Contact Anne Goodge or see the Web site under "Biomass Grants and Assistance".	Contact Anne Goodge or see the Web site under "Biomass Grants and Assistance".		

RESIDENTS OF WISCONSIN ARE ELIGIBLE FOR:

Public Benefits Fund - Wisconsin Energy Bureau		Renewable Energy Assistance Program (REAP) - Wisconsin Department of Administration	
Contact person	Funding specifics	Contact person	Funding specifics
Alex DePillis	Financial assistance to low	Alex De Pillis	Program provides grant
Wisconsin Energy Bureau;	income programs and	Wisconsin Energy Bureau;	funds for renewable energy
Division of Energy & Public	energy efficiency and	Division of Energy & Public	systems incorporated into
Benefits	renewable energy services.	Benefits	construction projects. All
PO Box 7868		PO Box 7868	renewable energy
Madison, WI 53707-7868		Madison, WI 53707-7868	technologies are eligible for
Phone: (608) 266-1067		Phone: (608) 266-1067	these grants, although the
Fax (608) 267-6931		Fax (608) 267-6931	focus of the projects funded
alex.depillis@doa.state.wi.us		alex.depillis@doa.state.wi.us	are wood/biogas and
http://www.doa.state.wi.us/depb/b		http://www.doa.state.wi.us/depb/bo	hydropower energy projects.

ое		е	
Funding amount	Application	Funding amount	Application
Annual finding is roughly \$84 million, with at least \$3.8 million going toward renewables projects.	Funding to be continued through 2005.	Construction grants fund 10-20% of a project up to \$75,000 and are performance based, whereby half of the grant is available on equipment purchase and the other half is available upon project completion.	No application deadline.
Waste Reduction and Recycling - Wisconsin DNR Bureau of Community Financial Assistance		WISCONSIN - Environmental Protection Agency - Office of Wastewater Management "The Clean Water State Revolving Fund Program"	
Contact person	Funding specifics	Contact person	Funding specifics
Sheila Henneger Wisconsin Department of Natural Resources, Bureau of Community Financial Assistance PO Box 7921 Madison, WI 53707-7921 (608) 266-7555 hennes@dnr.state.wi.us http://www.dnr.state.wi.us http://www.dnr.state.wi.us/org/cae r/cfa/ef/recycle/index.html	Provide grants for innovative waste reduction and recycling projects on a pilot or demonstration scale.	Kathryn A. Curtner, Director DNR, Bureau of Community Financial Assistance P.O. Box 7921 - CF/8 Madison, WI 53707-7921 Phone: (608) 266-0860 Fax: (608) 267-0496 curtnk@dnr.state.wi.us http://www.epa.gov/owm/finan.htm	Previously the Construction Grants Program, this new, more flexible program, with control at the state level, has a wide variety of options, including funding of agriculture best management practices, and manure management and disposal.
Funding amount	Application	Funding amount	Application
\$300,000 in funds available annually for 2001-2002 projects. The maximum grant amount is \$150,000 with 5-10 grants funded per year. Approximately \$500,000 will be available for 2002-2003.	Application deadline is August 1st of each year.	Low interest loans, or other options such as; refinancing, purchasing, or guaranteeing local debt, and purchasing bond insurance.	Contact Kathryn Curtner for more information.

APPENDIX D: DIGESTER SYSTEM DESIGNERS AND CONSULTANTS AND EQUIPMENT SUPPLIERS

Note: This information may help producers begin looking for odor control, waste management and energy conversion vendors and system designers. The presence of any specific company information in this source does not constitute an endorsement of the company or product effectiveness on the part of either McNeil Technologies, Inc. or any office of the State of Colorado or other government entity.

Great Lakes Regional Biomass Energy Program STATE BIOMASS COORDINATORS

GREAT LAKES STATES

Fred Kuzel Director, Great Lakes Regional Biomass Energy Program Council of Great Lakes Governors 35 East Wacker Drive, Suite 1850 Chicago, IL 60601 Phone: (312) 407-0177 Fax: (312) 407-0038 E-mail: fkuzel@cglg.org Web site: http://www.cglg.org/projects/biomass

FEDERAL

Kurt Roos AgSTAR Program Director Mail Stop 6206-J 401 M Street, SW Washington, DC 50460 Phone: 202/564-9041 Fax: 202/564-9569 E-mail: roos.kurt@epa.gov Web site: www.epa.gov/methane/agstar

ILLINOIS

Norm Marek Bureau of Energy and Recycling Illinois Department of Commerce and Community Affairs 620 East Adams Springfield, IL 62704 Phone: (217) 785-5082, Fax: (217) 785-2618 E-mail: nmarek@commerce.state.il.us

INDIANA

Philip Powlick Division of Energy Policy Indiana Department of Commerce One North Capitol, Suite 700 Indianapolis, IN 46204 Phone: (317) 232-8970, Fax: (317) 232-8995 E-mail: ppowlick@commerce.state.in.us

IOWA

Angela Chen, Executive Officer Energy Bureau Iowa Department of Natural Resources Wallace State Office Building Des Moines, IA 50319-0034 Phone: 515-281-4736, Fax: 515-281-6794 E-mail: Angela.Chen@dnr.state.ia.us

MICHIGAN

Kelly Launder Energy Office Michigan Dept. of Consumer & Industry Services 6545 Mercantile Way, Suite #9 Lansing, MI 48911 Phone: (517) 241-6223, Fax: (517) 241-6229 E-mail: klaund@michigan.gov

MINNESOTA

Lois Mack Minnesota Department of Commerce 85 7th Place East - Suite 500 St. Paul, MN 55101-2198 Phone: 651-296-8900, Fax: 651-296-5819 E-mail: Imack@dpsv.state.mn.us

OHIO

Bibhakar Shakya Public Utilities Commission of Ohio 180 East Broad Street, 6th Floor Columbus, OH 43215 Phone: (614) 466-2094, Fax: (614) 752-8352 E-Mail: bibhakar.shakya@puc.state.oh.us

WISCONSIN

Alexander F. DePillis Wisconsin Department of Administration Division of Energy & Public Benefits 101 East Wilson Street, 6th Floor P.O. Box 7868 Madison, WI 53707-7868 Phone: (608) 266-1067, Fax: (608) 267-6931 E-mail: alex.depillis@doa.state.wi.us

ANAEROBIC SYSTEMS

AgriWaste Technology, Inc.

Mr. Mac Safley, Jr. 700-108 Blue Ridge Road Raleigh, NC 27606 Phone: 919/829-0014 Fax: 919/829-1507 E-mail: agriwaste@aol.com

Agway Farm Research Center

Mr. Stanley Weeks 6978 New York, Route 80 Tully, NY 13159 Phone: 315/683-5700

A.O. Smith Harvestore Products, Inc.

345 Harvestore Drive DeKalb, IL 60115 Phone: 815/756-1561

Applied Technologies, Inc.

Mr. John F. Kouba, P.E. Senior Project Manager 16815 West Wisconsin Avenue Brookfield, WI 53005 Phone: 414/784-7690 Fax: 414/784-6847 E-mail: jfkouba@ati-ae.co

BioRecycling Technologies, Inc.

Jim Hamamoto 6101 Cherry Avenue Fontana, CA 92336 Phone: 909/899-2982 Fax: 909/899-9519

Charles R. Browning & Associates

Suite 102 3008 Anderson Drive Raleigh, NC 27609 Phone: 919/782-3432 Fax: 919/781-7796

Commercial Engineering Corp.

Skip Newton 2890 Dundee Road Northbrook, IL 60062-2052 Phone: 847/205-1112 x21 Fax: 847/205-1119

Duke Engineering & Services

Harold L. Backman, PE PO Box 1004 Charlotte, NC 28210-1004 Phone: 704/382-8570 Fax: 704/383-6970 E-mail: hbackma@dukeengineering.com

Environmental Treatment Systems, Inc. P.O. Box 94005

Atlanta, GA 30377 Phone: 770/384-0602

ENTEK Biosystems, LC

Bob Urell PO Box 372 Smithfield, VA 23431-0372 Phone: 757/365-4155 Fax: 757/657-6500 E-mail: entekbio@aol.com

Enviroenergy Systems, Inc.

Paul Serbu 7860 Woodridge Dreive Gainesvill, VA 22075 Phone: 703/754-2042 Fax: 703/456-0414

Environmental Treatment Systems

Charles Ross, PE Suite 100 1500 Wilson Way Smyrna, GA 30082 Phone: 702/384-0602

Environomics, Inc.

Mr. Richard Mattocks 36 West 35th Street Suite 5E New York, NY 10001 Phone: 212/564-7188 e-mail: utter@compuserve.com Web site: http://www.waste2profits.co m/

Feldmann and Associates

Terry Feldmann 11191 Carolyn Court East Peoria IL 61611 Phone: 309/822-9828 E-mail: tlfeldmann@aol.com

Fox Engineering Associates, Inc.

Dale Watson 1531 Airport Road Ames IA 50010 Phone: 515/233-0000 Fax: 515/233-0103 E-mail: dwatson@foxeng.com Web site: www.foxeng.com

GHD Inc.

Steve Dvorak P.O. Box 69 Chilton WI 53014 Phone: 920/849-9797 Fax: 920/849-9160 E-mail: ddghd@tds.net

Hadley and Bennett, Inc.

Spencer Bennett P.O. Box 517 Henniker NH 03242 Phone: 603/428-3851 Fax: 603/428-3851 E-mail: bennettfarm@conknet.com

L&J Dairy Services

Lee Peterson 319-883-8911

Lock Four

Stacy Gettier P.O. Box 474 Waverly VA 23890 Phone: 804/834-8317 Fax: NA E-mail: swg@erols.com

Linde/Lotepro Corporation

Gordon W. Kumke Mt. Pleasant Corporate Center 115 Stevens Avenue Valhalla, NY 10595 Phone: 914/749-5204 Fax: 914/747-3422

Mason Dixon Farms, Inc.

1800 Mason Dixon Road Gettysburg, PA 17325 Phone: 717/334-4056 E-mail: mdf@cvn.net

Microgy Cogeneration Systems, Inc.

Benjamin Brant 1767A Denver West Blvd. Suite 15 Golden, CO 80401 Phone: 303/384-9402 Fax: 303/384-9403 Web site: www.microgy.com E-mail: bbrant@microgy.com

Northern Power Corporation

Tyler Marks (in Madison, WI) 608-223-1035 x220 BLOWERS Aerzen USA Corporation 645 Sands Court Coatsville, PA 19320 Phone: 610/524-9870 E-mail: aerzenus@worldnet.att.net Web site: www.aerzener.com

EG&G Rotron

Industrial Division 75 North Street Saugerties, NY 12477 Phone: 914/246-3401 Web site: http://www.rotrontmd.com

Gast Manufacturing

P.O. Box 97 BOILERS/WATER HEATERS Applied Thermal Systems, Inc. P.O. Box 101493 Nashville, TN 37210 Phone: 615/366-0221 Fax: 615-366-0290

Bryan Steam Corporation P.O. Box 27 Peru, IN 46970 Phone: 317/473-6651 Web site: http://www.bryanboilers.com

Carolina Technical Representatives, Inc. P.O. Box 1115 Matthews, NC 28105 Phone: 704/847-4494

Oswald Green, Inc.

Dr. William J. Oswald, PE 1081 St. Francis Drive Concord, CA 94518 Phone: 510/689-3727 Fax: 510/682-2093

Resource Conservation Management, Inc.

Mr. Mark Moser P.O. Box 4715 Berkeley, CA 94704 Phone: 510/658-4466 Fax: 510/658-2729 E-mail: rcmdigesters@att.net Web site: www.rcmdigesters.com

Benton Harbor, MI 49023-0097 Phone: 616/926-6171 Fax: 616-927-0808 Web site: http://www.gastmfg.com

Jet-Pro Company, Inc.

Mr. Garland Rice President 11032 U.S. Hwy. 59 Atchinson, KS 66002 Phone: 913/367-3478

Roots Div. Dresser Industries, Inc. 900 W. Mount Street

Cleaver Brooks P.O. Box 421 Milwaukee, WI 53201 Phone: 800/535-3275 Web site: http://www.cleaverbrooks.com

EnerCorp 9369 Olive Blvd., Suite 201 St. Louis, MO 63132 Phone: 314/569-2884

Entech Environmental Services, Inc. 180 Hickory Flat Road Canton, GA 30114 Phone: 800/218-8859 Fax: 770-720-1972

Sharp Energy, Inc.

Roy Sharp 20174 Road 140 Tulare, CA 93274 Phone: 559/688-2051 Fax: 559/688-1111 E-mail: rsharp6368@aol.co

Connersville, IN 47331 Phone: 317/827-9200 Fax: 765-827-9266

Semblex

1635 W. Walnut Springfield, MO 65802 Phone: 417/866-1035

Tectonic Construction Company Robert Lowdermilk PO Box 385 Pinecliff, CO 80471 E-mail: boblowder@aol.com

Industrial Boiler Co., Inc.

221 Law Street P.O. Dawer 2258 Thomasville, GA 31799 Phone: 912/226-3024

Kewanee Mfg. Co., Inc.

101 Franklin Street Kewanee, IL 61443 Phone: 309/853-3541 Fax: 309-852-3953

North American Manufacturing Co. 4455 E. 71st Street

Cleveland, OH 44105-5600 Phone: 216/271-6000 Fax: 216-641-7852

Precision Temp

1100 Harrison Avenue Cincinnati, OH 45214 Phone: 513/651-4446 Fax: 513-641-0733 Web site: http://www.precisiontemp.com

ABSORPTION CHILLERS American Yazaki Corporation

13740 Omega Road Farmers Branch, TX 75244 Phone: 214/385-8725 Fax: 972-385-1324 Web site: http://www.yazakienergy.com COGENERATION

Barnco International

5410 Kennon Lane Bossier City, LA 71112 Phone: 318/741-1073 Fax: 318-741-1175 Web site: http://www.in-gen.com

Caterpillar Engine Co.

Mr. Michael Reinhart Senior Application Consultant 3701 State Road 26 East Lafayette, IN 47905 Phone: 317/448-5946 Fax: 317/448-5985 E-mail: michaeljreinhart/oh/caterpiller@caterpil ler

Curtis Engine and Equipment, Inc.

Mr. Richard Ay, Sr. Senior Vice President/General Manager 3918 Vero Road, Suite L Baltimore, MD 21227-1516 Phone: 800/573-9200 Fax: 410/536-2098 E-mail: sales@curtisengine Web site: http://www.curtisengine.com

Jenbacher Energiesysteme, Ltd.

Mr. Karl W. Hartleb, President 1502 Providence Highway Suite #2 Norwood, MA 02062 Phone: 617/255-5886 Fax: 617/255-5887

Technotherm Corporation

5508 West 66th Street South Tulsa, OK 74131 Phone: 918/446-1533 Fax: 918-446-6051

CECA, Inc. Absorption Technology 4150 S. 100th East Avenue,

4150 S. 100th East Avenue, Suite 300 Tulsa, OK 74146 Phone: 313/737-4591

Kohler Co., Generator Div.

444 Highland Drive Sheboygan, WI 53044 Phone: 800/544-2444 Web site: http://www.kohlergenerators.co m

Martin Machinery Inc.

Mr. Harlan Martin 123 Lakeview Road Latham, MO 65050 Phone: 816/458-7000 Fax: 816/458-7100 E-mail: marmachinerymo@characterlin k.net

Midwesco Energy Systems

7720 Lehigh Avenue Niles, IL 60648 Phone: 708-966-2150 Fax: 847-966-6549 Web site: midwescoservices.com

Natural Power, Inc.

Ms. Cynthia Rowland Environmental R & D Manager 3000 Greshams Lake Road Raleigh, NC 27615 Phone: 919/876-6722 Fax: 919/876-1877 Web site: http://www.natpowerinc.com

Virginia Technical

Associates, Inc. 7202 Impala Drive Richmond, VA 23228 Phone: 804/266-9654

Robur Corporation

2300 Lynch Road Evansville, IN 47711-2908 Phone: 812/424-1800 Fax: 812-422-5117

Perennial Energy, Inc.

Ted Landers Route 1, Box 645 West Plains, MO 65775 Phone: 417/256-2002 Fax: 417/256-2801

Gregory Poole Power Systems

Mr. JosePhone: Tripp Electric Power Generator Sales Manager 701 Blue Ridge Road Raleigh, NC 27606 Phone: 919/890-4310 Fax: 919/890-4334

Safe Environmental

Inventions, Inc. Mark Thomas Suite 610 1155 North State Street Bellingham, WA 98225 Phone: 360/647-2800 Fax: 360/647-5178

The Stranded Gas

Association, Inc. Mr. Dennis Cousino President 205 S. Broadway Coweta, OK 74429 Phone: 918/486-3085

Tecogen

P.O. Box 8995 Waltham, MA 02254-8995 Phone: 617/622-1400 Fax: 781-622-1025 Web site: http://www.thermal.com CONSULTING/TECHNICAL ASSISTANCE

AgPro, Inc. Mr. Joe Gribble President 32854 South Dryland Road Molalla, OR 97038 Phone: 503/829-4844

Agri-Bio Systems, Inc.

Mr. R.L. Vetter, President P.O. Box 5144 Elgin, IL 60121 Phone: 847/888-7854 Fax: 847/888-1484 E-mail: rvagribio@aol.com

AgriWaste Technology, Inc.

Mr. Mac Safley 3504 Sloan Court Raleigh, NC 27606 Phone: 919/851-8528 Fax: 919-829-1507 E-mail: agriwaste@aol.com

Agricultural Engineering Associates

Mr. John A. George President/Chief Engineer 102 E. Second Uniontown, KS 66779 Phone: 316/756-4845 Fax: 316/756-4847 Web site: agengineering.com E-mail: georgeaea@ckt.net

Brubaker Agronomic Consulting Service, Inc.

Mr. Michael Brubaker President/CEO/Owner 4340 Oregon Pike Ephrata, PA 17522 Phone: 717/859-3276 Fax: 717/859-3416 Web site: http://www.brubakerag.com

Waukesha Engine Division

1000 West St. Paul Avenue Waukesha, WI 53188 Phone: 414/547-3311 Fax: 414-549-2989

C & S Engineers, Inc.

Mr. Tom Dussing Environmental Division Manager 1099 Airport Blvd. North Syracuse, NY 13212 Phone: 315/455-2000 ext 249 Fax: 315/455-9667 Web site: http://www.cscos.com

Commercial Engineering Corporation - Anergen Division

Ashok Bendre 430 Lake Cook Road, Suite B Deerfield IL 60015 Phone: 847/236-0900 E-mail: arbend@aol.co Web site: www.anergencorp.co

Dubara Company

Stephen Hoyt 1177 Route 9 Castleton NY 12033 Phone: 518/732-7618 Fax: 518/732-7618 E-mail: steveh@albany.net

E3 Ventures

Gary Suskauer 1140 Kildaire Farm Road, Suite 304 Cary NC 27511 Phone: 919/469-3737 Fax: 919/469-3656 E-mail: gsuskauer@e3ventures.com Web site: www.e3ventures.com

Ecofuels Corp.

Jeffrey Lightheart 1710 Douglas Drive North Golden Valley, MN 55422 Web site: http://www.engine.com

Entech Environmental Systems, Inc.

180 Hickory Flat Road Canton, GA 30114 Phone: 800/218-8859 Fax: 770-720-1972

Enviroenergy Systems, Inc.

Mr. Paul Serbu Vice President, Systems Development 7860 Woodridge Drive Gainsville, VA 22065 Phone: 703/754-2042 Fax: 703/476-0414

Environmental Treatment Systems, Inc.

P.O. Box 94005 Atlanta, GA 30377 Phone: 770/384-0602 Fax: 770-384-0603

Environomics, Inc.

Mr. Richard Mattocks 36 West 35th Street Suite 5E New York, NY 10001 Phone: 212/564-7188 Fax: 718/884-6726 E-mail: utter@compuserve.com Web site: http://www.waste2profits.com/

GHD Inc.

Steve Dvorak P.O. Box 69 Chilton WI 53014 Phone: 920/849-9797 Fax: 920/849-9160 E-mail: ddghd@tds.net

IGT

J. Robert Paterek, Ph.D 1700 S. Mount Prospect Roa Des Plaines IL 60016 Phone: 847/768-0720 Fax: 847/768-0546 E-mail: paterek@gastechnology.org Web site: http://www.gastechnology.org

IGT

Laurence M. Feder 1700 S. Mount Prospect Road Des Plaines IL 60016 Phone: 847/768-0521 Fax: 847/768-0516 E-mail: lanny_feder@gastechnology.org Web site: http://www.gastechnology.org

National Methane

William J. Lingo, Sr. 905 Glendean Ave., Suite 8 Riverside OH 45431 Phone: 937/256-750 Fax: 937/256-750 E-mail: bilingo@dma.org

Nelson and Associates

D.O. "Swede" Nelson 76 Almendral Ave. Atherton CA 94027 Phone: 650/364-7273 Fax: 650/367-0365 E-mail: swedenelson@msn.com

ENGINES

CEC Consultants John Puskar 6907 Brookpark Rd. Cleveland OH 44129 Phone: 216/749-2992 Fax: 216/398-8403 E-mail: cec@apk.net Web site: www.cec-consultants.com

FLARES/THERMAL OXIDIZERS

Flaregas Corporation 100 Airport Executive Park Spring Valley, NY 10977 Phone: 914/352-8700 Fax: 914-352-4464

Perennial Energy, Inc.

Mr. Ted Landers Route 1, Box 645 West Plains, MO 65775 Phone: 417/256-2002 Fax: 417-256-2801

Resource Conservation Management, Inc.

Mr. Mark Moser P.O. Box 4715 Berkeley, CA 94704 Phone: 510/658-4466 Fax: 510/658-2729 E-mail: rcmdigesters@att.net Web site: www.rcmdigesters.com

Richard Chambers

Richard Chambers 1102 Don Cubero Ave Santa Fe NM 87501 E-mail: Rhcha@aol.com 1

Richmond Energy Associates

Jeff Forward P.O. Box 615 Richmond VA 05477 Phone: 802/434-3770 Fax: 802/434-2344 E-mail: forward@together.net

Taylor & Thomas

Environmental, Inc. Dennis Crabtree, Pres. 2669 Cristal Circle Dunedin, FL 34698 Phone: 727-781-5846 Fax: 727-781-5759

VerdiTech

Ken Abercrombie 12749 East Heather Dr Clovis CA 93611 Phone: 559/297-7370 Fax: 559/297-7370 E-mail: verditch@aol.com

Reflective Energies

Edan Prabhu 22922 Tiagua Mission Viejo CA 92692 Phone: 949/380-4899 Fax: 949/380-8407 E-mail: edanprabhu@msn.co

Groth Equipment Corporation

P.O. Box 15293 Houston, TX 77220-5293 Phone: 713/675-6151 Fax: 713-675-7639 E-mail: sales@grothcorp.com Web site: http://www.grothcorp.com

STM Corporation

(mfg. Stirling engines) 275 Metty Drive Ann Arbor, MI 48103 Phone: 734/995-1755 E-mail: LenSTM@aol.com

John Zink Co.

P.O. Box 21220 Tulsa, OK 74121-1220 Phone: 918/234-1800 Fax: 918-234-2700 Web site: http://www.kochind.com

Landfill Technologies, Inc.

Mr. George Nealon P.O. Box 519 West Sand Lake, NY 12196 Phone: 518/674-8604

LFG Specialties, Inc.

725 South Friendship Drive New Concord, OH 43762 Phone: 614/826-7686 Fax: 614/826-4948 Web site: http://www.mail@lfgspecialties.com

McNeil Technologies, Inc.

Mr. Scott Haase 350 Indiana Street, Ste. 800 Golden, CO 80401 Phone: 303/273-0071 Fax: 303/273-0074

NAO, Inc.

1284 East Sadgley Avenue Philadelphia, PA 19134 Phone: 800/523-3495 Fax: 215-743-3018

Perennial Energy, Inc.

Route 1, Box 645 West Plains, MO 65775 Phone: 417/256-2002 Fax: 417-256-2801

Tornado Flare Systems, Inc.

10543B W. Little York Houston, TX 77041 Phone: 409/732-5546 Fax: 409-732-2393 Web site: tornadoflare.com

Whitehorse Technologies, Inc.

3211 Shannon Street Santa Ana, CA 92704 Phone: 714/438-9270 Fax: 714-438-9275

FLOATING COVERS

AmbiaTech, Inc. Aeroblanket James W. Barnett, Jr., PhD 6505 Alasan Cove Austin, Texas 78730 Web site: http://www.nppc.org/PROD/OSI/cavan augh/summaries.html

Best Incorporated

Mr. David Barnes President 1108 Nowell Road Raleigh, NC 27607 Phone: 919/851-3009 Fax: 919/851-1224

Baumgartner Environics

BioCap technology 2510 West Lincoln, Suite 4 Olivia, MN 56277 Phone: (320) 523-1644 E-mail: biocap@bei-ec.com Web site: http://www.bei-ec.com/

Burke Environmental Products

2250 S. Tenth Street San Jose, CA 95112 Phone: 408/297-3500 Fax: 408-820-0938

Cooley Engineered Membranes, Inc. P.O. Box 939 Pawtucket PL 02862

Pawtucket, RI 02862 Phone: 800/444-4023 Fax: 401-725-4190

Engineered Textile Products,

Inc. Mr. Carter Damp P.O. Box 7474 Mobile, AL 36670 Phone: 334/476-8001 Fax: 334/476-0956 E-mail: cdamp2@aol.com Web site: www.etpinfo.com

Environetics, Inc.

1200 Commerce Street Lockport, IL 60441 Phone: 815/838-8331 Fax: 815-838-8336 E-mail: envnet@aol.com

Environmental Fabrics, Inc.

Mr. Dennis Shanklin President 2014 Rockland Road Columbia, SC 29210 Phone: 803/551-5700 Fax: 803/551-5701

GeoPacific Lining

Mr. Douglas Nickson National Sales Manager 1300 Dexter Avenue North, Suite 205 Seattle, WA 98109 Phone: 206/284-2378 Fax: 206/283-7068 E-mail: geopacific@cresmont.co

GSE Lining Technology, Inc.

(formerly Gundle Lining) 19103 Gundle Road Houston, TX 77073 Phone: 713/443-8564 Fax: 281-875-6010

Industrial & Environmental Concepts, Inc.

6009 Chapel Drive Suite 101 Minneapolis, MN 55439 Phone: 612/829-0731 Fax: 612-829-9770 Web site: http://www.ieccovers.com

LBI Technologies, Inc.

Mr. Jordan Colburn Factory Representative 31 Corte Ortega #24 Greenbrae, CA 94904 Phone: 415/925-0226 Fax: 415/461-0306

Lemna USA, Inc.

1408 Northland Drive, Suite 310 St. Paul, MN 55120-1013 Phone: 612/688-0836 Fax: 612/688-8813

Poly-Flex, Inc.

2000 W. Marshall Drive Grand Prairie, TX 75051 Phone: 888/765-9359, ext.7269 Fax: 972/337-8269

Unit Liner Company

Mr. Alan Buck President 7801 N. Kickapoo Shawnee, OK 74801 Phone: 800/633-4603 Fax: 405/275-4625 E-mail: liner@oklahoma.net Web site: http://www.unitliner.com

GAS HANDLING

Impco Department ASE 16916 Gridley Place Cerritos, CA 90701

Perennial Energy, Inc.

Route 1, Box 645 West Plains, MO 65775 Phone: 417/256-2002 Fax: 417-256-2801

GAS METERS

American Meter Co.

13500 Philmont Avenue Philadelphia, PA 19116 Phone: 215/673-2100 Fax: 215-830-1890 Web site: http://www.americanmeter.com

HEATERS/HEAT EXCHANGERS Modine Manufacturing Co.

1500 DeKoven Avenue Racine, WI 53403-2552 Phone: 414/636-1200 Fax: 414-636-1424

United Foam Plastics Corp.

172 East Main Street Georgetown, MA 01833 Phone: 617/352-2200

Reef Industries

Lynn Ciolli Sales P.O. Box 750250 Houston, TX 77275-0250 Phone: 713/507-4200 Fax: 713/507-4295 E-mail: ri@reefindustries.com Web site:http://www.reefindustries.c om

Protectseal Co.

225 Foster Avenue Bensenville, IL 60106 Phone: 708/595-0800 Fax: 630-595-8059 E-mail: info@protectoseal.com Web site: http://www.protectoseal.com

Fluid Components International

1755 La Costa Meadows Drive San Marcos, CA 92069-5187 Phone: 619/744-6950 Fax: 760-736-6250 E-mail: sales_marketing@fluidcompon ents.com

Mueller Co.

P.O. Box 828 Springfield, MO 65801-0828 Phone: 417/831-3000 Fax: 417-831-3528 E-mail: sales@muel.com Web site: http://www.paulmueller.com

Seaman Corporation

Industrial Fabric Division 1000 Ventura Blvd. Wooster, OH 44691 Phone: 800/927-8578 Fax: 330-263-6950 Web site: http://www.seamancorp.com

Sharp Energy, Inc.

Roy Sharp 24684 Road 148 Tulare CA 93274 Phone: 559/688-2051 Fax: 559/688-1111 E-mail: rsharp6368@aol.co

Whessoe Varec

Mr. Richard Santucci Biogas Business Unit Manager 10800 Valley View Street Cypress, CA 90630 Phone: 714/761-1300 Fax: 714/952-2701 Web site: http://www.whessoevarec.com

Web site: http://www.fluidcomponents.co m

Kurz Instruments, Inc.

2411 Garden Road Monterey, CA 93940 Phone: 800/424-7356

W. A. Kraft Corporation

45 Sixth Road Woburn, MA 01888 Phone: 617/938-9100 Fax: 781-933-7812

INSTRUMENTATION

Bacharach, Inc. 625 Alpha Drive Pittsburgh, PA 15238 Phone: 800/736-4666 Fax: 412-963-2091

Dresser Measurement, Dresser Industries

P.O. Box 42176 Houston, TX 77242-2176 Phone: 713/972-5000 Fax: 713-972-5003 Web site: http://www.halliburton.com

Dwyer Instruments, Inc.

P.O. Box 373 Michigan City, IN 46360 Phone: 219/879-8000 Fax: 219-872-9057 E-mail: info@dwyer-inst.com Web site: http://www.dwyerinst.com

ENMET Corporation

P.O. Box 979 Ann Arbor, MI 48106 Phone: 313/761-1270 Fax: 734-761-3220 E-mail: info@enment.com Web site: http://www.enmet.com

Fischer & Porter Co.

125 E. Country Line Road Warminster, PA 18974 Phone: 215/674-6000 Fax: 215-674-7181 Web site: http://www.fp.com

Matheson Gas Products, Inc.

30 Seaview Drive P.O. Box 1587 Secaucus, NJ 07096-1587 201-867-4100 Fax: 201-933-1928 Web site: http://www.mathesongas.com

U.S. Industrial Products Co.,

Inc. 13926 Equitable Road Cerritos, CA 90703 Phone: 562/802-9688

OTHER

AmeriScan Technologies Corp. Mr. Robert F. Urell President 8545 Kapp Drive Peosta, IA 52068 Phone: 319/582-9856 Equipment/Systems Vendor

Applied Technologies, Inc.

Mr. John F. Kouba, P.E. Senior Project Manager 16815 West Wisconsin Avenue Brookfield, WI 53005 Phone: 414/784-7690 Fax: 414/784-6847 E-mail: jfkouba@ati-ae.co

Bearden, Beaty & Associates, Inc.

Mr. Robert Reid Engineering Manager 707 Whilcock Avenue Building H-11 Marietta, GA 30064 Phone: 770/952-3778 Fax: 770/952-4778 Engineering and technical support to the power industry.

Biogas Industries, Inc.

Mr. Larry Foster President P.O. Box 278 Moody, TX 76557 Phone: 817/853-3904 Fax: 817/853-3823 "Methane promoter"

Biogas Works--Resource Development Associates

240 Ninth Street, NE Washington DC 20002-6110 Philip Lusk Phone: 202.546.6283 Fax: 202.546.3518 E-Mail: plusk@pipeline.com Web site www.biogasworks.com

Commonwealth ResourceManagement Corp.

Mr. Anton Finelli 199 Corey Street Boston, MA 02132

Convergent Biomass

Technologies Mr. Mark Heffernan President 1725 N. Woods Street Suite NW Round Lake Beach, IL 60073 *2 phase digester licensee*

Crane Engineering Sales Inc.

PO Box 38 707 Ford Street Kimberly WI 54136-0038 Michael Ruge Phone: 920-733-4425 Fax: 920-733-0050 E-Mail: mikerug@craneeng.com Website http://www.craneeng.com *Process equipment design and equipment supply, including piping, metering, filters, mixers, valves, and design of piping*

Creative Land Management International

Mr. Rob Lintz 6450 Sand Lake Road Dayton, OH 45413 Phone: 937/427-5560 Fax: 937/454-2919 International building materials and resource recovery projects.

CropKing Inc.

5050 Greenwich Road Seville, OH 44273 Phone: 330/769-2002 Fax: 330/769-2616 Web site: http://www.cropking.com *Hydroponics/Greenhouses*

D.J.F. Electrical Systems

Mr. Douglas Fink, Öwner PO Box 544 Harrisbvurg, NC 28075 Phone: 704-597-5018 E-mail: dugit2@aol.com *Electrical contractor*

Evergreen Bioservices

Mr. David Sergnier RR 7, Box 488 Ada, OK 74820 Phone: 405/332-3110 Fax: 405-222-0898 E-mail: surgnier@cwix.com *Bioremediation company*

Farm Research & Development Corp.

Mr. Andrew T. Barrett Sales Executive 13915 I Avenue Fayette, IA 52142

George Brothers

Mr. James George President P.O. Box 232 Okauchee, WI 53069 Phone: 414/569-1758 Fax: 414/569-1828 *Reclamation of energy, feed content and by-products from organic waste streams*

Gothic Arch Greenhouses

Mr. W.H. Sierke, Jr. President/CEO P.O. Box 1564 Mobile, AL 36633-1564 Phone: 334/432-7529 Fax: 334-432-7972 Web site: http://www.zebra.net/~gothic *Greenhouse design for alternative energy uses*

Grow Moore Products

Mr. Del Gurley Production Manager 6 Shadowood Drive Conroe, TX 77304 Phone: 409/441-1676 *Environmental consulting/Organics production and Manufacturing*

IES, Inc.

Mr. Richard Ransom President 1222 W. Shaw Avenue Fresno, CA 93711 Phone: 209/226-6611 Fax: 209/225-6762 *Anaerobic digestion/cogeneration.*

loNova

Mr. David Tepperman Vice President, Sales Jack O. Pavne COO, Vice President, Engineering, R&D 171 N. Van Ness Avenue Fresno, CA 93701 Phone: 209/233-7252 (Sales) Phone: 209/642-6467 (Engineering) Fax: 209/233-9126 Own, operate and maintain biomechanical systems for fair share of savings. Remote monitor and control. client furnishes only space.

J.E. Gasho & Associates

Mr. James Gasho, President 460 W. Gay Street West Chester, PA 19380 Phone: 610/692-5650 Fax: 610/692-5857 Factory representatives for air moving equipment.

Marquette University, Air Quality Center

Civil & Env. Engineering, PO Box 1881 Milwaukee WI 53201-1881 **Daniel Zitomer** Phone: 414-288-5733 Fax: 414-288-7521 E-Mail: daniel.zitomer@marquette.edu Web site http:www.eng.mu.edu/departm ents/ceen/environmental.html Anaerobic treatablity studies, enhanced gas production, improved settleability, and Wisconsin certified laboratory testing

Michigan State University

Keith Tinsey Dept. of Agricultural Engineering Directory of the MI Agricultural Electric Council 103C Farrall Hall East Lansing, MI 48824 Phone: 517/353-0643 E-mail: tinsey@msu.edu

Omega-Alpha Recycling Systems

Mr. Robert Hamburg Director Route 1, Box 51 Orma, WY 25268 Phone: 304/655-8662 E-mail: anomalous@wvadventures.net *Research and development of integrated organic production recycling systems.*

Robert E. Lee & Associates

2825 S. Webster St. Green Bay WI 54306 Richard Swiontak Phone: 920-336-6338 Fax: 920-336-9141 E-Mail: r.swiontek@releeinc.com Web site www.releeinc.com *A full-service consulting firm specializing in civil and environmental engineering, planning, surveying and comprehensive laboratory testing.*

Rutan Research

P.O. Box 3766 Minneapolis MN 55403-0766 Al Rutan Phone: 612-870-7461 Fax: E-Mail: arutan@commonlink.net Web site www.commonlink.com/~methane/ *Thirty years international and domestic design and development of methane gas-producing equipment.*

SWS Incorporated

Mr. Richard Gray 1148 Soria Avenue Orlando, Fl 32807 Phone: 407/382-0250 Fax: 407/382-0250 System for generating methane gas from manure handling systems. Scientific Well Stimulation (SWS)

Universal Entech

Mr. Daniel A. Musgrove Vice President and Project Manager 12235 N. Cave Creek Road #6360 Phoenix, AZ 85022 Phone: 602/971-4869 Fax: 602/971-4803 Integrated waste management.

UW Madison

115 Agricultural Engineering Bldg 460 Henry Hall Madison WI 53706 Jim Converse Phone: 608-262-1106 Fax: E-Mail: jcconver@facstaff.wisc.edu

TANKS

A.O. Smith Engineered Storage Products Company Rick Jones, Sales 345 Harvestore Drive DeKalb, IL 60115 Phone: 815-756-1551 Fax: 815-756-1659 Web site: http://www.aosmith.com/ OR www.slurrystore.com E-mail: rljones@esp.aosmith.com